Promoting Informed Decision-Making About Mammography

The "PRISM" Project

Personally Relevant Information about Screening Mammography

Second Intervention Year
Telephone Counseling Protocol for Women in Their 50s

Table of Contents

Introduction

Personalized Newsletter

General Newsletter Questions

Personalized Risk

Benefits and Limitations of Mammography

Barriers

Intentions

Staging

Decision Making

Next Steps

Closing

Background Information


MAMMOGRAPHY TELEPHONE COUNSELING PROTOCOL

A COLLABORATION OF

DUKE CANCER PREVENTION, DETECTION & CONTROL RESEARCH PROGRAM

&

BLUE CROSS and BLUE SHIELD OF N.C.



INTRODUCTION Version for Women Aged 50-59



| Introduction of Counselor and Project: | |
|--|--|
| Introduce yourself and the project. | Hello, my name is Linda James and I'm calling from the PRISM Project of Duke University and Blue Cross and Blue Shield of North Carolina. We recently mailed you a newsletter about breast cancer and mammography. I was calling to talk with you about it. Do you have a few minutes to talk with me? |
| If she agrees to talk with you, say: | Great. Before we begin, I'd like to mention that calls may be monitored for quality assurance. The purpose of this call is to talk with you about the newsletter and answer any questions you may have. It should only take about 5-10 minutes. GO TO the "Personalized Newsletter" section. |

| If the participant has concerns: | |
|--|--|
| If she says, "Didn't we already do this last year?" | Yes. (As I said) Last year, we sent you a personalized booklet and then called you to |
| | talk about it. This year, we've sent you a newsletter as an update to the booklet. We |
| | are calling now to talk about the newsletter and answer any questions you may have. |
| | It should only take about 5-10 minutes. |
| If she says, "I don't remember receiving a booklet last | Last year we sent you a booklet called "Personally Relevant Information about |
| year." | Screening Mammography, Especially for <participant's name="">. The booklet had a</participant's> |
| | picture of a prism on the cover and had information about breast cancer and |
| | mammography in it. I'm sorry that you don't remember receiving it. It contained |
| | some personalized information about your chance of getting breast cancer and the |
| | benefits and limitations of mammography. |
| | This year, we've sent you a personalized newsletter as an update to the booklet. We |
| | are calling now to talk about the newsletter and answer any questions you have. It |
| | should only take about 5-10 minutes. |
| If she says, "I'm no longer a Blue Cross and Blue Shield | This project is for women who are current and past members of Blue Cross and Blue |
| member." | Shield. Like I said, we are calling to talk about the personalized newsletter we sent |
| | you. It should only take about 5-10 minutes. |

| If she says, "I don't want to answer any more questions," say | This is a free service endorsed by Blue Cross and Blue Shield of N.C. to give you some information about mammography. It's not a survey. It should only take about 5-10 minutes. I hope you will find the discussion useful because we've prepared some information especially for you. |
|--|---|
| If she says, "I'm getting regular mammograms," say | This project is for women who are getting mammograms as well as for those who aren't. I'd like to just take a few minutes to review your newsletter. That way, you'll be informed of all the issues. This will only take about 5 minutes. |
| If she says, "I've already made a decision about mammography," say | This project is for women who are getting mammograms as well as for those who aren't. I'd like to just take a few minutes to review your newsletter. That way, you will be sure to be informed of all the issues. This will only take about 5 minutes. |
| If she says, " I don't want to get a mammogram," say | I don't want to force you to get a mammogram. I'd just like to give you some facts that may impact your decision. This will only take about 5-10 minutes. |
| If she refuses to talk, say | Is there another time I could call that would be more convenient for you? We've prepared some information especially for you and it should only take about 5-10 minutes. |



| PLEASE NOTE: IF AT ANY TIME WOMAN SAYS SHE HAS SYMPTOMS: | YOU SHOULD CALL YOUR PHYSICIAN AS SOON AS POSSIBLE. THIS IS VERY IMPORTANT! |
|--|--|
| IF WOMAN REPORTS SHE HAS HAD A RECENT ABNORMAL RESULT: STOP! | |
| • Did she find out she has breast cancer? | • I am sorry to learn that you were diagnosed with breast cancer. I hope that it was found early. Please be sure to get all the information you need and follow your doctor's advice. GO TO CLOSING. |
| • Is she still waiting to hear the result? | • I know this is a very difficult time for you. The good news is that most abnormal results won't be cancer. Are there any questions I can answer about mammograms? Address concerns, if any, and GO TO CLOSING. If appropriate, tell her you will call back in a few weeks. |
| • Does she say she won't go through that again? | • It is hard having an abnormal result. But it really is very important to keep getting regular mammograms. While many women have one abnormal mammogram, few |
| REMEMBER: ENCOURAGE THEM TO CALL THE CIS AT 1-800-4-CANCER FOR MORE INFORMATION | have more than one. Continue with session. |



PERSONALIZED NEWSLETTER

| Introduction to the Personalized Newsletter | |
|--|---|
| Counseling Guidelines | Suggested Counselor Responses |
| Determine how much of the newsletter the woman has read. | ➤ How much of the newsletter have you read? |
| IF READ ALL OR MOST of the newsletter, verify if the woman knows the newsletter is personalized for her (see below). IF READ SOME OF IT, NONE OF IT, REFUSED OR DON'T KNOW, | • Since some of what I would like to discuss with you is in the newsletter, I'd like to give you the chance to read it before we continue. If I may, I will call back in 2-3 days when you have had a chance to (read/read the rest of) the newsletter. |
| Verify if woman knows the newsletter is personalized for her. | When you read the newsletter, did you know that it was prepared especially for you? (<i>Record</i>) |
| IF YES, | Good! The newsletter was prepared especially for you using a special computer program. GO TO the section "General Newsletter Questions." |
| IF NO, REFUSED, DON'T KNOW, | The newsletter was prepared especially for you using a special computer program. Some of the information* was for all women your age. But other articles, such as Taking Steps for Good Health , were written just for you based on what you told our interviewer. |
| | * Examples: More Information Just For YOU and Extra! Extra! |

GENERAL NEWSLETTER QUESTIONS

| General Newsletter Questions | |
|--|--|
| Counseling Guidelines | Suggested Counselor Responses |
| Verify comprehension of articles in the newsletter. Explain | As you read the newsletter, |
| any or all articles or information that are unclear and/or | (Use the questions below to engage the woman in talking about the newsletter, in |
| surprising. | general.) |
| | > Was any of the information confusing or unclear? |
| | Were you surprised by any of the information in the newsletter? |
| | > Was there anything that concerned you? |
| IF NO , use the provided statement and then continue with | Great! We always like to check to make sure that women don't have any questions |
| the protocol. | before we move on. |
| | |
| | GO TO the section "Personalized Risk." |
| IF YES, didn't understand parts of the newsletter, go to the | ➤ Which articles/parts of the newsletter did you find (surprising/unclear)? |
| appropriate sections of the protocol/articles in the newsletter | |
| and explain. | Explain any articles or information that was unclear or surprising. Refer to the |
| | newsletter or other parts of the protocol to address any questions or concerns. |
| | Sections of the protocol include: |
| | Personalized Risk, page 10. |
| | Benefits and Limitations of Mammograms, page 17. |
| | • Barriers, page 22. |
| | • Intentions/Staging, page 81/84. |
| | Decision Making, page 113. |
| | • Next Steps, page 116. |
| | • Closing, page 120. |
| | Background Information, page 125. (This section contains a lot of general |
| | information as well as information from the first intervention booklet.) |
| | O |
| | Once any questions or concerns are addressed, then GO TO the "Personalized Risk" |
| | section. |

PERSONALIZED RISK

| Perceived Risk and Gail Model Estimate of Risk | |
|---|--|
| Counseling Guidelines | Suggested Counselor Responses |
| Verify understanding of the update on the Gail Model estimate. | One of the articles in the newsletter talked about whether or not your chance of getting breast cancer in the next 10 years has changed since last year. (This article was called Has Your Risk Changed? It's on the left-hand side of page 2.) |
| | Do you have any questions about that article or your breast cancer risk? |
| • IF NO, use the provided statement and continue with the protocol. | Great! Many women are interested to know if their risks have changed since last year. |
| | GO TO the "Benefits and Limitations of Mammograms" section. |
| • IF YES, use the appropriate sections of the protocol to | What part of the article did you find confusing or unclear? |
| address her questions. | • GO TO the appropriate sections of the protocol below and refer to the newsletter to address the questions. |
| | • Then GO TO the "Benefits and Limitations of Mammograms" section. |



| Understanding of Gail Model Concepts/Estimate of Risk | |
|--|--|
| "What is the Gail Model?/Tell me more about the Gail | The Gail Model is a mathematical model or formula developed by Dr. Gail and other |
| Model/Who developed the Gail Model?" | scientists at the National Cancer Institute. It is based on a large breast cancer study. |
| | The scientists used information from the women in the study to estimate the chance |
| | that other women with similar risk factors would get breast cancer some time in the |
| | future. The model is not perfect, because there is still a lot that doctors do not know |
| | about breast cancer and who gets it. And, no one knows for sure who will get breast |
| | cancer, and who will not. But the Gail Model is the best way we have right now to |
| | estimate the chance of getting breast cancer for women who are not at a high genetic |
| | risk of breast cancer. |
| "Who is Gail?" | The model is named for one of the senior scientists, Dr. Mitchell Gail, at the National |
| | Cancer Institute who helped create it. |
| "How do you estimate my Gail Model score?/How is the | There are several factors that go into the Gail Model score, along with a woman's |
| score calculated?" | current age. These include whether she has a family history of breast cancer, the |
| | number of breast biopsies she has had, her age at the birth of her first baby, and her |
| | age when she started her period. The model also takes into account a woman's current |
| | age since breast cancer risk is affected by increasing age. This information is then put |
| | into a mathematical formula or equation that comes up with the woman's Gail Model |
| | score. Not all of the factors have the same effect on the woman's score. Some of |
| | them, such as whether she has a family history of breast cancer, count more than |
| | others. The actual formula is very complex, but basically, this is how it works. |



| "What were the factors that originally went into my Gail score?" | When we interviewed you on the phone last year, we asked you about the four factors in the Gail model. These factors include a family history of breast cancer, the number of breast biopsies you have had, your age at your first live birth (if you had one), and your age at your first period. If you had any of the factors that increase your chance of getting breast cancer, they were included in the model and affected your Gail model score. For example, since you told us that you list risk factors from last year>, this made your Gail model score higher. Since you did not have list factors from last year that didn't affect score>, they did not affect your score. |
|--|---|
| • If DOES NOT have new risk factors, add: | • This year, you do not have any new risk factors for breast cancer, except that you are a year older. Because your risk has increased by less than 1% due to your age, we did not re-figure your Gail score. |
| • If DOES have new risk factors, add: | • This year, you told us that you now have <at at="" biopsy="" breast="" cancer="" family="" had="" least="" member="" one="" with="">. Because you have this new risk factor(s), we gave you a new Gail score in the article so you have a more accurate and up-to-date estimate of your risk. Use the newsletter – see page 2 – to see which new risk factor(s) she has.</at> |
| "What are the different risk factors that go into the Gail | There are several factors that go into the Gail Model score along with a woman's |
| model?/How do they contribute?" | current age. These include whether she has a family history of breast cancer, the |
| | number of breast biopsies she has had, her age at the birth of her first baby, and her |
| | age when she started her period. These factors, along with a woman's current age, are |
| | put into a mathematical model that then gives the doctor or health care provider an |
| | estimate of a woman's risk for breast cancer. |
| "How does a woman's current age figure in the Gail | A woman's current age is included in the Gail Model because the older a woman is, |
| Model?" | the greater her chance of getting breast cancer. About three-quarters of breast cancer |
| | cases are found in women between 50 and 95. So your current age is needed in the |
| | model to figure out your risk. |
| "How does a woman's current age affect her breast | As women get older, their chances of getting breast cancer go up. The older a woman |
| cancer risk?" | is, the greater her chances of getting breast cancer. About three-quarters of breast |
| | cancer cases are found in women between 50 and 95. |

| "How does family history affect breast cancer risk?" If a woman has a strong family history of breast cancer and wants to know how she can find out more about genetic testing, tell her to call Kimberly Carson (681-4762) to find out if she is eligible for a study on genetic testing and breast cancer. | The role that family history plays in causing breast cancer is still somewhat unclear. Experts think that about 10-15% of breast cancer cases are due to family history. But only about 5% of breast cancer cases are caused by genetic mutations. Women who have a family history are at somewhat higher risk of getting breast cancer. A woman's chances are higher if her mother and/or sisters had breast cancer at a young age (less than 50) or in both breasts. The more family members a woman has with breast cancer, the greater her own risk. |
|---|---|
| (To determine if a woman has a strong family history for Project 3 of the SPORE, check the eligibility criteria.) | Some families have a gene alteration that plays a role in getting breast cancer. Doctors are now able to do a blood test to look for changes in genes that can increase the chance of getting breast cancer. But it's important to understand that with the information we now know, only about 5% of breast cancers are due to these genetic changes. |
| "How does family history figure into the Gail model?" | A family history of breast cancer increases the chance that a woman will get breast cancer herself. Family members included in the Gail model are a woman's mother and/or sisters. These are first degree relatives. If a woman's mother and/or sisters have had breast, especially at a young age or in both breasts, her chance of getting breast cancer is increased. The Gail model does not include second or third degree relatives, such as cousins, grandmothers or aunts. |
| • If the woman indicates that many women in her family have had breast cancer at a young age, add: | • The Gail model was not designed to estimate breast cancer risk for women with a very strong family history. You may want to discuss your own risk further with your doctor. |
| "How does having breast biopsies affect breast cancer risk?" | If a woman has had one or more breast biopsies, her chance of getting breast cancer is greater. Breast biopsies themselves don't cause cancer or increase the chance of getting it. But the problem that causes a woman to have a biopsy may increase her chance of getting the disease. An example of this is a breast condition called atypical hyperplasia. (Atypical hyperplasia is a benign, that is non cancerous, condition in which breast tissue has certain abnormal features.) Women who have atypical hyperplasia are more likely to get breast cancer. |

| "How does the age when a woman has her first baby | The age when a woman has her first baby affects her chance of getting breast cancer. |
|--|--|
| affect her breast cancer risk?" (First Live Birth) | Having a baby before age 20 protects a woman against breast cancer. A woman's risk |
| (1 ii st 21 to 21 to 11) | increases a little bit each year the older she is when she has her first baby. And, if she |
| | has her first baby after 30, her risk is higher than if she never had children. Doctors |
| | aren't sure why the age when you have your first baby affects your chance of getting |
| | breast cancer. They think it has to do with hormonal changes during pregnancy. |
| "How does the age when a woman starts her period | If a woman started her period at a young age – before age 12 – her chance of getting |
| affect her breast cancer risk?" | breast cancer is a little higher than if she started at an older age. Doctors think this |
| ancet ner breast cancer risk. | may be because the age when a woman starts her period is influenced by the female |
| | hormone estrogen. For some reason, the longer estrogen is working in a woman's |
| | body, the greater her chance of getting breast cancer. |
| "What about as a risk factor for breast | In the booklet we sent you last year, we discussed the most important proven risk |
| cancer?/Does increase my chances of getting | factors for breast cancer. Some suspected risk factors, which may actually play an |
| breast cancer? | important role in causing breast cancer, may not be supported by good scientific |
| breast cancer. | evidence yet. So they are not in the Gail model and we did not discuss them. Also, |
| | some of the research that has been done recently has not been put into the Gail model. |
| | So, some other factors that we haven't talked about may affect whether or not you get |
| | cancer. |
| | cancer. |
| | If you have questions about other factors that may influence your chance of getting |
| | breast cancer, be sure to talk with your doctor about them at your next appointment. |
| | oreast cancer, be sure to talk with your doctor about them at your next appointment. |
| | And remember, there's still a lot doctors don't know about breast cancer. Over 70% |
| | of women who get breast cancer have no known risk factors for it. |
| Factors that MAY play a role in the development of | Things such as eating a high fat diet, drinking alcohol, having taken oral |
| breast cancer but the studies are not conclusive yet: | contraceptives (the Pill), or hormone replacement therapy may play a role in the |
| breast cancer but the studies are not conclusive yet. | development of breast cancer. But, studies are still being done and are not conclusive |
| (high fat diet, drinking alcohol, using oral contraceptives, | so far. |
| and hormone replacement therapy) | 50 101. |
| and normone replacement therapy) | Our best advice is to eat a balanced, low fat diet, and if you drink, drink moderately. |
| | Our ocsi advice is to cat a varianced, low fat diet, and it you drink, drink moderatery. |

There are some things that cancer researchers know do not cause breast cancer. Some Known factors that do not cause breast cancer: of these include: Bruising the breast Squeezing/flattening of the breast during a mammogram Stress Smoking "Why aren't other risk factors included in the Gail The Gail model includes the most important proven risk factors for breast cancer. model?" Some suspected risk factors, which may actually play an important role in causing breast cancer, may not be supported by good scientific evidence yet. So they are not If the woman asks about specific risk factors, you may refer included in the model. Also, in order to create a model, it is necessary to use data her to her doctor or the Cancer Information Service at 1-800from large studies on breast cancer risk factors that take place over a long period of 4-CANCER. time. Some of the research that has been done recently has not been put into the Gail model. And, then some factors do not contribute much towards a woman's risk so they are not included in the Gail Model. Also, remember as we said before, the Gail

model is not perfect, but it is the best model we have at this time.



BENEFITS AND LIMITATIONS OF MAMMOGRAMS

| General Questions about the Benefits and Limitations of Mammography | |
|---|---|
| Counselor Guidelines | Suggested Counselor Responses |
| Determine if the woman has any questions about the benefits | The newsletter had several articles about the benefits and limitations of |
| and problems of mammography for a woman her age. | mammograms. It's important for women to think about both the benefits and |
| | limitations of medical tests, so they can be informed about what may happen to them. |
| | |
| | ➤ Do you have any questions or concerns about the benefits or the limitations? |
| IF NO, does not have questions or comments: | |
| | |
| • For women in ACTION AND MAINTENANCE: | GO TO the section "Barriers." |
| | |
| • For women in ALL OTHER STAGES: | Before we move on, I'd like to point out the article on page 3. It has some |
| | information on the benefits and limitations of mammograms based on whether or |
| | not you get regular mammograms. |
| | Do you have any questions about the information in that article? If no, GO TO the |
| | section, "Barriers." If yes, continue with the protocol below. |
| IF YES, has questions, comments or concerns: | Address specific questions or concerns using the responses provided below. |
| | |
| | Then GO TO the section "Barriers." |
| "Why are you talking about the limitations of | No medical test is perfect. In order to make a good decision about mammograms, you |
| mammography? Why are you trying to tell women not to | need to know the possible problems it carries with it. It's like when you take a drug, |
| get mammograms?" | it's important to know about any side effects. Also, by being informed, women may |
| | be less anxious if a false positive occurs. And if they have a mammogram and are told |
| | everything is fine, but they find a lump in their breast, we want them to be persistent |
| | in getting medical care to avoid a false negative. |
| | |
| | We are not trying to tell women not to get mammograms. We just want you to have |
| | all the latest information about them, so you can make informed decisions. |

Screening evidence for women aged 50-59:


Over the past 30 years, many women around the world have taken part in several large studies of mammography. In 1997, the National Institutes of Health brought together a group of scientists to look at these studies.

When the scientists reviewed the results of the mammography studies for women aged 50 and older, they found that regular mammograms reduced breast cancer deaths by about 30%. This means that there were about 30% fewer deaths among the group of women who had mammograms compared to those who did not have mammograms.

Most medical organizations, including the American Cancer Society and the National Cancer Institute, advise women in their 50s to get mammograms every 1-2 years.

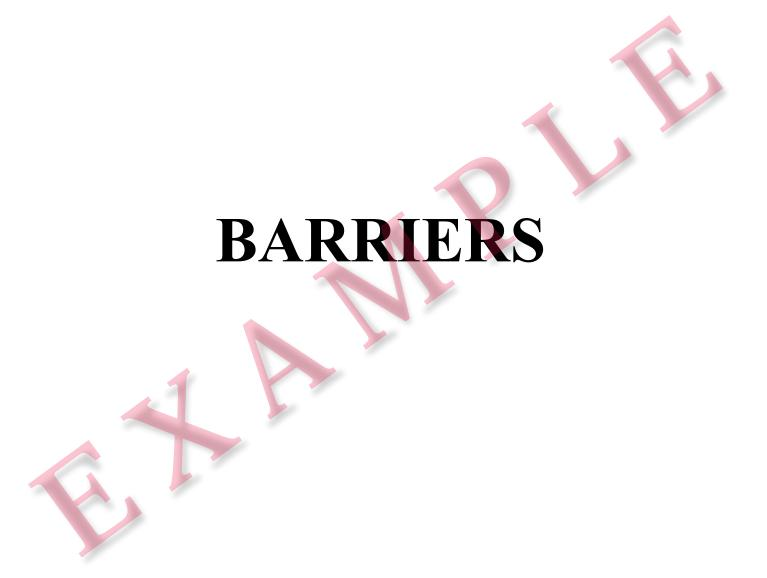
If a BC/BS member, add:

Blue Cross and Blue Shield of NC advises women who are 50 and over to get mammograms every year.



| What are the benefits of getting regular mammograms | There are three main benefits. If you get regular mammograms, your chance of dying |
|---|--|
| for women my age? | from breast cancer may be reduced by 30% . Also, if you do have breast cancer and a |
| | mammogram finds it early, then you may be able to have surgery that saves your |
| | breast and more choices about the kind of treatment you receive. |
| BENEFIT: What have studies found about | Studies done all over the world show that regular mammograms reduce the chances of |
| mammograms REDUCING MORTALITY among | dying from breast cancer for women age 50 and over by about 30%. This means that |
| women my age? | of the women who had regular mammograms, 30% fewer died than those who did not |
| , B | have regular mammograms. There is no question about the benefit of mammograms |
| | for women who are age 50 and older. Cancer experts and organizations agree that |
| | mammograms are the best way to find breast cancer early, when it has a greater |
| | chance of being cured. |
| | |
| If wants to know reduction in deaths for women 40-49, | These studies show that regular mammograms may reduce the chances of dying from |
| add: | breast cancer by 17% for women who are aged 40-49. |
| BENEFIT: If a mammogram finds breast cancer early, | Most women whose breast cancer is found early have more choices about the type of |
| will I be able to have SURGERY TO SAVE MY | treatment they will have, including surgery. If cancer is found in early stages, a |
| BREAST? | woman may be able to have surgery that saves the breast. One type of breast saving |
| | surgery that you may have heard of is a lumpectomy. A lumpectomy involves taking |
| | out only the part of the breast with cancer and leaving the rest. |
| BENEFIT: If a mammogram finds breast cancer early, | Women whose breast cancer is found early by regular mammograms may be able to |
| will I have more TREATMENT OPTIONS? | have less treatment. For example, women may be able to have a lumpectomy and may |
| | not need to take drugs (chemotherapy) or have radiation. By finding the cancer early, |
| | women may have more choices about the types of treatment they have. |
| BENEFIT: EARLY DETECTION | Mammograms can often find breast cancer very early – up to 1 and ½ to 2 years |
| | before you or your doctor can feel it and when it is as small as the head on a straight |
| | pin. Most women cannot feel a lump themselves until it has grown to the size of pea. |
| | Usually, the earlier cancer is found, the easier it is to treat and possibly cure. |

| "How many women's lives are saved by mammography?" (Women aged 50-59): | The scientific studies of women in their 50s have shown that regular mammograms reduce (or lower) the chances of dying from breast cancer by about 30%. This means that if 2,000 women in their 50s get yearly mammograms for 10 years, then the lives of about 10 women would be saved. |
|--|--|
| • If want to know how many lives are saved in 50s for | Since these studies have shown that regular mammograms reduce the chances of |
| comparison: | dying from breast cancer by 17% for women aged 40-49, this means that if 2,000 women were screened yearly for ten years, 1-2 women's lives would be saved. |
| FALSE POSITIVES (problem turns out not to be cancer; causes extra tests) | Sometimes, mammograms find a breast problem that turns out not to be cancer. More tests are needed to see if the problem is actually cancer. Many women say that having more tests and waiting for the results is stressful and causes anxiety. This anxiety is usually short term. |
| | Women who are age 50 and older are less likely to have a false positive result than younger women. Even though having more tests may cause worry and anxiety, it is important to have them to be on the safe side. If a problem turns out to be cancer, a mammogram can find it early, when the chance for a cure is excellent. |
| FALSE NEGATIVES (misses a cancer that is present) | Sometimes mammograms result in a "false negative." This means that the mammogram misses a cancer that is actually present. |
| | For women who are 50 and over, this does not happen very often – in only about 10% of cases. It's important to remember that no medical test is perfect. But mammograms are the best way to find breast cancer early in women who are 50 and over. Because mammograms may miss some breast cancers, it is important to have regular breast exams by a trained health care provider along with a mammogram. Together, breast exams and mammograms find most breast cancers. |



| Cı | Current Thoughts on Reasons to Get or Not Get Mammograms | | |
|----|--|--|--|
| | Counseling Guidelines | Suggested Counselor Responses | |
| • | IF THE WOMEN HAD BARRIERS AT THE FOLLOW UP INTERVIEW, Ask her what she now thinks about her reasons not get a mammogram. | When you talked with our interviewer, you said (you were concerned about/hadn't had a mammogram because) <insert barriers="">. We tried to address this concern/these concerns in the newsletter (in the article, Answering Your Questions about Mammograms).</insert> | |
| | | Are you still concerned about this/these issue(s)? Are there any other reasons you would not get a mammogram? (<i>Record.</i>) When you talked with our interviewer, you said that nothing would keep you from | |
| • | IF SHE <u>DID NOT</u> HAVE ANY BARRIERS AT THE | getting a mammogram. | |
| | FOLLOW-UP INTERVIEW: | ➤ Do you now have any reasons that you would not get a mammogram? (<u>Record.</u>) | |
| • | IF the woman IS STILL CONCERNED about her barriers, | Address the woman's barriers using the appropriate barrier response. Once all barriers have been addressed, GO TO the "Intention/Staging" section of the protocol. | |
| • | IF she has NEW BARRIERS, | Address the new barriers using the appropriate barrier response. Once all barriers have been addressed, GO TO the "Intentions/Staging" section of the protocol. | |
| • | IF she DOES NOT HAVE ANY NEW OR PREVIOUS barriers, | We're glad that nothing will keep you from getting regular mammograms! GO TO the "Intentions/Staging" section of the protocol. | |


TABLE OF CONTENTS

| BARRIER | PAGE# | BARRIER | PAGE # |
|---|-------|---|--------|
| | | | |
| Barrier 1: Afraid of Finding Breast Cancer | 25 | Barrier 31: No Family History | 55 |
| Barrier 2: Afraid of Losing Breast(s) | 26 | Barrier 32: No Doctor/Provider | 56 |
| Barrier 3: Afraid of Losing Hair | 27 | Barrier 33: No Symptoms Or Problems With Breasts | 57 |
| Barrier 4: Anxiety (General – Nervous) | 28 | Barrier 34: Not Interested | 58 |
| Barrier 5: Care Giving Duties Interfere | 29 | Barrier 35: Not Necessary Due To Age | 59 |
| Barrier 6: Concerned Abut Radiation | 30 | Barrier 36: One Past Mammogram Is Enough | 60 |
| Barrier 7: Confusion Regarding Guidelines | 31 | Barrier 37: Pain/Discomfort From Mammograms | 61 |
| Barrier 8: Cost | 32 | Barrier 38: Questions Accuracy of Mammograms | 62 |
| Barrier 9: Current Illness | 33 | Barrier 39: Questions Effectiveness of Mammograms | 63 |
| Barrier 10: Didn't Get Around To It | 34 | Barrier 40: Questions Quality of Mammograms | 64 |
| Barrier 11: Dislikes Specific Doctor/Provider | 35 | Barrier 41: Radiology Facility Environment | 65 |
| Barrier 12: Doctor/Provider Does CBE | 36 | Barrier 42: Social/Emotional Problems | 66 |
| Barrier 13: Doctor/Provider Never Recommended | 37 | Barrier 43: Time Limited (Not Enough Time) | 67 |
| Barrier 14: Does Own BSE (Breast Self Exam) | 38 | Barrier 44: Transportation Problems | 68 |
| Barrier 15: Doesn't Know Purpose of Mammograms | 39 | Barrier 45: Uncomfortable Asking For Doctor's order | 69 |
| Barrier 16: Doesn't Know Who Needs Mammograms | 40 | Barrier 46: Worried About Abnormal Result | 70 |
| Barrier 17: Doesn't Like To Go To Doctors/Providers | 41 | Barrier 47: Worried About Having A Mammogram | 71 |
| Barrier 18: Doesn't Think She'll Get Breast Cancer | 42 | Barrier 48: Radiology Facility Personnel | 72 |
| Barrier 19: Doesn't Want To Know | 43 | Barrier 49: General Not Necessary | 73 |
| Barrier 20: If It Ain't Broke, Don't Fix It | 44 | Barrier 50: Forgot To Schedule An Appointment | 74 |
| Barrier 21: Embarrassed About CBE (Clinical Breast Exam) | 45 | Barrier 51: Mammograms Cause Cancer | 75 |
| Barrier 22: Embarrassed About Mammograms | 46 | Barrier 52: Puts Faith In God | 76 |
| Barrier 23: Facility Hours Are Limited | 47 | Barrier 53: Only Get Mammogram When Doctor/ | |
| Barrier 24: Family History of Breast Cancer | 48 | Provider Recommends | 77 |
| Barrier 25: Forgot Appointment | 49 | Barrier 54: Breast Size | 78 |
| Barrier 26: Has Symptoms Or Is having Problems With Breasts | 50 | Barrier 55: Inconvenient Location | 79 |
| Barrier 27: Knows Nothing About Mammograms | 51 | Barrier 56: Difficulty Making Appointment | 80 |
| Barrier 28: Looking For Trouble | 52 | Barrier 57: Doctor Follows Different Guidelines | 81 |
| Barrier 29: Mastectomy (Single) | 53 | Barrier 58: Is Pregnant or Breast Feeding | 82 |
| Barrier 30: Never Thought About It | 54 | Barrier 95/96: No Barriers Mentioned | 83 |
| | | Other Barriers Mentioned | |
| | | | |


| Barrier 1: Afraid of finding breast cancer | | |
|--|---|--|
| Counseling Guidelines | Suggested Counselor Responses | |
| If she is worried about finding out that she has breast cancer | If it turns out that you have breast cancer, it is likely that it has been caught at an early stage, when it has an excellent chance of being cured and you have more choices about treatment. In fact, about 9 out of 10 women whose breast cancer is found early will be cured. | |
| | The sooner you find breast cancer, the more likely the treatment can be simpler, easier, and less hassle than if you wait. A mammogram can find breast cancer as much as 1.5 to 2 years before it can be felt, giving that much of a head start in treating it. | |



| Barrier 2: Afraid of losing breast(s) | |
|--|---|
| Counseling Guidelines | Suggested Counselor Responses |
| "I'm afraid I might have to lose my breast(s)" | Having breast cancer does not always mean you'll have to lose your breast. In fact today, most women with breast cancer are given the choice of surgery that saves the breast. The kinds of treatment that might be recommended depend upon many things. A lumpectomy, which involves taking out only the part of the breast with cancer is a breast-saving treatment that can be very effective if breast cancer is found early. Most women who have to have a breast removed can have plastic surgery to rebuild the breast. |
| | Remember, having regular mammograms is the best way to find breast cancer early. And, that often means more choices about how it is treated. |



| Barrier 3: Afraid of losing hair | |
|---|---|
| Counseling Guidelines | Suggested Counselor Responses |
| "I'm afraid I might lose my hair from the treatment." | Some kinds of chemotherapy (drugs) that are used to kill breast cancer cells also may cause hair loss. The hair loss is temporaryit will grow back once the treatment is over. |
| | Remember, though, the earlier breast cancer is found, the more choices there are about treating it. And, it may not be necessary to use chemotherapy. The best way to find breast cancer early is to have regular mammograms. Chances are, if you have a mammogram, you'll learn that you are fine. |



| Barrier 4: Anxiety (General - Nervous) | | |
|--|--|--|
| Counseling Guidelines | Suggested Counselor Responses | |
| "I'm a little nervous about having a mammogram." Help her identify why she is anxious/nervous. As she talks, she may identify some of the common concerns about mammography, e.g., pain, radiation, worry about finding something. | ➤ What is it about having a mammogram that makes you nervous? Refer to other appropriate barriers as necessary, especially if she says fear of pain, radiation, or worry about finding something abnormal. | |
| If she has never had a mammogram, find out if she is nervous about it (the procedure) because of not knowing what to expect or things she has heard other women say about it. | When we were talking earlier, you mentioned that you have never had a mammogram. I'm wondering if you have some questions about what it's like to have a mammogram? Have you ever seen a video or picture of a woman having a mammogram? What have you heard other women who have had a mammogram say about what it was like? Perhaps it would help if I tell you what happens when you have a mammogram. The mammography technologist, who is a woman, will ask you to take everything off from the waist up and to put on a hospital gown that opens in the front. Then, she will take you into the room for your mammogram. At first, you will stand next to the mammography machine and the technologist will place your breast between two plastic plates, which will be pressed together to flatten your breast as much as possible. Although this may be a little uncomfortable, the squeeze (compression) usually lasts for only about minute. It's needed to get a picture of as much of the breast as possible with as little radiation as possible. | |
| | A total of 4 x-ray pictures will be made, two of each breastone from the top to the bottom of the breast and the other from the sides of the breast. After the technologist has finished taking your mammogram, she will ask you to wait while she develops and checks the films to make sure they came out well. Your mammogram will then be read by a radiologist, who is a doctor with specialized training in reading x-rays and mammograms. In some cases, you may find out the result of your mammogram before you leave. In most cases, you will not get the results until later. Ask the mammography facility or your doctor how and when you will find out the result of your mammogram. | |
| If she has had a mammogram, try to find out whether there was something about her last mammogram that is making her nervous. | You mentioned earlier that you have had a mammogram. What was that like for you? If she says she had a painful experience, an abnormal mammogram, etc, go to barrier responses. (Pain/Discomfort, worried about an abnormal result, etc). | |

| Barrier 5: Care giving duties interfere | |
|---|---|
| Counseling Guidelines | Suggested Counselor Responses |
| Find out why she says she doesn't have the time. Is it because of her family or care-taking responsibilities? | Most of us these days lead very busy lives. ➤ Is there anything in particular that is making your life busier than normal? |
| If care giving duties are the problem, suggest she find someone to help her so that she can have the mammogram, and give the message that she needs to take care of herself so that she can continue to care for those who depend upon her. | ➤ Who might be able to take care of for the time it will take you to have a mammogram? Having a mammogram is something you need to do for yourself so that you can continue to take care of those who depend on you. A mammogram can find breast cancer 1.5 to 2 years before it can be felt. That is earlywhen it has an excellent chance of being cured and when you might have more choices about your treatment. |
| Give facts. Help her see that the advantages of having a mammogram outweigh the hassles of juggling her schedule, etc, to make time for the mammogram. | The mammogram itself usually only takes about 30 minutes from the time you walk into the facility until the time you walk out. That really isn't very much time, especially when you consider that a mammogram could save your life. |
| Finally, ask if she has some specific concerns about mammography. | In addition to being busy, are there some concerns or questions you have about mammography? If so, address using barrier responses. |



| Barrier 6: Concerned About Radiation | | |
|---|--|--|
| Counseling Guidelines | Suggested Counselor Responses | |
| "I've had a lot of x-rays in my life I don't want to expose myself to any unnecessary radiation" | | |
| Find out what she has heard or read about the amount of radiation exposure received during a mammogram. | What have you heard or read about how much radiation a woman is exposed to during a mammogram? | |
| Give factual information about the radiation she will be exposed to during mammography, e.g. improved technology and equipment. | When mammography was first used, over 20 years ago, the amount of radiation used for taking the mammogram was much higher than it is today. Today the amount of radiation used in taking a mammogram is very small (0.1-0.8 rads). In fact, your risk of getting breast cancer because of having had mammograms is one in a million. | |
| Use only if woman seems to have additional concerns: | In 1994, the Mammography Quality Standards Act required that, to operate legally, all mammography facilities in the US must meet minimum quality standards for personnel, equipment and record-keeping and to be certified by the Food and Drug Administration. | |
| | Mammography machines are set so that the smallest amount of radiation is used. The risk from mammography is also extremely small when compared with other risks encountered in everyday life. The lifetime risk (of death) would be about the same as the risks involved in traveling 2,500 miles by plane or 220 miles by car. | |
| Emphasize the message that the benefits of having a mammogram far outweigh the tiny risk associated with radiation. | Experts agree that the benefits of mammography far outweigh the risks due to radiation. A mammogram can find breast cancer about 1 and ~ to 2 years before it can be felt. This is when it is in the early stageswhen it has an excellent chance of being cured and when you have more choices about the treatment. | |

| Barrier 7: Confusion Regarding Guidelines for Women 50-59 | | |
|---|--|--|
| Counseling Guidelines | Suggested Counselor Responses | |
| For women aged 50-59: "I used to hear that women 50 and older should have a mammogram every year. Now I hear some say it's every 2 years." | | |
| • If a BC/BS member: | • Experts and the doctors at Blue Cross and Blue Shield agree that routine screening mammograms can save the lives of many women who are 50 and over. They advise yearly mammograms for women aged 50 and older. | |
| • If not a BC/BS member: Find out what she understands the guidelines to currently be/the controversy to be. | • Experts agree that routine screening mammograms can save the lives of many women aged 50 and over. Most doctors in the U.S. advise women aged 50 and older to get mammograms every year. | |
| For women age 50-59 with questions about screening debate/guidelines for women in their 40s: "I hear that mammograms aren't needed for women in their 40's/Women in their 40s should be screened less often." | In the past, there was some disagreement in the medical community about how often women in their 40s should get mammograms. That's because studies had not shown beyond a shadow of a doubt that mammograms save the lives of women aged 40-49. The two largest cancer organizations, the National Cancer Institute and American Cancer Society, now agree that women in their 40s should get mammograms every one to two years. | |
| Find out what she understands the guidelines to currently be/the controversy to be. | Please keep in mind that all medical organizations agree that women over age 50 need regular mammograms. Most advise yearly mammograms. There is no disagreement about the nature of mammograms for women in their 50's. | |

| Barrier 8: Cost | | |
|---|--|--|
| Counseling Guidelines | Suggested Counselor Responses | |
| Blue Cross and Blue Shield of NC members: | Blue Cross and Blue Shield of NC pays for your mammogram every year. Cost should not stand in the way of protecting your health. | |
| Non-Blue Cross and Blue Shield members: | ➤ Do you have commercial insurance? | |
| • If yes: | • The state law of N.C. mandates that all carriers, except in companies that are self-insured, cover mammograms. You should contact your health insurance company to ask about your coverage for a mammogram. | |
| • If no: | • In every county in NC, women can get free or low cost mammograms through the breast and cervical cancer screening program at the health department, depending on their income and age. Call the Cancer Information Service at 1-800-4-CANCER to get the name and number of a local contact in your county or call your local health department directly. They can then see if you qualify for the program. | |



| Barrier 9: Current Illness | |
|---|--|
| Counseling Guidelines | Suggested Counselor Responses |
| If medical Show understanding for her problem(s). | I'm sorry to hear that you're not feeling wellthat you're (describe what the woman tells you). |
| If appropriate, give message about the importance of mammography. | I hope you'll make an appointment to have a mammogram when you're feeling better. Having a mammogram is very important because it can help you find a problem-breast cancerearly, giving you a land ½ to 2 year head start on treating it. Finding it early greatly increases your chances of a cure and often means that you have choices about the kind of treatment you can have. |
| If you are unsure about her medical status, suggest that she talk to her doctor about having a mammogram. If her problem(s) seems very temporary, e.g., flu or recovering from surgery, suggest she think about having a mammogram when she feels better. | I'm very sorry to hear about the hard time you're having right now and I hope things will start getting better for you very soon. When you feel better, you might want to talk with your doctor about a breast cancer screening program that is right for you. |



| Barrier 10: Didn't get around to it | |
|---|--|
| Counseling Guidelines | Suggested Counselor Responses |
| Find out why she has not gotten around to it. Is it because of her familyjobcare-taking responsibilitiesrecent personal/family crisestransportation time to the closest facility? | Most of us these days lead very busy lives. Is there anything in particular that is making your life busier than normal? <i>If so, address using barrier responses</i>. |
| If NOT a BC/BS member | Suggest she call her doctor or health care organization for a list of facilities and phone numbers. Help her come up with a way to remember her appointment or find more convenient facility hours. Adapt from sections below. |
| If she had an appointment, but had to cancel it, or has been intending to make an appointment, but put it off | I'm happy to hear you have been planning to have a mammogram. We all get busy and it is easy to forget to call to make an appointment. |
| Reinforce intention to have a mammogram. Help her develop a concrete, immediate plan for making the appointment for her mammogram, i.e., what will she do to make sure she makes it and keeps it. For example, she might pencil it in on her calendar. | Do you have the number for a participating Blue Cross and Blue Shield of NC mammography provider in your area? So you don't forget, why don't you call the mammography facility or your doctor about an appointment when we are finished talking? Provide the woman with the appropriate customer service number, referring to your BC/BS resource list. |
| If situation seems time-limited, suggest she make the appointment now for a time when she will be less busy. | We all have a way of putting things off. Just so you don't forget, when we are finished talking, why don't you call your mammography facility or your doctor about an appointment for a time when you will be less busy? |
| | Do you have the number for a participating Blue Cross and Blue Shield of NC mammography provider in your area? Provide the woman with the appropriate customer service number, referring to your BC/BS resource list. |
| Give facts. Help her see that the advantages of having a mammogram outweigh the hassles of juggling her schedule, etc, to make time for the mammogram. | The mammogram itself usually only takes about 30 minutes from the time you walk into the facility until the time you walk out. That really isn't very much time, especially when you consider that a mammogram could save your life. |
| If the mammography facility's hours are a problem, suggest the woman call to find out about evening and/or weekend hours. | Why don't you call the participating Blue Cross and Blue Shield of NC mammography provider in your area and see if they have evening or weekend hours? If there is more than one participating provider in your area, you might want to try calling several of them to see if they have more convenient hours for you. Provide the woman with the appropriate customer service number, referring to your BC/BS resource list. |
| Finally, ask if she has some specific concerns about mammography. | In addition to being busy, are there some concerns or questions you have about mammography? If so, address using barrier responses. |

Barrier 11: Dislikes Specific Doctor/Provider

Counseling Guidelines

If she doesn't like the doctor she usually sees, it may be appropriate to suggest she find another doctor.

If a BC/BS member:

If not a BC/BS member:

Suggested Counselor Responses

➤ Have you thought about going to another clinic or going to see another doctor? You might feel better with someone else.

You can check your Blue Cross and Blue Shield of NC Directory of Providers to find another primary medical doctor or participating mammography provider in your area. If you don't have a directory or are concerned it may be out of date, you can call the Blue Cross and Blue Shield customer service department for your plan to find out about selecting a different doctor.

Provide the woman with the appropriate customer service number, referring to your BC/BS resource list.

Check with your health insurance company or health maintenance organization to see if you can see another doctor or switch your primary care provider.



Barrier 12: Doctor/Provider Does CBE (Clinical Breast Exam)


Counseling Guidelines

"My doctor examines my breasts for me every year when I go for a check-up and that's enough..."

Reinforce the importance of both a mammogram and a CBE.

Suggested Counselor Responses

Having a yearly breast exam by a health professional is important but so is mammography. You need both mammograms and exams by a doctor. Mammograms can find most breast cancers about 1.5 to 2 years before either you or your doctor can feel a lump. A mammogram can see the breast cancer as small as the size of the head on a straight pin; a breast exam can't usually feel the cancer until it's grown to the size of a pea. The smaller the breast cancer is when it's found, the greater the chances that it can be cured. Breast exams also are needed because they act as a check on the mammogram. You need regular mammograms, a yearly breast exam by your doctor, and a monthly breast self exam to protect yourself against breast cancer.



Barrier 13: Doctor/Provider Never Recommended

Counseling Guidelines

"My doctor never said anything about having a mammogram."
"My doctor has not talked to me about getting a mammogram recently."
Find out whether or not she has a doctor she usually sees for her health care. It could be the woman's doctor has not told her to get a mammogram because he/she forgets due to the woman's other medical problems. Emphasize woman's need to take care of herself. Encourage the woman to ask her doctor about mammograms. Find out if she needs help practicing how to ask her doctor about a mammogram.

- If she has a regular doctor, ask:
- If check-up within past year:

If no check-up within past year:

If she does not have a regular doctor:

• If not a BC/BS member:

Suggested Counselor Responses


- Do you have a doctor or clinic where you go when you have health problems or want a check-up?
- When did you last see a doctor for a regular check-up? Did he/she suggest you get a mammogram?
- Don't assume that just because your doctor hasn't told you to have a mammogram, he or she doesn't believe it's important. Studies have found that most doctors say they recommend regular mammograms for their women patients 50 years of age and over. In fact, Blue Cross and Blue Shield of NC doctors recommend that women (age 50 and over get mammograms every year/age 40-49 get mammograms every other year). It might have slipped your doctor's mind in the past to talk to you about it--particularly if you had some other medical problems. You should call your doctor's office and speak to the secretary or the nurse about sending you a doctor's order for your mammogram. Most doctors appreciate being reminded about their patients' need for mammograms. How do you feel about doing this? When do you think you might be able to do this?
- Since it has been more than a year since your last check-up, it would be a good idea for you to make an appointment with your doctor anyhow. At that time, he/she can examine your breasts, which you need to have done every year, and you can talk with your doctor about having a mammogram. Even if your doctor doesn't bring up the subject of mammography, you should. It might have slipped your doctor's mind in the past to talk to you about it, particularly if you had some other medical problems.
- You should use the Blue Cross and Blue Shield Directory of Providers or call the customer service department to select a doctor who participates in the Blue Cross and Blue Shield of NC network. At your appointment, your doctor can examine your breasts, which you should have done every year, and then you can talk with him/her about a mammogram. Even if your doctor doesn't bring up the subject of mammography, you should. It might have slipped your doctor's mind in the past to talk to you about it, particularly if you had some other medical problems.

Provide the woman with the appropriate customer service number, referring to your BC/BS resource list, if needed.

• Don't assume that just because your doctor hasn't told you to have a mammogram, he or she doesn't believe it's important. Studies have found that most doctors say they recommend regular mammograms for their women patients 50 years of age and over. It might have slipped your doctor's mind in the past to talk to you about it--particularly if you had some other medical problems. You should call your doctor's office and speak to the secretary or the nurse about sending you a doctor's order for your mammogram. Most doctors appreciate being reminded about their patients' need for mammograms. How do you feel about doing this? When do you think you might be able to do this?

| Barrier 14: Does own BSE (Breast Self Exam) | | |
|--|--|--|
| Counseling Guidelines | Suggested Counselor Responses | |
| "I examine my breasts myself regularly." Give the message that while breast self-examination is important, mammograms find breast cancer earlier. | Examining your breasts yourself and your doctor's examination of your breasts are very important but mammograms can find most breast cancers about 1 and to 2 years before either you or your doctor can feel a lump. A mammogram can see the breast cancer as small as the size of the head on a straight pin; a self breast exam can't usually feel the cancer until it's grown to the size of a pea. The smaller the breast cancer is when it's found, the greater the chances that it can be cured. You need regular mammograms, a yearly breast exam by your doctor, and a monthly | |
| | BSE to protect yourself against breast cancer. | |
| "I do a BSE every day." | It's really best to do a BSE only once a month. That way you're most likely to find something that's changed. We tend not to notice small changes in things we see every day. | |
| | Many people mention seeing a family member every day and not noticing that they have changed. Then, an out-of-town relative visits and immediately notices a difference. | |
| The best time to do a BSE: | The best time to do a BSE if you still have periods is a few days after your period ends. If your periods have stopped, just pick a regular day you can remember every month. | |

| Barrier 15: Doesn't know purpose of mammograms | | |
|--|--|--|
| Counseling Guidelines | Suggested Counselor Responses | |
| The purpose of a mammogram: | The purpose of a mammogram is to find breast cancer early, before it spreads outside the breast and before there are any symptoms. When breast cancer is found early, women have more choices about the kind of treatment they receive and they have an excellent chance of being cured. Nine out of ten women with early breast cancer will be cured. | |
| If necessary, describe the procedure itself. | If she wants want to know more about what it's like to have a mammogram, use the mammography procedure description under Suggested Counselor Responses for Barrier 4: Anxiety (General - Nervous). | |



| Barrier 16: Doesn't know who needs mammograms | | |
|---|---|--|
| Counseling Guidelines | Suggested Counselor Responses | |
| "Who needs mammograms?" | | |
| • If BC/BS Member: | • All women 50 and older need to have regular mammograms. This is because as women get older, their chances of getting breast cancer are greater. Mammograms are very important for women 50 and older because they can find breast cancers early - often 1.5 to 2 years before there are any symptoms. Blue Cross and Blue Shield of NC doctors advise all their women patients who are 50 and over to get mammograms every year. | |
| • If not a BC/BS member: | All women 50 and older need to have regular mammograms. This is because as women get older, their chances of getting breast cancer are greater. Mammograms are very important for women 50 and older because they can find breast cancers early - often 1 and to 2 years before there are any symptoms. | |
| "If I have breast implants do I still need mammograms?" | Women who have breast implants still need to have regular mammograms. Breast cancer can develop in the breast tissue surrounding the implant. Be sure to tell the technologist and radiologist about your implants before your mammogram to make sure the staff is experienced in x-raying patients with implants. If you've had an implant following breast cancer surgery, ask your doctor if a mammogram is still necessary. | |
| If necessary, describe the procedure itself. | If she wants want to know more about what it's like to have a mammogram, use the mammography procedure description under Suggested Counselor Responses for Barrier 4: Anxiety (General - Nervous). | |

Barrier 17: Doesn't like to go to doctors/providers

Counseling Guidelines

Find out if there is a reason she does not like to go to doctors.

Listen carefully and show empathy.

If she expresses the idea, "I only go to doctors when I'm really sick," point out the value of mammograms.

Suggested Counselor Responses/Questions

➤ Is there a reason why you don't like going to the doctor?

You're not alone in feeling that way. Many women feel the way you do. Since you don't like going to doctors, taking good care of yourself and finding little problems before they become big problems is very important. If you don't find problems when they are small, they will need a lot more time and attention and even more visits to the doctor. That's one reason why getting mammograms is so important. (It's just like taking care of a car or a house.)



| Barrier 18: Doesn't think she'll get breast cancer |
|--|
| Counseling Guidelines |

"I don't think I'm going to get breast cancer."

Suggested Counselor Responses

- Can you tell me more about why you don't think you'll get breast cancer? I've talked to some women who think that. But the fact is there is no way to tell who will get breast cancer. No woman is immune. We do know that 1 out of 8 women will get breast cancer sometime by the time they are 95. Breast cancer occurs in most often in women who are older.
- ➤ Have you ever heard that? (Did you know that?)

About 9 out of 10 women who get breast cancer can be cured, IF their breast cancer is found early before it has a chance to spread outside the breast to other parts of the body.

Mammograms can find the most early breast cancers--often before they can be felt. Breast cancer small enough that it can only be seen on a mammogram usually has not had a chance to spread. And, it has an excellent chance of being cured. That's why mammograms are so important.



Barrier 19: Doesn't want to know

Counseling Guidelines


"If I have breast cancer, I don't want to know anyhow."

Suggested Counselor Responses

Maybe you think you would rather not know if you have breast cancer. Maybe you prefer not to deal with the hassle that may come with breast cancer treatment. Some women feel that as long as they feel fine, they don't want to look for trouble. Other women say something else, which is very true: If you have cancer, you'll find out eventually, so why not know now, when you can do more about it. That way, you'd also be more in control. Unless you have regular mammograms, you don't know your breasts are "in trouble" until you start having symptoms such as a lump, discharge, or dimpling of the breast--which might be signs of breast cancer. It's better to find breast cancer before there are any symptoms. Breast cancer does not go away on its own. When breast cancer is present and is found by a mammogram, you sometimes have as much as a 1 and 1/2 to 2 year head start on treating it. Breast cancer that is found early has an excellent chance of being cured. And, the sooner you do something about breast cancer, the more likely the treatment can be simpler, easier, and less hassle than if you wait.



| Barrier 20: If it ain't broke, don't fix it | | |
|--|---|--|
| Counseling Guidelines | Suggested Counselor Responses | |
| "I believe if it ain't broke, don't fix it." | In the case of breast cancer, it's not always easy to tell whether or not something is broken, that is, whether or not you have breast cancer. Women can have breast cancer without having any symptoms or feeling ill. A mammogram can find breast cancer as much as 1 and 1/2 to 2 years before there are any symptoms. And, it has an excellent chance of being cured. That's why mammograms are so important. | |



Barrier 21: Embarrassed about CBE (Clinical Breast Exam)

Counseling Guidelines

If the problem is going to a doctor for the doctor's order for your mammogram and/or embarrassment about having a breast exam:

If the woman has had a breast exam within the last year:

Suggested Counselor Responses

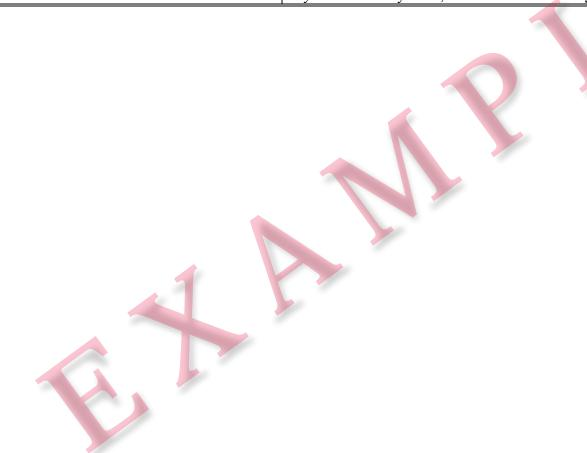
You may not be able to get a doctor's order for your mammogram without going to see your doctor. Having a yearly breast examination, in addition to regular mammograms, is very important and many doctors like to do this before their patients go for a mammogram.

If you've had your breasts checked within the last year, call a nurse at your doctor's office to ask whether you can schedule your mammogram without having another breast exam. Then, you can also ask the nurse for your doctor's order for your mammogram.

If you haven't had a breast exam in the last year, would you feel better if your breast exam was done by a woman doctor or nurse? If so, this is something you might look into.



| Barrier 22: Embarrassed about mammogram | | |
|---|--|--|
| Counseling Guidelines | Suggested Counselor Responses | |
| If embarrassment about having the mammogram is the issue: | Some women say they would feel embarrassed about having a mammogram. But keep in mind that all the technologists who do mammograms are women and most are sensitive to women's concerns about the procedure. Since you'll only have to take off the clothing above your waist during the mammogram, you might want to wear pants or a skirt rather than a dress. (That way the rest of you will be covered.) Most women say that once they went, it wasn't embarrassing. | |



Barrier 23: Facility hours are limited

Counseling Guidelines

If the mammography facility's hours are a problem, suggest the woman call to find out about evening and/or weekend hours.

• If a BC/BS member:

• If not a BC/BS member:

If she is having problems getting a mammogram due to a conflict with her schedule (work, etc...) and the facility hours, give her positive feedback. Suggest ways she can fit getting a mammogram into her schedule. Help her see that the advantages of having a mammogram outweigh the hassles of juggling her schedule, etc..., to make time for the mammogram.

Suggested Counselor Responses

Check your Blue Cross and Blue Shield of NC Directory of Providers or call the
customer service department to see which mammography providers in your area
are participate in the Blue Cross and Blue Shield network. Then you can call those
facilities and see if they have any evening or weekend hours that are more
convenient for you.

Provide the woman with the appropriate customer service number, referring to your BC/BS resource list

• Call your doctor's office or health insurance company to find out which mammography providers in your area are covered by your insurance. Then you can call those facilities and see if they have any evening or weekend hours that are more convenient for you.

The mammogram itself usually only takes about 30 minutes from the time you walk into the facility until the time you walk out. That really isn't very much time, especially when you consider that a mammogram could save your life.

Barrier 24: Family History of Breast Cancer

Counseling Guidelines

If there is anxiety about procedure related to **family history of breast cancer** and perhaps increased personal risk of breast cancer.

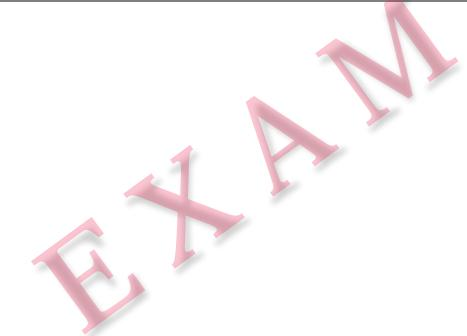
Encourage woman to talk about this concern with her doctor. (In view of her family history, her doctor may tell her to have mammograms more often.)

Give message about importance of mammography:

Suggested Counselor Responses/Questions

It is true that if other members in your family have had breast cancer, you may be more likely to get it than the average woman your age. You should discuss this with your doctor. Knowing your medical history, he/she may be able to give you more information about your risk of getting breast cancer. He/she can also tell you how often you should have a mammogram. Regular mammograms are even more important for women with a family history.

Having regular mammograms for any woman your age is so important because the risk of getting breast cancer increases with age for all women. A mammogram can find breast cancer often 1 and 1/2 to 2 years before it can be felt, and that means a 1.5 to 2 year head start on treating it. Breast cancer that is found early has an excellent chance of being cured.



Barrier 25: Forgot appointment

Counseling Guidelines

Give general information that some facilities remind women of their appointments. Also brainstorm as discussed below.

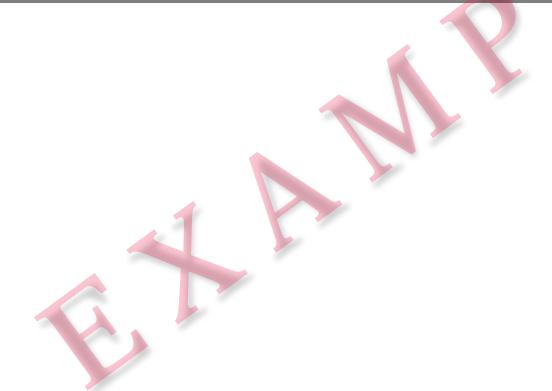
For others:

Brainstorm with her ideas on how to keep track of appointments -- e.g. keep calendar, ask someone to remind her, write it on the refrigerator magnet we mailed them, etc....

Suggested Counselor Responses

Some mammography providers remind women of their appointments. You can call the facility where you have your mammogram and see if they provide this service. It might help you remember.

Try to think of some ways you can keep track of your appointments -- e.g. keeping a calendar, putting a reminder on the refrigerator, asking someone to remind you, etc....



Barrier 26: Has Symptoms or is Having Problems with Breast(s)

Counseling Guidelines

If she has some breast symptoms, e.g. lump, discharge, etc... urge her to call her doctor right away!

Suggested Counselor Responses


The fact that you are having a breast problem(s) does not mean that you have cancer. Most breast problems aren't cancer. **But, you should have it checked out by your doctor right away.** You should call your doctor's office today, explain your problem, and make an appointment. About 8 out of 10 abnormal mammograms do not turn out to be cancer, but something like non-cancerous tumors, cysts, or changes in the breast. These things are usually harmless and may not even require treatment.



| Barrier 27: Knows nothing about mammograms | | |
|--|--|--|
| Counseling Guidelines | Suggested Counselor Responses/Questions | |
| "What exactly is a mammogram?" | | |
| Explain what a mammogram is: | A mammogram is an x-ray of the breast. The x-ray itself is taken by a technologist who has special training in doing mammograms. Usually, two pictures are taken of each breastone from the top and one from the side. After the x-rays are developed, they are read by a doctor (a radiologist) whose specialty is reading x-rays and the results are sent to your regular doctor or health care center. How you will find out the results of your mammogram will depend upon the facility and your doctor. Be sure to ask your doctor or the place where you have your mammogram how you will find out your results. | |
| Additional info.: | In some cases, women are told the results of their mammogram at the time of their appointment. Others may be called by their doctor's office or receive a letter in the mail. Some women may have to call their doctor's office for the results. | |



| Barrier 28: Looking for Trouble | | |
|---|--|--|
| Counseling Guidelines | Suggested Counselor Responses | |
| "Having a mammogram just means looking for trouble." Explain that breast cancer is one kind of trouble you DO want to look for while it is still early. | Some women do feel that having a mammogram is just looking for trouble. But, unless you have regular mammograms, you won't know that your breasts are "in trouble" until the trouble begins to show up in the form of symptoms, such as a lump, discharge, or dimpling of the breast. At that point, if you have breast cancer, it may have already spread outside your breast. After breast cancer starts to spread, it is much harder to control and to cure. It's much better to find breast cancer before there are any symptoms. In fact, you might say, it's much better to go looking for breast cancer, before it comes looking for you. | |
| Point out value of having regular mammograms: | Having regular mammograms is the best way to find breast cancer early. They can often find breast cancer as much as 1 and 1/2 to 2 years before you or your doctor can feel a lump. Finding breast cancer that early gives you a 1.5 to 2 year head start on treatment and an excellent chance of being cured. In some situations, it may also mean you have choices about the kind of treatment you receive. | |



Barrier 29: Mastectomy (Single)

Counseling Guidelines

Encourage the woman to continue to get mammograms on her breast that was not removed. Also encourage her to talk with her doctor about the best screening schedule for her considering that she has had breast cancer.

Suggested Counselor Responses/Questions

Your breast health is very important. Even if you've had a single mastectomy, you still need a mammogram on the other breast. Please be sure to check with your doctor about the schedule you should follow for checkups each year and advice about breast health. Call your doctor if you need to schedule an appointment.



| Barrier 30: Never Thought About It | | |
|---|--|--|
| Counseling Guidelines | Suggested Counselor Responses/Questions | |
| Find out what the woman knows about mammography. Explain what a mammogram is if needed: | Have you heard or read anything about mammograms? A mammogram is an x-ray of the breast. Its purpose is to find breast cancer early before there are any symptoms. That's when the chances for cure are greatest and women have more choices about their treatment. | |
| Find out if there is some particular reason the woman has never thought about having a mammogram. | Are there any reasons that come to mind about why you might not want to have a mammogram? (If specific barriers are identified, go to those Counseling Guidelines and Responses). | |
| Give messages about why mammography is so important and encourage her think about it and talk to her doctor about it. | As women get older, they are more likely to get cancer. In fact, about 1 out of 8 women will get breast cancer sometime in their lives. Mammograms can find breast cancer very earlyoften 1 and 1/2 to 2 years before it can be felt or before there are any symptoms. That's the reason why women should have regular mammograms. | |
| • If woman is a BC/BS member, add: | • In fact, Blue Cross and Blue Shield doctors advise their woman patients who are 50 and over to get mammograms every year. Why don't you talk to your doctor about having a mammogram? | |
| • If not a BC/BS member, add: | • In fact, the two largest cancer organizations, the American Cancer Society and National Cancer Institute, both recommend that women age 40 and over get mammograms every one to two years. Why don't you talk to your doctor about having a mammogram? | |
| Also encourage her to get more information – talk to friends, call Cancer Information Service at 1-800-4-CANCER, be open to media messages. | You can also call the Cancer Information Service at 1-800-4-CANCER if you have any questions or concerns. | |

Barrier 31: No Family History

Counseling Guidelines

"Breast cancer doesn't run in my family"

Suggested Counselor Responses

Some women believe that they don't need mammograms because no one in their family has had breast cancer. But, did you know that 3 out of 4 women who get breast cancer do not have a strong family history of breast cancer or other risk factors for breast cancer?* As women get older, their chances of getting breast cancer increase whether or not anyone in their family has had breast cancer. That's why it's so important for women to have regular mammograms --to find breast cancer early, when it has an excellent chance of being cured and a woman has more choices about the way it is treated. The sooner you find breast cancer, the more likely the treatment can be simpler, easier, and less of a hassle than if you wait.

*Note to Counselor: 'Strong' family history means having a mother, sister, or daughter who had breast cancer before age 50.



| D . | 22 | TAT T | D / /D | • 1 |
|---------|----|-------|-----------|---------|
| Karrier | | NO | Doctor/Pi | rabivar |
| | | | | |

Counseling Guidelines

Blue Cross and Blue Shield of NC member:

Probe-Are you clear on the procedure for selecting a doctor?

Suggested Counselor Responses

You need to select a primary medical doctor in your area who participates in the Blue Cross and Blue Shield of NC network for your mammogram to be covered by your insurance. You can call the customer service department for your plan or use your Directory of Providers to select a doctor. Once you have chosen a doctor, he or she will probably want to see you for an appointment and then give you an order for your mammogram. Your doctor may recommend a participating Blue Cross and Blue Shield mammography provider to you. Or, you may need to call the customer service department again to find out which mammography providers in your area participate in the Blue Cross and Blue Shield of NC network. Then you can make the appointment for your mammogram yourself.

Provide the woman with the appropriate customer service number, referring to your BC/BS resource list.

Non-Blue Cross and Blue Shield member:

Discussion should focus on obtaining routine care in her specific setting.

You should call your health insurance plan to find out how to select a doctor. Once you have a doctor, he or she can refer you to a mammography center for your mammogram.

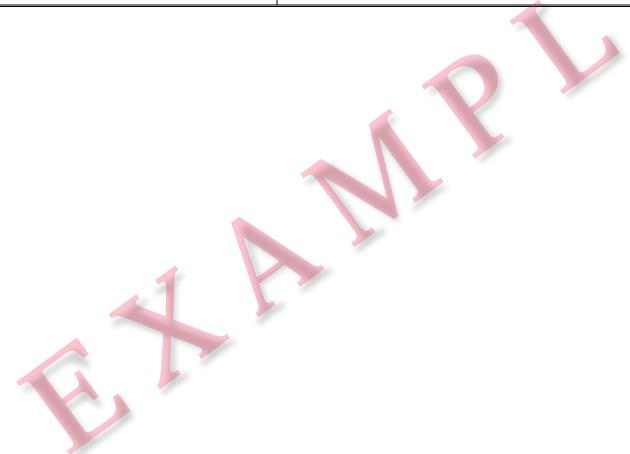


Counselor Guidelines

Give the message that the purpose of a mammogram is to find breast cancer before there are any symptoms.


Suggested Counselor Responses

I'm glad to hear that you are not having any symptoms or problems. The purpose of a mammogram is to find breast cancer early--before a woman has symptoms. That's when there is the best chance for a cure. A mammogram can find breast cancer very early--about 1 and 1/2 to 2 years before it can be felt. The sooner you do something about breast cancer, the more likely the treatment can be simpler, easier, and less of a hassle than if you wait.

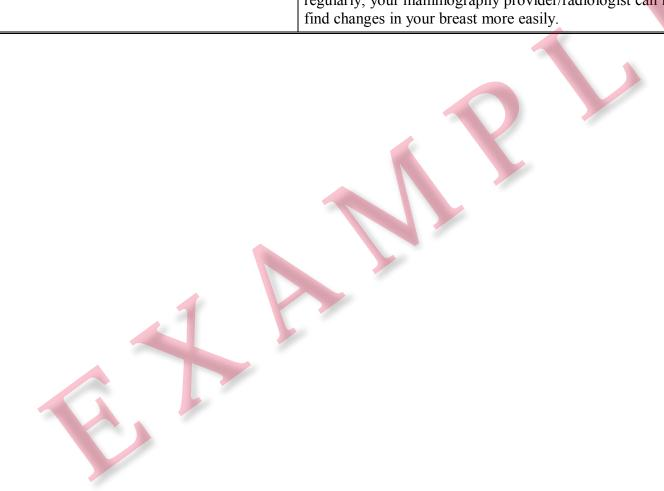


| Barrier 34: Not Interested | | |
|---|---|--|
| Counseling Guidelines | Suggested Counselor Responses/Questions | |
| Find out why she is not interested in having a mammogram. Probe for barriers. (Go to barrier responses if mentioned.) | Have you ever thought about having a/another mammogram? Are there any reasons that come to mind about why you might not want to have a mammogram? Has anyone you know ever had a mammogram? What did she have to say about it? Has your doctor ever talked with you about having a mammogram? What did he/she have to say about it? | |
| If she does not mention any barriers, give some reasons other women have said about why they are not interested in mammography. | Some women have said that they were not interested in having a mammogram because they were concerned about the cost, being exposed to radiation, finding something abnormal, or they just didn't have the time. Do any of these things sound like you? If barriers are noted, go to those responses. If not, continue with message below about the | |
| | importance of mammography. | |
| If there are no barriers mentioned, explain purpose for and importance of mammography. | | |
| • If a BC/BS member: | • As women get older, their chances of getting breast cancer increase. In fact, about 1 out of 8 women will be diagnosed with breast cancer before the age of 95. Mammograms can find breast cancer very earlyoften 1 and 1/2 to 2 years before it can be felt or before there are any symptoms. That's why Blue Cross and Blue Shield of NC, the National Cancer Institute and several other medical organizations say that women should have regular mammograms. When breast cancer is found early, it has an excellent chance of being cured and a woman often has more choices about the way it is treated. | |
| • If not a BC/BS member: | • As women get older, their chances of getting breast cancer increase. In fact, about 1 out of 8 women will be diagnosed with breast cancer before the age of 95. Mammograms can find breast cancer very earlyoften 1 and 1/2 to 2 years before it can be felt or before there are any symptoms. That's the National Cancer Institute and several other medical organizations say that women should have regular mammograms. When breast cancer is found early, it has an excellent chance of being cured and a woman often has more choices about the way it is treated. | |

| Barrier 35: Not Necessary Due to Age | |
|--|--|
| Counseling Guidelines | Suggested Counselor Responses |
| "I'm too old to worry about itAt my age, I don't need to worry about breast cancer" Emphasize that the risk of breast cancer increases with age. | As women get older, their chances of getting breast cancer increase. The majority of breast cancers occur in women over the age of 50 and about half the women with breast cancer are 65 years of age and older. Did you know that women are living much longer these days? On the average, a 65 year-old woman will live another 18 years, and a 75 year-old woman another 12 years. That's why it's so important for all women 50 and older to have regular mammograms. That is the best way to find breast cancer early, when the chances of it being cured are excellent and when women have more choices about treatment. |
| "I'm too young to worry about breast cancer." | As women get older, their chances of getting breast cancer increase. The majority of breast cancers occur in women who are age 50 or older. Even though you may feel young and healthy, it's important to get regular mammograms, just to make sure you don't have breast cancer. |




| Barrier 36: One past mammogram is enough | |
|--|--|
| Counseling Guidelines | Suggested Counselor Responses |
| If she believes that having one mammogram is enough: | I'm glad to hear that you have had a mammogram. That's a great start. But, in order to find breast cancer early, women need to have regular mammograms. Breast cancer can develop at any time. You need to have regular mammograms, so that you can find it as early as possible, if it does develop. Plus, when you have a mammogram regularly, your mammography provider/radiologist can look at past mammograms and |



| Barrier 37: Pain/Discomfort from Mammogram | |
|--|---|
| Counseling Guidelines | Suggested Counselor Responses |
| "I heard that a mammogram hurts." Find out why the woman is worried about pain/discomfort. (If mentions discomfort due to having large breasts, see Barrier 54) If she has never had a mammogram, what has she heard other women say about their mammograms? | ➤ Have you heard other women say their mammograms were painful? |
| If she has had a mammogram, is she worried because she had a bad experience? | If you have had a painful mammogram in the past, you might mention this to your technician so she can be more sensitive to you. |
| Explain why there is some discomfort with having a mammogram. | Some women do say that having a mammogram is uncomfortable - for just a few moments. That is because the breast must be squeezed (compressed) to an even thickness. This squeezing (compression) helps get a good picture of your breast and lowers the amount of radiation needed. Most women say the mammogram is not painful. In fact, most women we talk to say the mammogram didn't hurt like they thought it would. Thinking about it was worse than the mammogram. |
| Recommend scheduling at a time when breasts are likely to be less sensitive. | There are some things you might do to make the mammogram less uncomfortable. If you are still having periods, it is best to have the mammogram right after your period. Women taking hormones may also notice certain times of the month when their breasts are less tender and should have their mammogram during those times. |
| If she mentions having breast implants and is worried about pain/discomfort: | Special techniques must be used to image women with breast implants. It should not hurt. It is very important that the radiology center know ahead of time that you have implants. |
| In some cases, you might encourage the woman to go to a different mammography facility, if that is possible. This is a last ditch option! | |
| If a BC/BS member: Provide the woman with the appropriate customer service number, referring to your BC/BS resource list. | • Is there another mammography provider that participates in the Blue Cross and Blue Shield of NC network in your area where you could go for your mammogram? You might think about going to another center. It might be a good idea to talk to your doctor to find out what he/she thinks about that. Your doctor may be able to refer you to another mammography provider for the mammogram or you can call the Blue Cross and Blue Shield of NC customer service department and ask about other participating providers. |
| • If not a BC/BS member: | Is there another mammography provider that you can go to that is covered by your insurance plan? You might think about going to another center. It might be a good idea to talk to your doctor to find out what he/she thinks about that. Your doctor may be able to refer you to another mammography provider for the mammogram. |

| Barrier 38: Questions Accuracy of Mammograms | |
|---|--|
| Counselor Guidelines | Suggested Counselor Responses |
| "I know a woman who had breast cancer and the mammogram didn't find it." "I heard that mammograms can make you think you have cancer when you don't and you end up having a lot of unnecessary tests." Give information about the accuracy of mammograms. | No medical test is perfect, but a mammogram can find about 90% of all breast cancers present at the time of the exam in women age 50 and over. A breast exam by your doctor or health professional can find another 5-10% of the cancers. New regulations from the FDA have made very high standards for mammography facilities. The regulations cover not only the equipment, but also the personnel. Although mammograms are not perfect, the accuracy of reading is very high. |
| "How accurate are mammograms if you have breast implants?" | Mammograms are important even for women who have implants. Different techniques are used during the mammogram to help increase its accuracy. It's important to tell the technologist and radiologist about your implants before your mammogram to make sure the staff is experienced in x-raying patients with implants. Because silicone implants are not transparent on x-ray, they can block a clear view of the tissues behind them, especially if the implant has been placed in front of the chest muscles. Experienced technologists and radiologists know how to compress the breasts to keep from rupturing the implant. They can also use special techniques to find any abnormalities or problems. They may slide the implant backward towards the chest wall or pull the breast tissue over and in front of the implant. Sometimes interpreting the mammogram can be more difficult, especially if scar tissue has formed around the implant or if silicone has leaked into nearby breast tissue. However, it is still important to get regular mammograms because breast cancer can develop in the tissue surrounding the implant. |

| Barrier 39: Questions Effectiveness of Mammograms | |
|--|---|
| Counseling Guidelines | Suggested Counselor Responses |
| For mammograms that sometimes find something that isn't cancer | Sometimes, mammograms will find abnormalities or problems in the breast. In this case, a woman would need to have more tests to find out whether or not the abnormality was cancer. Most often these abnormalities turn out to be non-cancerous. |
| Reinforce advantages of mammography. | Has this ever happened to you or anyone you know? The period of time while you're waiting to find out the results of these tests can be very hard. But, keep in mind that breast cancers found early can often give women a 1 and 1/2 to 2 year head start on treating the cancer. That greatly increases the chances that the breast cancer will be cured and often gives a woman some choices about the kind of breast cancer treatment she'll have. |



| Barrier 40: Questions Quality of Mammograms | |
|--|--|
| Counseling Guidelines | Suggested Counselor Responses |
| Give information about factors that influence mammography quality. | In 1994, the Mammography Quality Standards Act was passed. It required that, to operate legally, all mammography facilities in the U.S. meet minimum quality standards for personnel, equipment and record-keeping, and be certified by the Food and Drug Administration. That means that your mammogram is done on the safest, most modern equipment and by expert professionals. If you have had a mammogram in the past at another mammography facility, make sure you tell the technologist and complete the paper work requesting that your last mammogram be mailed to your current facility. This is the only way the radiologist can compare your mammogram result. Having your old mammogram improves the accuracy of the test. (By comparing the two mammograms, the radiologist can find |
| If she wants to know more about the qualifications of the | changes in the breast more easily.) Doctors and other staff must have special training to perform and interpret breast x- |
| personnel: | rays. The technologists who take mammograms are certified by the American |
| | Registry of Radiological Technologists or licensed by the state. Doctors who read and interpret mammograms should be board-certified radiologists who have taken special courses in mammography. |



| Barrier 41: Radiology Facility Environment | |
|---|--|
| Counseling Guidelines | Suggested Counselor Responses |
| Doesn't want to go where she went the last time. Wants to go to a different facility. | |
| Explore options she has in selecting a new facility. Remind her that she should request her previous mammogram be sent to the new facility. | |
| If Blue Cross and Blue Shield Member: | Blue Cross and Blue Shield will cover mammograms done at mammography facilities that participate in the Blue Cross and Blue Shield of NC network. You should check the Directory of Providers or call the customer service department to find out if there are other participating Blue Cross and Blue Shield mammography providers in your area. If there is another facility that you can use, be sure to request that your previous mammogram report and X-rays be mailed to the new site you select. Provide the woman with the appropriate customer service number, referring to your BC/BS resource list. |
| If Non-Blue Cross and Blue Shield member: | Perhaps going to a different facility will solve the problem. Check with your health care organization/insurance to see which facilities you can go to and still have your mammogram covered. You'll need to request that your previous mammogram report and X-rays be mailed to the new site you select. |
| Complains about facility - e.g. cold and sterile: | You may want to ask your doctor about going to a different facility for your mammogram. If your doctor doesn't know if there are other participating Blue Cross and Blue Shield mammography providers in your area, check your Directory of Providers or call the customer service department to find out. |
| | Provide the woman with the appropriate customer service number, referring to your BC/BS resource list. |

Counseling Guidelines

If financial, social, emotional, family, personal, etc...

If financial remind that Blue Cross and Blue Shield provides mammogram on a regular basis or refer to the Cost barrier.

• For women who are BC/BS members, add:

Suggested Counselor Responses

I hope you'll make an appointment to have a mammogram (when things get a little better or when you have a chance). Having a mammogram is something very important that you can do for yourself. It might help you find a problem, breast cancer, early before it becomes bigger and adds to the problems you already have. A mammogram can find breast cancer as much as 1 and 1/2 to 2 years before there are any symptoms. Finding it this early greatly increases your chances of cure and often means that you have choices about the kind of treatment you have.

• Don't forget that Blue Cross and Blue Shield of NC pays for your mammogram every year.



| Barrier 43: Time Limited (Not Enough Time) | |
|---|---|
| Counseling Guidelines | Suggested Counselor Responses/Questions |
| Too much to do/ Not enough time Find out why the woman says she doesn't have the time. Is it because of her jobcare-taking responsibilitiesrecent personal/family crisestransportation time to the closest facility? (Refer to other barrier responses if appropriate.) | Most of us these days lead very busy lives. > Is there anything in particular that is making your life busier than normal? |
| If situation seems time-limited, suggest she make an appointment now for a time when she will be less busy. | We all have a way of putting things off. Just so you don't forget later, why don't you call today or tomorrow and make your mammogram appointment for a time when you will be less busy? |
| Give factse.g., mammogram itself usually takes no longer than 30 minutes from the time the woman walks through the door of the facility until she walks out. | The mammogram itself usually only takes about 30 minutes from the time you walk into the facility until the time you walk out. That really isn't very much time, especially when you consider that a mammogram could save your life. |
| Help woman see that the advantages of having a mammogram outweigh the hassles juggling her schedule, etc. to make time for the mammogram. | |
| If the mammography facility's hours are a problem, suggest the woman call to find out about evening and/or weekend hours. • If a BC/BS member: | • Check your Blue Cross and Blue Shield Directory of Providers or call the customer service department to see which mammography providers in your area participate in the Blue Cross and Blue Shield network. Then you can call those providers and see if they have any evening or weekend hours that are more convenient for you. Provide the woman with the appropriate customer service number, referring to your BC/BS resource list. |
| If not a BC/BS member: | • Check with your doctor or your health insurance plan to see if there are other mammography providers in your area. If there are, you can call them and see if they have any evening or weekend hours that are more convenient for you. |
| Finally, ask if she has some specific concerns about mammography. | ➤ In addition to being busy, are there some concerns or questions you have about mammography? |

Barrier 44: Transportation Problems

Counseling Guidelines

e.g. facility is far away, has no way to get there - e.g., doesn't drive, no public transportation, etc..

Ask if she has a friend, neighbor, or relative who might be willing to give her a ride to her mammography appointment.

Using information about transportation to the facilities in your area, help her make a plan for how to overcome this problem.


Suggested Counselor Responses/Questions

Do you have a friend, neighbor or family member who could take you to your appointment?

A mammogram usually only takes about 30 minutes. That really isn't very much time for your ride to wait, especially since a mammogram could save your life.

You can also try public transportation. Many health facilities can be reached this way.

When you are scheduling your next doctor's appointment, ask if you can also schedule your mammogram for the same day. That way you can go to your appointment and mammogram at the same time; it might be easier to arrange transportation that way.



| Barrier 45: Uncomfortable asking for doctor's order | |
|---|--|
| Counseling Guidelines | Suggested Counselor Responses |
| If problem is with going to a doctor for the doctor's order for your mammogram: Blue Cross and Blue Shield member: | |
| • If you've had a physical exam within the last year: | • If you've had a physical exam within the last year call the nurse at your doctor's office and ask for a doctor's order for a mammogram. |
| • If you have not had a physical exam within the last year: | • If you have not had a physical exam within the last year, you should call your doctor's office and make an appointment. That way you can have a breast exam by your doctor and then ask him/her about a mammogram. You can get a doctor's order for your mammogram at your appointment. |
| | Also, some radiologists/mammography providers will do a mammogram without a doctor's order from your doctor. You should to check to see if your radiologist/mammography providers needs a doctor's order or not. Be sure the radiologist you are going to participates in the Blue Cross and Blue Shield of NC network. (You can do this by checking your Directory of Providers or calling the customer service department.) Provide the woman with the appropriate customer service number, referring to your BC/BS resource list. |
| Non-Blue Cross and Blue Shield member: | You may not be able to get a referral for your mammogram without going to see your doctor. Having a yearly breast examination, in addition to regular mammograms, is very important. Call or ask your doctor after your next physical about a doctor's order |

for your mammogram.

| Barrier 46: Worried about Abnormal Result | |
|---|--|
| Counseling Guidelines | Suggested Counselor Responses/Questions |
| Find out if there are any particular reasons the woman is worried about an abnormal result. | ➤ Are there any particular reasons you're worried about your mammogram showing something abnormal? |
| If she is concerned about having an abnormal result and needing additional tests: | Sometimes, mammograms will find abnormalities or problems in the breast. In this case, a woman would need to have more tests to find out whether or not the abnormality was cancer. Most often these abnormalities turn out to be non-cancerous. |
| | Has this ever happened to you or anyone you know? The period of time while you're waiting to find out the results of these tests can be stressful usually. If your mammogram does show a problem, this doesn't always mean you have breast cancer. In fact 8 out of 10 abnormal mammograms do not turn out to be cancer, but something like non-cancerous tumors, cysts, or changes in the breast. These abnormalities are usually harmless and may not even require treatment. |



| Barrier 47: Worried about Having a Mammogram | |
|---|---|
| Counseling Guidelines | Suggested Counselor Responses/Questions |
| If the woman does not know why she is nervous, encourage her to have the mammogram in spite of it and do something that might help to lessen the anxiety. Some women feel better if a close friend or family member goes with them to the appointment. (Some women combine having a mammogram with lunch or some other social activity-suggest something like this, if it seems appropriate). | For some women, thinking about having a mammogram reminds them about the chance that they could get breast cancer some time and that is very upsettingso upsetting that it makes it hard for them to do what they need to do to stop worryinghave the mammogram. One woman said she felt calmer and more in control after having a mammogram. She said she couldn't decide never to get breast cancer, but she could try to beat it if she did get it. A mammogram can find breast cancer 1 and ½ to 2 years before it can be felt, and that means a big head start on treating it. Remember, breast cancer that is found early has the best chance of being cured. Some women find it makes them feel less nervous if they take a friend to their appointment or talk with their doctor about mammography. |
| Two other suggestions to make to the woman are: • To talk with her doctor about her anxiety/worries | Another thing that might make you feel better is to talk with your doctor about having a mammogram. ➤ How does that sound? |
| And/Or To talk with someone from the Cancer Information Service at 1-800-4-CANCER | You might also want to call the Cancer Information Service at 1-800-4-CANCER and talk with one of their counselors about mammography. They talk with many women like yourself who are nervous about having a mammogram. |

| Barrier 48: Radiology Facility Personnel | | | |
|---|---|--|--|
| Counseling Guidelines | Suggested Counselor Responses | | |
| If she complains about personnel at facility: | I hope you will tell your doctor how you feel so he/she can communicate with the facility. In the meantime you may want to request a different technician when you make your appointment, or call another facility that covers your mammograms. | | |
| • If wants to change facilities and is a Blue Cross and Blue Shield Member: | • Blue Cross and Blue Shield will only cover mammograms done at mammography facilities approved by Blue Cross and Blue Shield. You should check the Directory of Providers or call the customer service department to find out if there are other Blue Cross and Blue Shield approved facilities in your area. If there is another facility that you can use, be sure to request that your previous mammogram report and X-rays be mailed to the new site you select. | | |
| | Provide the woman with the appropriate customer service number, referring to your BC/BS resource list. | | |
| If wants to change facilities and is a Non-Blue Cross and Blue Shield member: | • Perhaps going to a different facility will solve the problem. Check with your health care organization/insurance to see which facilities you can go to and have your mammogram covered. You'll need to request that your previous mammogram report and X-rays be mailed to the new site you select. | | |
| If she wants to know more about the qualifications of the personnel: | The Mammography Quality Standards Act requires that all mammography facilities be certified by the FDA. Doctors and other staff must have special training to perform and interpret breast x-rays. The technologists who take mammograms are certified by the American Registry of Radiological Technologists or licensed by the state. Doctors who read and interpret mammograms should be board-certified radiologists who have taken special courses in mammography. | | |

| Barrier 49: General Not Necessary (General) | Barrier 49: General Not Necessary (General) | | |
|--|---|--|--|
| Counseling Guidelines | | | |
| Try to find out why she feels that she does not need mammogram. Several of the common reasons including BSE regularly, having a breast physical exam regularly, not having a family history of breast cancernot having any symptoms. Refer to these barrier rest as appropriate. | de age, er, and | | |

"I don't think mammograms are necessary because I have breast implants."

Suggested Counselor Responses

Can you tell me more about why you feel mammograms are not necessary? Are there some particular reasons that come to mind about why you think you do not need to have mammograms?

If woman can't give you any particular reasons, try a probe...

Some women I've talked to think that they don't need to have a mammogram because they're not having any symptoms or breast problems, or because they don't have a family history of breast cancer. Sometimes women who examine their breasts regularly themselves or have their breasts examined by their doctors feel that they don't need to have mammograms. Still others think they don't need mammograms because they're too old or because they just don't think they'll get breast cancer.

> Do you think any of these reasons sound like you?

If YES, proceed with responses to those barriers. *If NO*, give this core message about the importance of mammography:

About 1 out of 8 women will get breast cancer by the time they are 95. As women get older, they are more likely to get breast cancer. Breast cancer that is found early has an excellent chance of being cured. In fact, about 9 out of 10 women whose breast cancer is found early will be cured. A mammogram is the best way to find breast cancer in the early stages. A mammogram can find breast cancer 1 and ½ to 2 years before a woman or her doctor would be able to feel a lump. Finding breast cancer this early means a choice about the kind of treatment a woman has.

Women who have breast implants should have regular mammograms. Breast cancer can develop in the breast tissue surrounding the implant. If you have implants, be sure to tell the technologist and radiologist about them before your mammogram to make sure the staff is experienced in x-raying patients with implants.

If you've had an implant following breast cancer surgery, ask your doctor about if a mammogram is still necessary.

Barrier 50: Forgot to schedule an appointment

Counseling Guidelines

Find out if she keeps a calendar. If she isn't due for awhile, suggest she make a note in her calendar. If she doesn't keep a calendar, suggest other ways to remember. If she's due immediately/past due, suggest she call a Blue Cross and Blue Shield approved facility or her doctor today or tomorrow.

Scheduling appointments

• Blue Cross and Blue Shield member and had exam recently:

Provide the woman with the appropriate customer service number, referring to your BC/BS resource list.

• Blue Cross and Blue Shield member and hasn't had an exam recently:

Provide the woman with the appropriate customer service number, referring to your BC/BS resource list.

Getting a mammogram without scheduling through their doctor:

Provide the woman with the appropriate customer service number, referring to your BC/BS resource list.

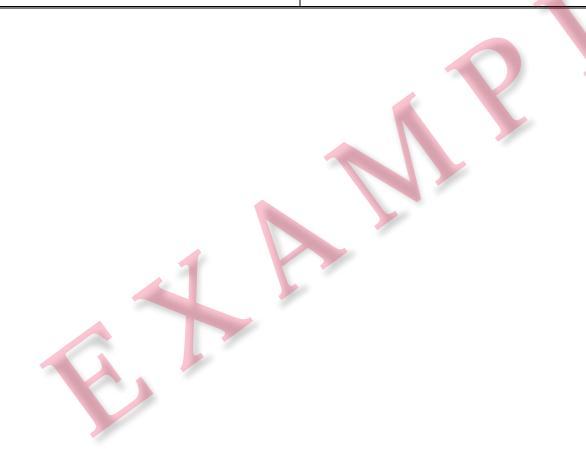
Non-Blue Cross and Blue Shield member:

Suggested Counselor Responses

Life can get so hectic it's easy to forget to make an appointment. Could you call a (participating Blue Cross and Blue Shield) mammography provider, or your doctor today (tomorrow) to schedule an appointment? That way, you'll know you have one. If you can't call until tomorrow, write yourself a note and put it where you'll see it. That way you'll have a reminder to call and make your appointment.

- If you've had a physical exam within the last year, call the nurse at your doctor's office and ask for a doctor's order for a mammogram. Then see if the doctor's office needs to schedule your appointment with a participating mammography provider or whether you can call the mammography provider yourself. If you need to call, be sure you get the provider's name and phone number so you can easily contact them. Try to call right after your appointment, so you don't forget.
- If you have not had a physical exam within the last year, you should call your doctor's office and make an appointment. That way you can have a breast exam by your doctor and then ask him/her about a mammogram. You can get a doctor's order for your mammogram at your appointment. Try to call for your doctor's appointment after we finish talking (or first thing tomorrow) so you won't forget.
- Some mammography providers will do a mammogram without a doctor's order from your doctor. You can call to see if your mammography provider needs a doctor's order or not. If not, you can go ahead and schedule your appointment yourself. Be sure the mammography provider you are going to participates in the Blue Cross and Blue Shield of NC network. (You can do this by checking your Directory of Providers or calling the customer service department.) Try to call for your appointment after we finish talking (or first thing tomorrow) so you won't forget.
- Contact your facility or health care organization for information on scheduling mammogram appointments. Be sure to call after we finish talking (or first thing tomorrow) so you don't forget.

Counseling Guidelines Suggested Counselor Responses Some women will say that compression causes cancer. If she has concern about radiation, go to that barrier response. Modern mammograms are safe. Many, many studies have been done, and none have found that the compression causes cancer.



Barrier 52: Puts faith in God

Counseling Guidelines

Some women will say that they don't believe in screening because they put their faith in God.

Suggested Counselor Responses

It is great that you have faith that God will take care of you when you are well and when you are sick. Although your faith is an important part of keeping yourself healthy, so should be getting medical care by trained experts. God has given many doctors great skill and knowledge to treat those who are ill. Getting regular mammograms is one way to use the wisdom and knowledge that God has given us to help ourselves stay well. I hope you will take advantage of medical tests, such as mammograms, that we have today to take care of your health.



| Barrier 53: Only get mammogram when doctor/provider recommends | | | |
|--|--|--|--|
| Counseling Guidelines | Suggested Counselor Responses | | |
| "I only have mammograms when my doctor recommends them." | You mentioned that you only get a mammogram when the doctor recommends it. You might want to ask your doctor about mammograms. Sometimes doctors forget to remind women. | | |
| For women who are BC/BS members, add: | Blue Cross and Blue Shield doctors advise all their women patients age 50 and over to get mammograms every year. | | |



| Barrier 54: Breast size | | | |
|---|---|--|--|
| Counseling Guidelines | Suggested Counselor Responses | | |
| For women who say they have very large or very small breasts (general): | All women who are 50 and over need regular mammograms, along with clinical breast exams and breast-self exams, regardless of breast size. | | |
| For women who say they have small breasts and therefore feel that abnormalities are just as easy to detect by breast-self examinations: | | | |
| For women who say they have large breasts and therefore find mammograms very uncomfortable: | Some women who have large breasts mention that having a mammogram is uncomfortable. This temporary discomfort occurs due to the breast being squeezed to an even thickness. This squeezing helps get a good picture of the breast and lowers the amount of radiation needed. Let the technologist know your concern and she will try to reduce your discomfort. | | |



| Barrier 55: Inconvenient Location of Mammography Facility | | | |
|---|---|--|--|
| Counseling Guidelines | Suggested Counselor Responses | | |
| For BC/BS Members: Some women say they do not get regular mammograms because it is too inconvenient to get to the mammography facility. | Call the Blue Cross and Blue Shield customer service department to find out about other participating mammography providers in your area that may be more convenient for you. You can also ask your doctor to recommend another facility. Provide the woman with the appropriate customer service number, referring to your BC/BS resource list. | | |
| For Non-BC/BS Members: Some women say they do not get regular mammograms because it is too inconvenient to get to the mammography facility. | Talk with your doctor about how to find other mammography providers in your area that are covered by your insurance and that may be more convenient for you. Or call your insurance company to see if they can recommend another facility. | | |
| | You can also call the Cancer Information Service at 1-800-4-CANCER to ask about mammography facilities located in your county. If you call the Cancer Information Service, please be sure to find out if mammography facility is covered by your insurance before you make your appointment. | | |



Barrier 56: Difficulty Making Appointment

Counseling Guidelines

For women who say that:

- they are having a hard time making an appointment.
- they have called a few weeks before their appointment is due and not been able to schedule the mammogram for several months.
- they are off schedule with their mammogram because their health care provider could not schedule their appointment for several months

Explore how early they have tried to schedule their appointment and encourage them to talk with their mammography facility about the best time to make an appointment (a year in advance when they're having their current mammogram, 3-6 months in advance, etc.).

Suggested Counselor Responses

Many women are finding it hard to set up an appointment for their mammogram unless they call months in advance. To make sure that you do not get off schedule, you may want to make the appointment for your next mammogram when you are having your current one. Then be sure to write in on your calendar.

If your clinic cannot make your appointment that far in advance, ask them when they start making appointments and write a note on your calendar to call back to schedule your mammogram then.

Or, you can try to call 3-6 months before your next mammogram is due to make sure to get your appointment scheduled on time.



| Barrier 57: Doctor Follows Different Guidelines | | | |
|---|---|--|--|
| Counseling Guidelines | Suggested Counselor Responses | | |
| For BC/BS Members: For women who say that their doctor does not follow the BC/BS recommended guidelines of advising mammograms every other year, inform the woman about the ACS and NCI guidelines. | Blue Cross and Blue Shield encourages doctors in their network to recommend that women age 50 and older get mammograms every year. The two largest cancer organizations, the American Cancer Society and the National Cancer Institute, advise all women age 40 and older to get a mammogram every one to two years. Blue Cross and Blue Shield also pays for mammograms for women age 50 and older every year. | | |
| Encourage the woman to ask her doctor about why he/she is not following the BC/BS recommendations. Explore whether the woman feels comfortable with her doctor's recommendations. | ✓ Do you know why your doctor has told you to follow a different schedule? How do you feel about the schedule your doctor has recommended? | | |
| Encourage the woman to get a second opinion if her doctor does not give her a satisfactory answer to why he/she is recommending a different schedule. | Please ask your doctor why he or she is advising you to follow a different schedule. If you are not satisfied with the answer, you may want to consider getting a second opinion. | | |
| For Non-BC/BS Members: For women who say that their doctor does not follow a regular schedule of advising mammograms every one to two years, inform the woman about the ACS and NCI guidelines. | The two largest cancer organizations, the American Cancer Society and the National Cancer Institute, advise all women age 40 and older to get a mammogram every one to two years. In fact, most doctors recommend that women age 50 and older get mammograms every year. Most insurance companies also will pay for mammograms for women age 50 and older every year. | | |
| Encourage the woman to ask her doctor about why he/she is recommending a different schedule. Explore whether the woman | Do you know why your doctor has told you to follow a different schedule? How do you | | |

recommending a different schedule. Explore whether the woman feels comfortable with her doctor's recommendations.

Encourage the woman to get a second opinion if her doctor does not give her a satisfactory answer to why he/she is recommending a different schedule.

feel about the schedule your doctor has recommended?

Please ask your doctor why he or she is advising you to follow a different schedule. If you are not satisfied with the answer, you may want to consider getting a second opinion.

Barrier 58: Is Pregnant or Breast Feeding

Counseling Guidelines

Women may not get mammograms due to being pregnant or breast feeding. Women who are pregnant or nursing do not normally get screening mammograms due to having dense breast tissue; however, they should resume regular screening once they are no longer pregnant or have stopped nursing their baby.

Pregnant women or nursing mothers with a breast problem may have a diagnostic mammogram to explore the problem further.

Suggested Counselor Responses

Most doctors recommend that women who are pregnant or breast feeding have mammograms only for **diagnostic** purposes. This means that a mammogram would be ordered only if you had a breast problem that needed to be explored further. Mammograms are safe for the baby as long as appropriate shields are used to protect the baby from the radiation.

Routine **screening** mammograms are not usually done in pregnant women or nursing mothers since their breast tissue is very dense, making it difficult to get an accurate picture. Once you are no longer pregnant or nursing your baby, you should get on a regular schedule for your mammograms.



Barrier 95: NO BARRIERS MENTIONED Barrier 96: OTHER BARRIERS MENTIONED...

Counseling Guidelines

If she mentions **No Barriers**:

Reflect information from staging and ask if she has any concerns (base the question on her mammography history).

• If Blue Cross and Blue Shield member:

• If Non-Blue Cross and Blue Shield member:

Then ask all women:

If she mentions **Other Barrier(s)**, try to fit it closely with one of the mentioned barriers. Else, try to help her overcome her barrier(s) and use above messages if needed.

Suggested Counselor Responses

- As a reminder, all doctors at Blue Cross and Blue Shield of NC advise a mammogram every year for women aged 50 and older. Blue Cross and Blue Shield also covers the cost of your mammogram every year. If your doctor hasn't advised you to get a mammogram, please call him/her to ask for a doctor's order or an appointment. It probably just slipped your doctor's mind to mention it. The complete mammogram procedure only takes 30 minutes, so even if you are busy you can probably find time to fit it into your schedule. It's important to take care of yourself!
- As you may know, most doctors advise mammograms every 1-2 years. If your doctor hasn't advised you to get a mammogram, please call him/her and talk about when and if you need one. It probably just slipped your doctor's mind to mention it. The complete mammogram procedure only takes 30 minutes, so even if you are busy you can probably find time to fit it into your schedule. It's important to take care of yourself!

So, there isn't anything that could get in the way of getting a mammogram? **OR**

So, are there any concerns you have about mammograms?



IF WOMAN IS AGE 50 - 59:

PLEASE DETERMINE (QUESTIONS FROM 12-MONTH FOLLOW-UP SURVEY):



~ If never had a mammogram, don't know if had one, or refuse: (see Question 1.1)

-ASK 2.1 AND 2.4, THEN go to STAGES A

~ If only had one mammogram, don't know/refuse if had more than one, AND: (see Questions 1.1 and 1.3A)

- -Date of recent is > 12 ms. from date of counseling session, don't know or refuse to give recent date, ASK 2.1 AND 2.4, THEN go to STAGES_B
- -Date of recent is \leq 12 ms. from date of counseling session, ASK 2.1 AND 2.4, THEN go to STAGES C

~ If had two mammograms AND: (see Questions 1.1 and 1.3A,B)

*Date of recent is don't know date of recent mammogram, or refuse to give recent date AND:

- -Date of prior is ≤ 24 ms. from date of counseling session, ASK 2.1 AND 2.4, THEN go to STAGES D
- -Date of prior is > 24 ms. from date of counseling session, don't know or refuse to give prior date, ASK 2.1 AND 2.4, THEN go to STAGES D

*Date of recent is > 12 ms. from date of counseling session AND:

- -Date of prior is ≤ 12 ms. from date of recent, ASK 2.1 AND 2.4, THEN go to STAGES D
- -Date of prior is > 12 ms. from date of recent, ASK 2.1 AND 2.4, THEN go to STAGES D
- -Date of prior is don't know or refuse to give prior date, ASK 2.1 AND 2.4, THEN go to STAGES_D

*Date of recent is ≤ 12 ms. from date of counseling session AND:

- -Date of prior is > 12 ms. from date of recent, don't know or refuse to give prior date, ASK
- 2.1 AND 2.4, THEN go to STAGES E
- -Date of prior is ≤ 12 ms. from date of recent, ASK 2.1 AND 2.4, THEN go to STAGES_F

PLEASE NOTE → FOR THE STAGE TO BE CONTEMPLATION/DOCTOR DEPENDENT, THE WOMAN MUST CURRENTLY BE ON SCHEDULE AND IS DEPENDING ON HER DOCTOR TO TELL HER WHEN TO HAVE ANOTHER MAMMOGRAM.

If woman is 50 - 59:

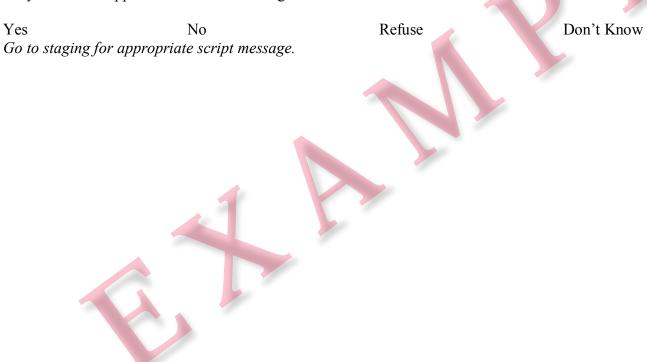
- 2.1 Which of the following best describes you? Are you...
 - 1. Thinking about having a mammogram within a year.
 - 2. Definitely planning on having a mammogram within a year.
 - 3. Not thinking about having a mammogram within a year.
 - 4. Depends on what her doctor's recommendation/whatever her doctor says
 - 5. Only have a mammogram if you have symptoms

7=Refused 8=Don't Know

Go to question 2.4.

Yes

Do you have an appointment for a mammogram? 2.4





| Introduction to Stage-based Message | |
|---|---|
| Counselor Guidelines | Suggested Counselor Responses |
| Determine if the woman has gotten a mammogram since her | Before we continue, I'd like to ask: |
| interview with Battelle. You can use the provided question, | ➤ Have you had a mammogram since our interviewer talked with you on <date>?</date> |
| or you can provide the woman with the date of her most recent mammogram and confirm that she has not had once | If yes, ask when and then <u>record</u> her answer for month and year. |
| since then. | |
| Introduce the last part of the call and go to the appropriate | We are almost finished with our call. I see here from your phone interview with our |
| stage-based message. | staff that |



STAGING: Women Aged 50-59 Stage_A

| FOR WOMEN AGE 50-59, STAGE_A, PRECONTEMPLATION: | | | | | |
|---|---|--|--|--|--|
| WOMEN WHO HAVE NEVER HAD A MAMMOGRAM OR (DON'T KNOW/REFUSE) IF EVER HAD ONE | | | | | |
| PRECONTEMPLATION | (We are almost finished with our call. I see here from your phone interview with our | | | | |
| | staff that) You have not had a mammogram and are not thinking of having one in | | | | |
| Don't Know/Refuse/Not thinking/Only gets mammogram if | the next year. | | | | |
| has symptoms (Question 2.2) | | | | | |
| AND | Verify if the woman is still in the same stage as at the follow up interview or whether | | | | |
| No/Refuse/Don't Know appointment (Question 2.6) | she has changed her mind about screening. | | | | |
| | • If she is still in the same stage, ask her if she's willing to share why she is not | | | | |
| | thinking about getting mammograms. Respond to any barriers if necessary. If | | | | |
| | she remains in the same stage, then give the provided stage-based message. | | | | |
| | • If she has changed/changes her mind, re-stage her and go to the appropriate | | | | |
| | stage-based message. | | | | |
| IF NO, GIVE PRECONTEMPLATION message | Regular mammograms and yearly breast exams are the best ways to find breast cancer | | | | |
| | early. All cancer and medical organizations agree that women who are 50 and over | | | | |
| | should get mammograms every one to two years. (If BC/BS member, add: In fact, | | | | |
| | Blue Cross and Blue Shield of NC doctors advise women your age to get a | | | | |
| | mammogram every year.) I hope you will consider getting a mammogram soon. | | | | |
| | maninogram every year.) I hope you will consider getting a maninogram soon. | | | | |
| | | | | | |
| | Then GO TO the "Decision Making" section. | | | | |
| IF YES, CHANGED MIND/STAGE: | | | | | |
| | | | | | |
| • If now thinking about/planning on getting a | • GO TO the CONTEMPLATION, Stage A message. | | | | |
| mammogram, | | | | | |
| | | | | | |
| If now thinking about/planning on getting a | GO TO the PREPARATION, Stage A message. | | | | |
| mammogram and HAS an appointment, | | | | | |
| managram and mark an appointment | | | | | |

| FOR WOMEN AGE 50-59, STAGE_A, CONTEMPLATION: WOMEN WHO HAVE NEVER HAD A MAMMOGRAM OR (DON'T KNOW/REFUSE) IF EVER HAD ONE | | | | | |
|---|---|--|--|--|--|
| CONTEMPLATION Thinking/Planning (Question 2.2) AND | (We are almost finished going over the information in the newsletter. I see here f your phone interview with our staff that) You have not had a mammogram, but are (thinking about/planning on) getting one in the next year. | | | | |
| No/Refuse/Don't Know appointment (Question 2.6) | Verify if the woman is still in the same stage as at the follow up interview or whether she has changed her mind about screening. If she is still in the same stage, give the provided stage-based message. If she has changed her mind, re-stage her and go to the appropriate stage-based message. | | | | |
| IF NO, GIVE CONTEMPLATION message | It's good that you are (thinking about/planning on) having a mammogram. Regular mammograms and yearly breast exams are the best ways to find breast cancer early, especially in women who are 50 and over. ➤ Since you've never had a mammogram, do you have any questions about what to expect, or any concerns? If YES, describe procedure and/or address concerns, then continue with the question below. ➤ Why don't you call (today/tomorrow/on Monday) for an appointment, before you forget? Then GO TO the "Decision Making" section. | | | | |
| IF YES, CHANGED MIND/STAGE: If NOT thinking about/planning on getting a mammogram within the next year, ask: | What has changed your mind about getting mammograms? Address any concerns and/or barriers. Re-stage if necessary. Then GO TO the "Decision Making" section. | | | | |

| FOR WOMEN AGE 50-59, STAGE_A, PREPARATION: WOMEN WHO HAVE NEVER HAD A MAMMOGRAM OR (DON'T KNOW/REFUSE) IF EVER HAD ONE | | | | | |
|---|--|--|--|--|--|
| PREPARATION Not Thinking/Thinking/Planning/only has mammogram if has symptoms/Don't know/Refuse (Question 2.2) AND Has an appointment (Question 2.6) | (We are almost finished going over the information in the newsletter. I see here from your phone interview with our staff that) You haven't had a mammogram before, and you | | | | |
| IF NO, GIVE PREPARATION message | It's good that you have made an appointment to get a mammogram, and it's important to keep it. ➤ Is there anything that might get in the way of keeping your appointment? Address any questions, concerns and/or barriers. Regular mammograms and yearly breast exams are the best ways to find breast cancer early, especially in women who are 50 and over. ➤ Since you've never had a mammogram, do you have any questions about what to expect, or any concerns? If YES, describe procedure and/or address concerns. Then GO TO the "Decision Making" section. If NO, GO TO the "Decision Making" section. | | | | |
| IF YES, CHANGED MIND/STAGE:If not planning to keep appointment, ask: | • What has changed your mind about keeping your appointment? Address any questions, concerns and/or barriers. Re-stage if necessary. Then GO TO the "Decision Making" section. | | | | |

STAGING: WOMEN AGE 50-59 STAGE_B



| FOR WOMEN AGED 50-59, STAGE_B, CONTEMPLATION: | | | | |
|--|--|--|--|--|
| WOMEN WITH ONLY ONE MAMMOGRAM OR (DON'T KNOW/REFUSE) IF HAD MORE THAN ONE | | | | |
| MOST RECENT MAMMOGRAM IS >12 MONTHS FROM DATE OF COUNSELING SESSION | | | | |
| | OR | | | |
| (DON'T KNOV | V/REFUSE) DATE OF MAMMOGRAM | | | |
| CONTEMPLATION Thinking/Planning (Question 2.1) | (We are almost finished going over the information in the newsletter. I see here from your phone interview with our staff that) You've had a mammogram before, and you are (thinking about/planning on) getting another one in the next year. | | | |
| AND | | | | |
| No/Refuse/Don't Know appointment (Question 2.6) | Verify if the woman is still in the same stage as at the follow up interview or whether she has changed her mind about screening. | | | |
| | • If she is still in the same stage, give the provided stage-based message. | | | |
| | If she has changed her mind, re-stage her and go to the appropriate stage-based message. | | | |
| IF NO, GIVE CONTEMPLATION message | We're glad that you are (thinking about/planning on) having another mammogram. Regular mammograms and yearly breast exams are the best ways to find breast cancer early, especially in women who are 50 and over. Don't forget to make your appointment. It might be a good idea to make a note so you don't forget. | | | |
| | Then GO TO the "Decision Making" section. | | | |
| IF YES, CHANGED MIND/STAGE: | | | | |
| • If NOT thinking about/planning on getting a mammogram within the next year, ask: | What has changed your mind about getting mammograms? | | | |
| | Address any concerns and/or barriers. Re-stage if necessary. Then GO TO the "Decision Making" section. | | | |



FOR WOMEN AGED 50-59, STAGE_B, PREPARATION: WOMEN WITH ONLY ONE MAMMOGRAM OR (DON'T KNOW/REFUSE) IF HAD MORE THAN ONE

MOST RECENT MAMMOGRAM IS >12 MONTHS FROM DATE OF COUNSELING SESSION OR

(DON'T KNOW/REFUSE) DATE OF MAMMOGRAM

| PR. | ΕP | ΊΑ | RΑ | TI | lO | Ν |
|-----|----|----|----|----|----|---|
|-----|----|----|----|----|----|---|

Thinking/Planning (Question 2.1)
AND

Has an appointment (Question 2.6)

(We are almost finished going over the information in the newsletter. I see here from your phone interview with our staff that ...) You've had a mammogram and are (thinking about/planning on) getting another one in the next year. You also have an appointment for a mammogram.

Verify if the woman is still in the same stage as at the follow up interview or whether she has changed her mind about screening.

- If she is still in the same stage, give the provided stage-based message.
- If she has changed her mind, re-stage her and go to the appropriate stage-based message.

IF NO, GIVE PREPARATION message

We're glad that you're (thinking about/planning on) getting a mammogram. Regular mammograms and yearly breast exams are the best ways to find breast cancer early, especially in women who are 50 and over. It's good that you already have made an appointment for your mammogram. It's important to keep your appointment.

➤ Is there anything that might get in the way of keeping your appointment? Address any questions, concerns and/or barriers. Then GO TO the "Decision Making" section.

IF YES, CHANGED MIND/STAGE:

- If NOT (thinking about/planning on) getting another mammogram in the next year and/or has cancelled appointment, ask the appropriate question:
- What has changed your mind about keeping your appointment?

OR

• Why are you now not (thinking about/planning on) getting another mammogram? Address any questions, concerns and/or barriers. Re-stage if necessary. Then GO TO the "Decision Making" section.

| FOR WOMEN AGED 50-59, STAGE_B, RELAPSE: WOMEN WITH ONLY ONE MAMMOGRAM OR (DON'T KNOW/REFUSE) IF HAD MORE THAN ONE | |
|--|---|
| MOST RECENT MAMMOGRAM IS >12 MONTHS FROM DATE OF COUNSELING SESSION | |
| (DON'T L'NO) | OR W/REFUSE) DATE OF MAMMOGRAM |
| RELAPSE (DON'T KNO | (We are almost finished going over the information in the newsletter. I see here from your phone interview with our staff that) You've had a mammogram but you (choose appropriate |
| Don't know/Refuse/Not thinking/only if have symptoms (Question 2.1) AND | one): • Are not thinking of having another one in the next year. |
| Does not have an appointment (Question 2.6) | Will have another one only if you have some breast symptoms. |
| | Verify if the woman is still in the same stage as at the follow up interview or whether she has changed her mind about screening. • If she is still in the same stage, give the provided stage-based message. • If she has changed her mind, re-stage her and go to the appropriate stage-based message. |
| IF NO, GIVE RELAPSE message | Regular mammograms and yearly breast exams are the best ways to find breast cancer early, especially in women who are 50 and over. All cancer and medical organizations agree that women who are 50 and over should get mammograms every one to two years. (If BC/BS member, add: In fact, Blue Cross and Blue Shield of NC doctors advise women your age to get a mammogram every year.) I hope you will consider getting a mammogram soon. Are there any reasons why you are not (thinking about/planning on) getting another mammogram? Address any questions, concerns and/or barriers. Then GO TO the "Decision Making" section. |
| IF CHANGED MIND/STAGE: If now (thinking about/definitely planning on) getting a mammogram but does not have an appointment for a mammogram, | GO TO the CONTEMPLATION, Stage B message. |
| If now (thinking about/definitely planning on) getting a mammogram and HAS an appointment for a mammogram, | GO TO the PREPARATION, Stage B message. |

STAGING: WOMEN AGED 50-59 STAGE_C

| FOR WOMEN AGED 50-59, STAGE C, RELAPSE RISK: | |
|--|--|
| RECENT MAMMOGRAM ≤12 MONTHS FROM DATE OF COUNSELING SESSION | |
| RELAPSE RISK Don't know/Refuse/Not thinking/Thinking/Planning/only if have symptoms (Question 2.1) AND No/Refuse/Don't Know appointment (Question 2.6) | (We are almost finished going over the information in the newsletter. I see here from your phone interview with our staff that) You've had a mammogram before and you: Are thinking about/planning on getting another one in the next year. Are not thinking about getting another one in the next year. Will have another one only if you have breast symptoms. (But/and) you do not have an appointment for a mammogram in the next few months. Verify if the woman is still in the same stage as at the follow up interview or whether she has changed her mind about screening. If she is still in the same stage, give the provided stage-based message. If she has changed her mind, re-stage her and go to the appropriate stage-based |
| IF NO, GIVE RELAPSE RISK message | we're glad that you've had a mammogram before, but we're concerned that you could get off schedule. Regular mammograms and yearly breast exams are the best ways to find breast cancer early, especially in women who are 50 and over. All cancer and medical organizations agree that women who are 50 and over should get mammograms every one to two years. (If BC/BS member, add: In fact, Blue Cross and Blue Shield of NC doctors advise women your age to get a mammogram every year.) I hope you will consider getting a mammogram soon. Do you have questions or concerns that are keeping you from having another mammogram? Address any questions, concerns and/or barriers. Then GO TO the "Decision Making" section. |
| IF YES, CHANGED MIND/STAGE: If (thinking about/planning on/not thinking about) getting a mammogram but now HAVE an appointment, | GO TO the ACTION, with appointment, Stage C message. |

| FOR WOMEN AGED 50-59, STAGE_C, ACTION: | |
|---|---|
| RECENT MAMMOGRAM ≤12 MONTHS FROM DATE OF COUNSELING SESSION | |
| ACTION | (We are almost finished going over the information in the newsletter. I see here from your phone interview with our staff that) You've had a mammogram before and are |
| Planning (Question 2.1) | planning to have another one in the next year. |
| | Verify if the woman is still in the same stage as at the follow up interview or whether she has changed her mind about screening. |
| | • If she is still in the same stage, give the provided stage-based message. |
| | • If she has changed her mind, re-stage her and go to the appropriate stage-based |
| | message. |
| IF NO, GIVE ACTION message | We're glad that you are planning on having another mammogram. Regular mammograms and yearly breast exams are the best ways to find breast cancer early, especially in women who are 50 and over. Be sure to have your next mammogram when you are due. You'll want to make an appointment a few months before that. |
| | Then GO TO the "Decision Making" section. |
| IF YES, CHANGED MIND/STAGE: | |
| • If NOT (planning to get/thinking about getting) a | • Why are you now not (thinking about/planning on) getting another mammogram? |
| mammogram in the next year, ask: | Address any questions, concerns and/or barriers. Re-stage if necessary. Then GO TO the "Decision Making" section. |

| FOR WOMEN AGED 50-59, STAGE_C, ACTION: | |
|--|--|
| RECENT MAMMOGRAM ≤12 MONTHS FROM DATE OF COUNSELING SESSION | |
| ACTION Refuse/Don't Know/Not thinking/thinking/only if has symptoms (Question 2.1) AND Has an appointment (Question 2.6) | (We are almost finished going over the information in the newsletter. I see here from your phone interview with our staff that) You've had a mammogram before and you (choose the appropriate one): Are thinking about having another one in the next year. Are planning on having another one in the next year. Are not thinking about having another one in the next year. Will have another one if you have breast symptoms. (But/and) you have an appointment for a mammogram in the next few months. Verify if the woman is still in the same stage as at the follow up interview or whether she has changed her mind about screening. If she is still in the same stage, give the provided stage-based message. If she has changed her mind, re-stage her and go to the appropriate stage-based message. |
| IF NO, GIVE ACTION message | We're glad that you have already made an appointment to get a mammogram. Mammograms and yearly breast exams are the best ways to find breast cancer early, especially in women who are 50 and over. It's important to keep your appointment. Is there anything that might get in the way of keeping your appointment? Address any questions, concerns and/or barriers. Then GO TO the "Decision Making" section. |
| IF YES, CHANGED MIND/STAGE: If (planning to cancel/has cancelled) mammography appointment, ask: | • What has changed your mind about keeping your appointment? Address any questions, concerns and/or barriers. Re-stage if necessary. Then GO TO the "Decision Making" section. |

| FOR WOMEN AGED 50-59, STAGE C, CONTEMPLATION/DOCTOR DEPENDENT: | |
|--|---|
| RECENT MAMMOGRAM ≤12 | MONTHS FROM DATE OF COUNSELING SESSION |
| CONTEMPLATION/ | (We are almost finished going over the information in the newsletter. I see here from |
| DOCTOR DEPENDENT | your phone interview with our staff that) You've had a mammogram before and |
| | you may have another one if your doctor tells you to. |
| Don't know - it depends if the doctor tells her (Question 2.1) | |
| | Verify if the woman is still in the same stage as at the follow up interview or whether |
| | she has changed her mind about screening. |
| | • If she is still in the same stage, give the provided stage-based message. |
| | • If she has changed her mind, re-stage her and go to the appropriate stage-based |
| | message. |
| IF NO, GIVE CONTEMPLATION/DOCTOR | It's good that you will have a mammogram if your doctor tells you. If your doctor |
| DEPENDENT message | forgets to bring it up, he/she will probably appreciate it if you ask. Regular |
| | mammograms and yearly breast exams are the best ways to find breast cancer early, |
| | especially in women who are 50 and over. |
| | |
| | Then GO TO the "Decision Making" section. |
| IF YES, CHANGED MIND/STAGE: | |
| • If now has decided NOT to get a mammogram, ask: | ➤ What has changed your mind about getting mammograms? |
| If now has decided 1001 to get a mammogram, ask. | |
| | Address any questions, concerns and/or barriers. Re-stage if necessary. Then GO TO the "Decision Making" section. |
| | the Decision Making section. |
| | |
| If now is (thinking about/planning on) getting a | GO TO the RELAPSE RISK, Stage C message. |
| mammogram, say: | |
| | |
| • If now is (thinking about/planning on) getting a | GO TO the ACTION, with an appointment, Stage C message. |
| mammogram AND has an appointment, | , 11 |

STAGING: Women Aged 50-59 Stage_D

| FOR WOMEN AGED 50-59, STAGE | C_D,WOMEN WITH >1 MAMMOGRAM, CONTEMPLATION: |
|--|--|
| RECENT MAM. > 12 MONTHS FROM DATE OF COUNSELING SESSION & PRIOR ≤12 MONTHS FROM DATE OF RECENT | |
| | OR |
| RECENT MAM. >12 MONTHS FROM DATE OF O | COUNSELING SESSION & PRIOR >12 MONTHS FROM DATE OF RECENT |
| | OR |
| RECENT MAM. >12 MONTHS FROM DATE OF COUNSELINGSESSION & (DON'T KNOW/REFUSE) DATE OF PRIOR | |
| | OR |
| (DON'T KNOW/REFUSE) DATE OF RECENT MAM | MOGRAM & PRIOR ≤12 MONTHS FROM DATE OF COUNSELING SESSION |
| | OR |
| (DON'T KNOW/REFUSE) DATE OF RECENT MAM | MOGRAM & PRIOR >12 MONTHS FROM DATE OF COUNSELING SESSION |
| | OR |
| | ENT MAMMOGRAM & (DON'T KNOW/REFUSE) DATE OF PRIOR |
| CONTEMPLATION | (We are almost finished going over the information in the newsletter. I see here from your |
| TL: 1: (D1 | phone interview with our staff that) You've had a mammogram and you're (thinking |
| Thinking/Planning (Question 2.1) AND | about/planning on) getting another one in the next year. |
| No/Refuse/Don't Know appointment (Question 2.6) | Verify if the woman is still in the same stage as at the follow up interview or whether she has |
| No/Rejuse/Don't Know appointment (Question 2.0) | changed her mind about screening. |
| | • If she is still in the same stage, give the provided stage-based message. |
| | • If she has changed her mind, re-stage her and go to the appropriate stage-based message. |
| TENO CIVE CONTEMPLATION | |
| IF NO, GIVE CONTEMPLATION message | We're glad that you are (thinking about/planning on) having another mammogram. Regular |
| | mammograms and yearly breast exams are the best ways to find breast cancer early, especially in women who are 50 and over. Don't forget to make your appointment. It might |
| | be a good idea to make a note so you don't forget. |
| | be a good idea to make a note so you don't forget. |
| | Then GO TO the "Decision Making" section. |
| IF YES, CHANGED MIND/STAGE: | Then do to the 2 control flaming bookers. |
| • If NOT (thinking about/planning on) getting a | What has changed your mind about keeping your appointment? |
| mammogram, ask: | Address any questions, concerns and/or barriers. Re-stage if necessary. Then GO TO the |
| mammogram, ask. | "Decision Making" section. |
| | Decision maining section. |

| FOR WOMEN AGED 50-59, STAGE D, WOMEN WITH >1 MAMMOGRAM, PREPARATION: | |
|--|--|
| RECENT MAM. > 12 MONTHS FROM DATE OF COUNSELING SESSION & PRIOR ≤12 MONTHS FROM DATE OF RECENT | |
| | OR |
| RECENT MAM. >12 MONTHS FROM DATE OF | COUNSELING SESSION & PRIOR >12 MONTHS FROM DATE OF RECENT |
| DECENTERAN AND MONTENED ED ON DATE O | OR |
| RECENT MAM. >12 MONTHS FROM DATE (| OF COUNSELINGSESSION & (DON'T KNOW/REFUSE) DATE OF PRIOR OR |
| (DON'T KNOW/DEFLISE) DATE OF DECENT MAN | IMOGRAM & PRIOR ≤12 MONTHS FROM DATE OF COUNSELING SESSION |
| (DON I KNOW/REPUSE) DATE OF RECENT MAN | OR |
| (DON'T KNOW/REFUSE) DATE OF RECENT MAN | IMOGRAM & PRIOR >12 MONTHS FROM DATE OF COUNSELING SESSION |
| | OR |
| (DON'T KNOW/REFUSE) DATE OF REC | ENT MAMMOGRAM & (DON'T KNOW/REFUSE) DATE OF PRIOR |
| PREPARATION | (We are almost finished going over the information in the newsletter. I see here from your phone |
| FREFARATION | interview with our staff that) You've had a mammogram and are (thinking about/planning on) |
| Thinking/Planning (Question 2.1) | getting another one in the next year. You also have an appointment for a mammogram. |
| AND | |
| Has an appointment (Question 2.6) | Verify if the woman is still in the same stage as at the follow up interview or whether she has changed |
| | her mind about screening. |
| | If she is still in the same stage, give the provided stage-based message. If the latest the same stage, give the provided stage-based message. |
| | • If she has changed her mind, re-stage her and go to the appropriate stage-based message. |
| IF NO, GIVE PREPARATION message | We're glad that you've had a mammogram before and are planning to get another one. Regular |
| | mammograms and yearly breast exams are the best ways to find breast cancer early, especially in women who are 50 and over. It's good that you have made an appointment to get a mammogram, and |
| | it's important to keep it. |
| | Is there anything that might get in the way of keeping your appointment? |
| | Address any questions, concerns and/or barriers. Then GO TO the "Decision Making" section. |
| IF YES, CHANGED MIND/STAGE: | |
| | What has changed your mind about keeping your appointment? |
| • If now NOT (thinking about/planning on) getting another mammogram in the next year and/or has cancelled appointment, | OR |
| ask: | |
| WUAL | • Why are you now not (thinking about/planning on) getting another mammogram? |
| | Address any questions, concerns and/or barriers. Re-stage if necessary. Then GO TO the "Decision Making" section |
| | Making" section. |
| | |

| OK RECENT MAM. >12 MONTHS FROM DATE OF COUNSELINGSESSION & (DON'T KNOW/REFUSE) DATE OF PRIOR OR (DON'T KNOW/REFUSE) DATE OF RECENT MAMMOGRAM & PRIOR ≤12 MONTHS FROM DATE OF COUNSELING SESSION | |
|--|--|
| | |
| (DON I KNOW/KEPUSE) DATE OF RECENT MAN | OR |
| (DON'T KNOW/REFUSE) DATE OF RECENT MAMMOGRAM & (DON'T KNOW/REFUSE) DATE OF PRIOR | |
| RELAPSE Don't know/Refuse/Not thinking/only if have symptoms (Question 2.1) | (We are almost finished going over the information in the newsletter. I see here from your phone interview with our staff that) You've had a mammogram but you (choose appropriate one): • Are not thinking of having another one in the next year. |
| AND | Will only have another mammogram if you have breast symptoms. |
| Does not have an appointment (Question 2.6) | Verify if the woman is still in the same stage as at the follow up interview or whether she has changed her mind about screening. |
| | If she is still in the same stage, give the provided stage-based message. |
| | If she has changed her mind, re-stage her and go to the appropriate stage-based message. |
| IF NO, GIVE RELAPSE message | Regular mammograms and yearly breast exams are the best ways to find breast cancer early, especially in women who are 50 and over. All cancer and medical organizations agree that women who are 50 and over should get mammograms every one to two years. (<i>If BC/BS member, add:</i> In fact, Blue Cross and Blue Shield of NC doctors advise women your age to get a mammogram every year.) I hope you will consider getting a mammogram soon. |
| | Are there any particular reasons why you are not (thinking about/planning on) getting another mammogram? |
| | Address any questions, concerns and/or barriers. Then GO TO the "Decision Making" section. |
| IF YES, CHANGED MIND/STAGE: | |
| • If (thinking about/planning on) getting a mammogram, | GO TO the CONTEMPLATION, Stage D message. |
| • If (thinking about/planning on) getting a mammogram AND has an appointment, | GO TO the PREPARATION, Stage D message. |
| | |

FOR WOMEN AGED 50-59, STAGE_D,WOMEN WITH >1 MAMMOGRAM, RELAPSE:

RECENT MAM. > 12 MONTHS FROM DATE OF COUNSELING SESSION & PRIOR ≤12 MONTHS FROM DATE OF RECENT OR

RECENT MAM. >12 MONTHS FROM DATE OF COUNSELING SESSION & PRIOR >12 MONTHS FROM DATE OF RECENT

STAGING: Women Aged 50-59 Stage_E

RECENT MAMMOGRAM ≤ 12 MONTHS FROM DATE OF COUNSELING & PRIOR MAMMOGRAM IS >12 MONTHS FROM RECENT OR RECENT MAMMOGRAM ≤12 MONTHS FROM DATE OF COUNSELING & (DON'T KNOW/REFUSE) DATE OF PRIOR RELAPSE RISK (We are almost finished going over the information in the newsletter. I see here from your phone interview with our staff that ...) You've had a mammogram before and you (choose Don't know/Refuse/Not thinking/Thinking/only if have symptoms appropriate one): (Question 2.1) Are thinking about having another one in the next year. ANDAre not thinking about having another one in the next year. No/Refuse/Don't Know appointment (Question 2.6) Will have another mammogram only if you have breast symptoms. (But/and) you do not have an appointment for a mammogram in the next few months. Verify if the woman is still in the same stage as at the follow up interview or whether she has changed her mind about screening. If she is still in the same stage, give the provided stage-based message. If she has changed her mind, re-stage her and go to the appropriate stage-based message. IF NO, GIVE RELAPSE RISK message We're glad that you've had a mammogram before, but we're concerned that you could get off schedule. Regular mammograms and yearly breast exams are the best ways to find breast cancer early, especially in women who are 50 and over. All cancer and medical organizations agree that women who are 50 and over should get mammograms every one to two years. (If BC/BS member, add: In fact, Blue Cross and Blue Shield of NC doctors advise women your age to get a mammogram every year.) I hope you will consider getting a mammogram soon. Do you have concerns that I can address that are keeping you from having another mammogram? Address any questions, concerns and/or barriers. Then GO TO the "Decision Making" section. IF YES, CHANGED MIND/STAGE: GO TO the ACTION with appointment, Stage E message. If (thinking about/planning on/not thinking about) getting a mammogram AND now have an appointment, say:

FOR WOMEN AGED 50-59, STAGE E, WOMEN WITH >1 MAMMOGRAM: RELAPSE RISK

| FOR WOMEN AGED 50-59, ST | AGE E,WOMEN WITH >1 MAMMOGRAM: ACTION |
|---|---|
| RECENT MAMMOGRAM ≤ 12 MONTHS FROM DATE OF COUNSELING & PRIOR MAMMOGRAM IS >12 MONTHS FROM | |
| | RECENT |
| | OR |
| | DATE OF COUNSELING & (DON'T KNOW/REFUSE) DATE OF PRIOR |
| ACTION | (We are almost finished going over the information in the newsletter. I see here from your phone interview with our staff that) You've had a mammogram before and are |
| Planning (Question 2.1) | planning to have another one in the next year. |
| | Verify if the woman is still in the same stage as at the follow up interview or whether she has changed her mind about screening. |
| | • If she is still in the same stage, give the provided stage-based message. |
| | If she has changed her mind, re-stage her and go to the appropriate stage-based message. |
| IF NO, GIVE ACTION message | We're glad that you are planning on having another mammogram. Regular mammograms and yearly breast exams are the best ways to find breast cancer early, especially in women who are 50 and over. Be sure to have your next mammogram when you are due. You'll want to make an appointment a few months before that. |
| | Then GO TO the "Decision Making" section. |
| IF YES, CHANGED MIND/STAGE: | |
| • If now NOT (planning to get /thinking about getting) | • Why are you now not (thinking about/planning on) getting another mammogram? |
| a mammogram in the next year, ask: | Address any questions, concerns and/or barriers. Re-stage if necessary. Then GO TO the "Decision Making" section. |

FOR WOMEN AGED 50-59, STAGE E, WOMEN WITH >1 MAMMOGRAM: ACTION

RECENT MAMMOGRAM \leq 12 MONTHS FROM DATE OF COUNSELING & PRIOR MAMMOGRAM IS >12 MONTHS FROM RECENT

OR

RECENT MAMMOGRAM ≤12 MONTHS FROM DATE OF COUNSELING & (DON'T KNOW/REFUSE) DATE OF PRIOR

| RECENT MAMMOGRAM SIZ MONTHS FROM | DATE OF COUNSELING & (DON'T KNOW/KEFUSE) DATE OF FRIOR |
|---|--|
| ACTION Refuse/Don't Know/Not thinking/thinking/only if has symptoms (Question 2.1) AND Has an appointment (Question 2.6) | (We are almost finished going over the information in the newsletter. I see here from your phone interview with our staff that) You've had a mammogram before and you (choose appropriate one): Are thinking about having another one in the next year. Are not thinking about having another one in the next year. Will only get another one if you have breast symptoms. (But/and) you have an appointment for a mammogram in the next few months. Verify if the woman is still in the same stage as at the follow up interview or whether she has changed her mind about screening. If she is still in the same stage, give the provided stage-based message. If she has changed her mind, re-stage her and go to the appropriate stage-based message. |
| IF NO, GIVE ACTION message | We're glad that you have already made an appointment to get a mammogram. Mammograms and yearly breast exams are the best ways to find breast cancer early, especially in women who are 50 and over. It's important to keep your mammogram. ➤ Is there anything that might get in the way of keeping your appointment? Address any questions, concerns and/or barriers. Then GO TO the "Decision Making" section. |
| IF CHANGED MIND/STAGE: If now (planning to cancel/has cancelled) mammography appointment, ask: | • What has changed your mind about keeping your appointment? Address any questions, concerns and/or barriers. Re-stage if necessary. Then GO TO the "Decision Making" section. |

| RECENT MAMMOGRAM ≤ 12 MONTHS FROM DATE OF COUNSELING & PRIOR MAMMOGRAM IS > 12 MONTHS FROM RECENT OR RECENT MAMMOGRAM ≤ 12 MONTHS FROM DATE OF COUNSELING & (DON'T KNOW/REFUSE) DATE OF PRIOR CONTEMPLATION/ DOCTOR DEPENDENT We are almost finished going over the information in the newsletter. I see here from your phone interview with our staff that | FOR WOMEN AGED 50-59, STAGE_E, WOMEN | WITH >1 MAMMOGRAM: CONTEMPLATION/DOCTOR DEPENDENT |
|---|--|---|
| CONTEMPLATION/ DOCTOR DEPENDENT Contemplation Contemplat | RECENT MAMMOGRAM ≤ 12 MONTHS FROM DATE | OF COUNSELING & PRIOR MAMMOGRAM IS >12 MONTHS FROM RECENT |
| CONTEMPLATION/ DOCTOR DEPENDENT Don't know - it depends if the doctor tells her (Question 2.1) Werify if the woman is still in the same stage as at the follow up interview or whether she has changed her mind about screening. If NO, GIVE CONTEMPLATION/DOCTOR DEPENDENT message If's good that you will have a mammogram if your doctor tells you. If your doctor forgets to bring it up, he/she will probably appreciate it if you ask. Regular mammograms and yearly breast exams are the best ways to find breast cancer early, especially in women who are 50 and over. GO TO the "Decision Making" section. If yes, CHANGED MIND/STAGE: If has decided NOT to get a mammogram, ask: ON TO the "Decision Making" section. If is now thinking/planning to get a mammogram in the ON TO the ACTION, Stage E message. | | OR |
| DOCTOR DEPENDENT Don't know - it depends if the doctor tells her (Question 2.1) Phone interview with our staff that) You've had a mammogram before and you may have another one if your doctor tells you to. Verify if the woman is still in the same stage as at the follow up interview or whether she has changed her mind about screening. If she is still in the same stage, give the provided stage-based message. If she has changed her mind, re-stage her and go to the appropriate stage-based message. It's good that you will have a mammogram if your doctor tells you. If your doctor forgets to bring it up, he/she will probably appreciate it if you ask. Regular mammograms and yearly breast exams are the best ways to find breast cancer early, especially in women who are 50 and over. GO TO the "Decision Making" section. IF YES, CHANGED MIND/STAGE: Why are you now not (thinking about/planning on) getting another mammogram? Address any questions, concerns and/or barriers. Re-stage if necessary. Then GO TO the "Decision Making" section. GO TO the ACTION, Stage E message. | RECENT MAMMOGRAM ≤12 MONTHS FROM | I DATE OF COUNSELING & (DON'T KNOW/REFUSE) DATE OF PRIOR |
| another one if your doctor tells you to. Verify if the woman is still in the same stage as at the follow up interview or whether she has changed her mind about screening. If she is still in the same stage, give the provided stage-based message. If NO, GIVE CONTEMPLATION/DOCTOR DEPENDENT message If she has changed her mind, re-stage her and go to the appropriate stage-based message. If she has changed her mind, re-stage her and go to the appropriate stage-based message. If she has changed her mind, re-stage her and go to the appropriate stage-based message. If she has changed her mind, re-stage her and go to the appropriate stage-based message. If she has changed her mind, re-stage her and go to the appropriate stage-based message. If you doctor tells you. If your doctor forgets to bring it up, he/she will probably appreciate it if you ask. Regular mammograms and yearly breast exams are the best ways to find breast cancer early, especially in women who are 50 and over. GO TO the "Decision Making" section. Why are you now not (thinking about/planning on) getting another mammogram? Address any questions, concerns and/or barriers. Re-stage if necessary. Then GO TO the "Decision Making" section. If is now thinking/planning to get a mammogram in the | CONTEMPLATION/ | |
| Don't know - it depends if the doctor tells her (Question 2.1) Verify if the woman is still in the same stage as at the follow up interview or whether she has changed her mind about screening. If she is still in the same stage, give the provided stage-based message. If she has changed her mind, re-stage her and go to the appropriate stage-based message. It's good that you will have a mammogram if your doctor tells you. If your doctor forgets to bring it up, he/she will probably appreciate it if you ask. Regular mammograms and yearly breast exams are the best ways to find breast cancer early, especially in women who are 50 and over. GO TO the "Decision Making" section. IF YES, CHANGED MIND/STAGE: Why are you now not (thinking about/planning on) getting another mammogram? Address any questions, concerns and/or barriers. Re-stage if necessary. Then GO TO the "Decision Making" section. If is now thinking/planning to get a mammogram in the GO TO the ACTION, Stage E message. | DOCTOR DEPENDENT | |
| Verify if the woman is still in the same stage as at the follow up interview or whether she has changed her mind about screening. If she is still in the same stage, give the provided stage-based message. If she has changed her mind, re-stage her and go to the appropriate stage-based message. It's good that you will have a mammogram if your doctor tells you. If your doctor forgets to bring it up, he/she will probably appreciate it if you ask. Regular mammograms and yearly breast exams are the best ways to find breast cancer early, especially in women who are 50 and over. GO TO the "Decision Making" section. If YES, CHANGED MIND/STAGE: Why are you now not (thinking about/planning on) getting another mammogram? Address any questions, concerns and/or barriers. Re-stage if necessary. Then GO TO the "Decision Making" section. If is now thinking/planning to get a mammogram in the GO TO the ACTION, Stage E message. | | another one if your doctor tells you to. |
| changed her mind about screening. If she is still in the same stage, give the provided stage-based message. If she has changed her mind, re-stage her and go to the appropriate stage-based message. If she has changed her mind, re-stage her and go to the appropriate stage-based message. It's good that you will have a mammogram if your doctor tells you. If your doctor forgets to bring it up, he'she will probably appreciate it if you ask. Regular mammograms and yearly breast exams are the best ways to find breast cancer early, especially in women who are 50 and over. GO TO the "Decision Making" section. IF YES, CHANGED MIND/STAGE: Why are you now not (thinking about/planning on) getting another mammogram? Address any questions, concerns and/or barriers. Re-stage if necessary. Then GO TO the "Decision Making" section. If is now thinking/planning to get a mammogram in the | Don't know - it depends if the doctor tells her (Question 2.1) | |
| changed her mind about screening. If she is still in the same stage, give the provided stage-based message. If she has changed her mind, re-stage her and go to the appropriate stage-based message. If she has changed her mind, re-stage her and go to the appropriate stage-based message. It's good that you will have a mammogram if your doctor tells you. If your doctor forgets to bring it up, he'she will probably appreciate it if you ask. Regular mammograms and yearly breast exams are the best ways to find breast cancer early, especially in women who are 50 and over. GO TO the "Decision Making" section. IF YES, CHANGED MIND/STAGE: Why are you now not (thinking about/planning on) getting another mammogram? Address any questions, concerns and/or barriers. Re-stage if necessary. Then GO TO the "Decision Making" section. If is now thinking/planning to get a mammogram in the | | Verify if the woman is still in the same stage as at the follow up interview or whether she has |
| If she has changed her mind, re-stage her and go to the appropriate stage-based message. If she has changed her mind, re-stage her and go to the appropriate stage-based message. It's good that you will have a mammogram if your doctor tells you. If your doctor forgets to bring it up, he/she will probably appreciate it if you ask. Regular mammograms and yearly breast exams are the best ways to find breast cancer early, especially in women who are 50 and over. | | |
| If's good that you will have a mammogram if your doctor tells you. If your doctor forgets to bring it up, he/she will probably appreciate it if you ask. Regular mammograms and yearly breast exams are the best ways to find breast cancer early, especially in women who are 50 and over. GO TO the "Decision Making" section. IF YES, CHANGED MIND/STAGE: • Why are you now not (thinking about/planning on) getting another mammogram? Address any questions, concerns and/or barriers. Re-stage if necessary. Then GO TO the "Decision Making" section. • If is now thinking/planning to get a mammogram in the • GO TO the ACTION, Stage E message. | | If she is still in the same stage, give the provided stage-based message. |
| bring it up, he/she will probably appreciate it if you ask. Regular mammograms and yearly breast exams are the best ways to find breast cancer early, especially in women who are 50 and over. GO TO the "Decision Making" section. IF YES, CHANGED MIND/STAGE: • Why are you now not (thinking about/planning on) getting another mammogram? Address any questions, concerns and/or barriers. Re-stage if necessary. Then GO TO the "Decision Making" section. • If is now thinking/planning to get a mammogram in the | | • If she has changed her mind, re-stage her and go to the appropriate stage-based message. |
| bring it up, he/she will probably appreciate it if you ask. Regular mammograms and yearly breast exams are the best ways to find breast cancer early, especially in women who are 50 and over. GO TO the "Decision Making" section. IF YES, CHANGED MIND/STAGE: • Why are you now not (thinking about/planning on) getting another mammogram? Address any questions, concerns and/or barriers. Re-stage if necessary. Then GO TO the "Decision Making" section. • If is now thinking/planning to get a mammogram in the | IF NO. GIVE CONTEMPLATION/DOCTOR DEPENDENT | It's good that you will have a mammogram if your doctor tells you. If your doctor forgets to |
| breast exams are the best ways to find breast cancer early, especially in women who are 50 and over. GO TO the "Decision Making" section. IF YES, CHANGED MIND/STAGE: If has decided NOT to get a mammogram, ask: Why are you now not (thinking about/planning on) getting another mammogram? Address any questions, concerns and/or barriers. Re-stage if necessary. Then GO TO the "Decision Making" section. If is now thinking/planning to get a mammogram in the GO TO the ACTION, Stage E message. | | |
| GO TO the "Decision Making" section. IF YES, CHANGED MIND/STAGE: If has decided NOT to get a mammogram, ask: Why are you now not (thinking about/planning on) getting another mammogram? Address any questions, concerns and/or barriers. Re-stage if necessary. Then GO TO the "Decision Making" section. If is now thinking/planning to get a mammogram in the | | |
| IF YES, CHANGED MIND/STAGE: If has decided NOT to get a mammogram, ask: Why are you now not (thinking about/planning on) getting another mammogram? Address any questions, concerns and/or barriers. Re-stage if necessary. Then GO TO the "Decision Making" section. If is now thinking/planning to get a mammogram in the | | and over. |
| If has decided NOT to get a mammogram, ask: Why are you now not (thinking about/planning on) getting another mammogram? Address any questions, concerns and/or barriers. Re-stage if necessary. Then GO TO the "Decision Making" section. If is now thinking/planning to get a mammogram in the | | GO TO the "Decision Making" section. |
| If has decided NOT to get a mammogram, ask: Why are you now not (thinking about/planning on) getting another mammogram? Address any questions, concerns and/or barriers. Re-stage if necessary. Then GO TO the "Decision Making" section. If is now thinking/planning to get a mammogram in the | HENDER CHANCED MINID/OTA CE | |
| Address any questions, concerns and/or barriers. Re-stage if necessary. Then GO TO the "Decision Making" section. • If is now thinking/planning to get a mammogram in the | | |
| If is now thinking/planning to get a mammogram in the "Decision Making" section. GO TO the ACTION, Stage E message. | • If has decided NOT to get a mammogram, ask: | • Why are you now not (thinking about/planning on) getting another mammogram? |
| • If is now thinking/planning to get a mammogram in the GO TO the ACTION, Stage E message. | | |
| | | "Decision Making" section. |
| | | |
| | • If is now thinking/nlanning to get a mammagram in the | GO TO the ACTION. Stage E message. |
| ,,, | | or to more younge - more ago. |
| | | |
| | | CO TO 1 ACTION AT STATE OF THE |
| • If is now thinking/planning to get a mammogram in the | • If is now thinking/planning to get a mammogram in the | • GO TO the ACTION, with an appointment, Stage E message. |
| next year and has an appointment, say: | next year and has an appointment, say: | |
| | | |

STAGING: Women Aged 50-59 Stage_F

| FOR WOMEN AGED 50-59, STAGE_F, WOMEN WITH >1 MAMMOGRAM: RELAPSE RISK | |
|--|--|
| RECENT MAMMOGRAM ≤ 12 MONTHS FROM DATE OF COUNSELING & PRIOR MAMMOGRAM IS ≤12 MONTHS FROM RECENT | |
| RELAPSE RISK | (We are almost finished going over the information in the newsletter. I see here from your |
| | phone interview with our staff that) You've had a mammogram before and you (choose the |
| Don't know/Refuse/Not thinking/Thinking/only if have symptoms | appropriate one): |
| (Question 2.1) | Are thinking about having another one in the next year. |
| AND | Are not thinking about having another one in the next year. |
| No/Refuse/Don't Know appointment (Question 2.6) | Will have another one only if you have breast symptoms. |
| | (But/and) you do not have an appointment for a mammogram in the next few months. |
| | |
| | Verify if the woman is still in the same stage as at the follow up interview or whether she has |
| | changed her mind about screening. |
| | • If she is still in the same stage, give the provided stage-based message. |
| | • If she has changed her mind, re-stage her and go to the appropriate stage-based message. |
| IF NO, GIVE RELAPSE RISK message: | We're glad that you've had a mammogram before, but we're concerned that you could get off |
| | schedule. Regular mammograms and yearly breast exams are the best ways to find breast |
| | cancer early, especially in women who are 50 and over. All cancer and medical organizations |
| | agree that women who are 50 and over should get mammograms every one to two years. (If |
| | BC/BS member, add: In fact, Blue Cross and Blue Shield of NC doctors advise women your |
| | age to get a mammogram every year.) I hope you will consider getting a mammogram soon. Do you have concerns that I can address that are keeping you from having another |
| | mammogram? |
| | Address any questions, concerns and/or barriers. Then GO TO the "Decision Making" |
| | section. |
| | section. |
| IF YES, CHANGED MIND/STAGE: | |
| | |
| If (thinking about/planning on) getting a mammogram | • GO TO the Maintenance, with appointment, Stage F message. |
| AND now have an appointment give the provided message. | |
| | |

| FOR WOMEN AGED 50-59, STAGE_F, WOMEN WITH >1 MAMMOGRAM: MAINTENANCE | | |
|--|--|--|
| RECENT MAMMOGRAM ≤ 12 MONTHS FROM DA | RECENT MAMMOGRAM ≤ 12 MONTHS FROM DATE OF COUNSELING & PRIOR MAMMOGRAM IS ≤12 MONTHS FROM | |
| | RECENT | |
| MAINTENANCE | (We are almost finished going over the information in the newsletter. I see here from your phone interview with our staff that) You've had a mammogram before and are planning to have another one in the next year. | |
| Planning on (Question 2.1) | | |
| | Verify if the woman is still in the same stage as at the follow up interview or whether she has changed her mind about screening. | |
| | • If she is still in the same stage, give the provided stage-based message. | |
| | • If she has changed her mind, re-stage her and go to the appropriate stage-based message. | |
| IF NO, GIVE MAINTENANCE message | We're glad that you are planning on having another mammogram. Regular mammograms and yearly breast exams are the best ways to find breast cancer early, especially in women who are 50 and over. Be sure to have your next mammogram when you are due. You'll want to make an appointment a few months before that. | |
| | Then GO TO the "Decision Making" section. | |
| IF YES, CHANGED MIND/STAGE: If NOT (planning to get /thinking about getting) a mammogram in the next year, ask: | Why are you now not (thinking about/planning on) getting another mammogram? All the second of | |
| | Address any questions, concerns and/or barriers. Re-stage if necessary. Then GO TO the "Decision Making" section. | |



| FOR WOMEN AGED 50-59, STAGE F, WOMEN WITH >1 MAMMOGRAM: MAINTENANCE | |
|---|---|
| RECENT MAMMOGRAM ≤ 12 MONTHS FROM DATE OF COUNSELING & PRIOR MAMMOGRAM IS ≤12 MONTHS FROM | |
| | RECENT |
| MAINTENANCE | (We are almost finished going over the information in the newsletter. I see here from |
| | your phone interview with our staff that) You've had a mammogram before and |
| Refuse/Don't know/Not thinking/Thinking (Question 2.1) | you (choose the appropriate one): |
| AND | Are thinking about having another one in the next year. |
| Has an appointment (Question 2.6) | Are not thinking about having another one in the next year. |
| | (And/But) you have an appointment for a mammogram in the next few months. |
| | Verify if the woman is still in the same stage as at the follow up interview or whether she has changed her mind about screening. |
| | • If she is still in the same stage, give the provided stage-based message. |
| | If she has changed her mind, re-stage her and go to the appropriate stage-based message. |
| IF NO, GIVE MAINTENANCE message | We're glad that you have already made an appointment to get a mammogram. Regular |
| | mammograms and yearly breast exams are the best ways to find breast cancer early, |
| | especially in women who are 50 and over. It's important to keep your appointment. |
| | Is there anything that might get in the way of keeping your appointment? |
| | Address any questions, concerns and/or barriers. Then GO TO the "Decision |
| | Making" section. |
| IF CHANGED MIND/STAGE: | |
| If now (planning to cancel/has cancelled) | What has changed your mind about keeping your appointment? |
| mammography appointment, ask: | Address any questions, concerns and/or barriers. Re-stage if necessary. Then GO TO |
| | the "Decision Making" section. |
| | |

| FOR WOMEN AGED 50-59, STAGE F, WOMEN WITH >1 MAMMOGRAM: CONTEMPLATION/DOCTOR DEPENDENT | |
|--|--|
| RECENT MAMMOGRAM ≤ 12 MONTHS FROM DATE | OF COUNSELING & PRIOR MAMMOGRAM IS ≤12 MONTHS FROM RECENT |
| CONTEMPLATION/ | (We are almost finished going over the information in the newsletter. I see here from your |
| DOCTOR DEPENDENT | phone interview with our staff that) You've had a mammogram before and you may have |
| | another one if your doctor tells you to. |
| Don't know - it depends if the doctor tells her (Question 2.1) | |
| | Verify if the woman is still in the same stage as at the follow up interview or whether she has |
| | changed her mind about screening. |
| | If she is still in the same stage, give the provided stage-based message. |
| | • If she has changed her mind, re-stage her and go to the appropriate stage-based message. |
| IF NO, GIVE CONTEMPLATION/DOCTOR DEPENDENT | It's good that you will have a mamma grow if your doctor talls you. If your doctor farcets to |
| message | It's good that you will have a mammogram if your doctor tells you. If your doctor forgets to bring it up, he/she will probably appreciate it if you ask. Regular mammograms and yearly |
| | breast exams are the best ways to find breast cancer early, especially in women who are 50 |
| | and over. |
| | and over. |
| | |
| | Then GO TO the "Decision Making" section. |
| IF YES, CHANGED MIND/STAGE: | |
| • If is NOT (thinking about/planning on) getting a | • Why are you now not (thinking about/planning on) getting another mammogram? |
| mammogram in the next year, ask: | Address any questions, concerns and/or barriers. Re-stage if necessary. Then GO TO the |
| | "Decision Making" section. |
| | |
| | |
| If is thinking about/planning on getting mammograms | • GO TO the Maintenance, Stage F message. |
| every 1-2 years, say: | To the Mullienance, Stage 1 message. |
| | |
| If is thinking about/planning on getting mammograms | |
| every 1-2 years, and has an appointment, say: | GO TO the Maintenance, with appointment, Stage F message. |
| crei y 1 2 years, and has an appointment, say. | |

DECISION MAKING



| Counseling Guidelines REGARDLESS OF A WOMAN'S STAGE, IF SHE IS UNCERTAIN ABOUT HER DECISION TO GET REGULAR MAMMOGRAMS: Ask her if there are any questions or concerns in addition to what you have already discussed that you can address for her. (This is particularly important for women in contemplation, precontemplation, relapse and relapse risk) If YES, she has questions: If NO, she does not have questions: If NO, she does not have questions: If NO, she does not have questions: ENCOURAGE her to get her need(s) met so that she can ****Before beginning this section, determine how open the woman is to continuing to discuss mammograms. If she is not open, go to the "Next Steps" or "Closing" section. If she still seems undecided and is engaged in the call, proceed as described below: ****Before beginning this section, determine how open the woman is to continuing to discuss mammograms. If she is not open, go to the "Next Steps" or "Closing" section. If she still seems undecided and is engaged in the call, proceed as described below: ****Before beginning this section, determine how open the woman is to continuing to discuss mammograms. If she is not open, go to the "Next Steps" or "Closing" section. If she still seems undecided and is engaged in the call, proceed as described below: ****Before beginning this section, determine how open the woman is to continuing to discuss mammograms. If she is not open, go to the "Next Steps" or "Closing" section. If she still seems undecided and is engaged in the call, proceed as described below: **We've already talked about < issues already discussed.* Are there any questions or concerns that I can answer that will help you move from <th>the relation of the protocol. Then proceed to the section below of concerns that I can answer that will help you move from the relation of the protocol. Then proceed to the section below of concerns that I can answer that will help you move from the relation of the</th> <th>Decision Making for Women Who Unsure about</th> <th></th> | the relation of the protocol. Then proceed to the section below of concerns that I can answer that will help you move from the relation of the protocol. Then proceed to the section below of concerns that I can answer that will help you move from the relation of the | Decision Making for Women Who Unsure about | |
|--|---|--|--|
| REGARDLESS OF A WOMAN'S STAGE, IF SHE IS UNCERTAIN ABOUT HER DECISION TO GET REGULAR MAMMOGRAMS: Ask her if there are any questions or concerns in addition to what you have already discussed that you can address for her. (This is particularly important for women in contemplation, precontemplation, relapse and relapse risk) If YES, she has questions: If NO, she does not have questions: If THE WOMAN IS STILL UNDECIDED, ASK if she needs additional information, advice, etc to make her decision. ENCOURAGE her to get her need(s) met so that she can decide on a screening schedule that works for her. If Information about breast cancer and mammogramly: - ffyse, encourage her to call the CIS at 1-800-4-CANCER (websites: http://www.nei.mi.ngov.or intp.//www.nei.mi.ngov.or intp.//www.nei.mi.ngov.or intp.//www.nei.mi.ngov.or www.ancernel. Advice from your doctor? - If yes, encourage her to talk with friends or family members about their experiences getting a riade from family members or neighbors, getting a friend or other family member to take care of loved ones, or whatever is needed for her to take action. Please try to get the help you need so you can take action and make a decision soon. | · · · · · · · · · · · · · · · · · · · | | |
| *****Before beginning this section, determine how open the woman is to continuing to discuss mammograms. If she is not open, go to the "Next Steps" or "Closing" section. If REGULAR MAMMOGRAMS: ****Before beginning this section, determine how open the woman is to continuing to discuss mammograms. If she is not open, go to the "Next Steps" or "Closing" section. If she still seems undecided and is engaged in the call, proceed as described below: *********************************** | | Suggested Counselor Responses | |
| what you have already discussed that you can address for her. (This is particularly important for women in contemplation, precontemplation, relapse and relapse risk) If YES, she has questions: If YHE WOMAN IS STILL UNDECIDED, ASK if she needs additional information, advice, etc to make her decision. ENCOURAGE her to get her need(s) met so that she can decide on a screening schedule that works for her. ENCOURAGE her to get her need(s) met so that she can decide on a screening schedule that works for her. Advice from your doctor? — If yes, encourage her to write down any questions and/or concerns she has and to talk with her doctor about mammograms at her next appointment. Support from others? — If yes, encourage her to talk with friends or family members about their experiences getting mammograms. Time to think? — If yes, encourage her to talk with friends or family members about their experiences getting mammograms. Time to think? — If yes, encourage her to talk with friends or family members or neighbors, getting a friend or other family member to take care of loved ones, or whatever is needed for her to take action. Please try to get the help you need so you can take action and make a decision soon. | REGARDLESS OF A WOMAN'S STAGE, IF SHE IS UNCERTAIN ABOUT HER DECISION TO GET REGULAR MAMMOGRAMS: | discuss mammograms. If she is not open, go to the "Next Steps" or "Closing" section. If | |
| background information (at the end of the protocol). Then proceed to the section below if necessary. • If NO, she does not have questions: IF THE WOMAN IS STILL UNDECIDED, ASK if she needs additional information, advice, etc to make her decision. ENCOURAGE her to get her need(s) met so that she can decide on a screening schedule that works for her. Is there anything specific that you need before you can definitely plan on getting <your (can="" a="" about="" action="" action.="" and="" any="" appointment="" appointment.="" at="" bold)="" breast="" bus,="" calendar,="" can="" cancer="" care="" concerns="" decision="" decision.="" delay.="" do="" doctor="" down="" encourage="" example,="" experiences="" explore="" family="" for="" friend="" friends="" from="" get="" getting="" has="" help="" her="" if="" in="" information="" is="" long="" loved="" make="" making="" mammograms="" mammograms.="" mammography?="" member="" members="" need="" needed="" neighbors,="" next="" next-manmogram?="" of="" off="" on="" ones,="" options="" options:="" or="" other="" others?="" please="" putting="" questions="" read="" remind="" ride="" she="" so="" soon.<="" support="" take="" taking="" talk="" taxi="" th="" that="" the="" their="" think="" think?="" thinking="" this="" time="" to="" try="" whatever="" with="" write="" writing="" yes,="" you="" your="" —="" •=""><th>Ask her if there are any questions or concerns in addition to what you have already discussed that you can address for her. (This is particularly important for women in contemplation, precontemplation, relapse and relapse risk)</th><th>concerns that I can answer that will help you move from <thinking not="" thinking=""> about</thinking></th></your> | Ask her if there are any questions or concerns in addition to what you have already discussed that you can address for her. (This is particularly important for women in contemplation, precontemplation, relapse and relapse risk) | concerns that I can answer that will help you move from <thinking not="" thinking=""> about</thinking> | |
| If NO, she does not have questions: IF THE WOMAN IS STILL UNDECIDED, ASK if she needs additional information, advice, etc to make her decision. ENCOURAGE her to get her need(s) met so that she can decide on a screening schedule that works for her. Information about breast cancer and mammography? − If yes, encourage her to call the CIS at 1-800-4-CANCER (websites: http://www.nci.nih.gov or http://www.cancer.org). Advice from your doctor? − If yes, encourage her to write down any questions and/or concerns she has and to talk with her doctor about mammograms at her next appointment. Support from others? − If yes, encourage her to talk with friends or family members about their experiences getting mammograms. Time to think? − If yes, encourage her to explore her options: writing her appointment on a calendar, taking a taxi or bus, getting a ride from family members or neighbors, getting a friend or other family member to take care of loved ones, or whatever is needed for her to take action. Please try to get the help you need so you can take action and make a decision soon. | • If YES, she has questions: | background information (at the end of the protocol). Then proceed to the section below if | |
| Is there anything specific that you need before you can definitely plan on getting your/your next> mammogram? For example, do you need (can read options in bold) Information about breast cancer and mammography? - If yes, encourage her to call the CIS at I-800-4-CANCER (websites: http://www.nci.nih.gov or http://www.cancer.org). Advice from your doctor? - If yes, encourage her to write down any questions and/or concerns she has and to talk with her doctor about mammograms at her next appointment. Support from others? - If yes, encourage her to talk with friends or family members about their experiences getting mammograms. Time to think? - If yes, encourage her to explore her options: writing her appointment on a calendar, taking a taxi or bus, getting a ride from family members or neighbors, getting a friend or other family member to take care of loved ones, or whatever is needed for her to take action. Please try to get the help you need so you can take action and make a decision soon. | ISNO she does not have questions. | • Proceed to the section below or GO TO the "Next Steps" section. | |
| Support from others? – If yes, encourage her to talk with friends or family members about their experiences getting mammograms. Time to think? – If yes, encourage her to talk with friends or family members or neighbors, getting a friend or other family member to take care of loved ones, or whatever is needed for her to take action. Please try to get the her to get ber need(s) met so that she can decide on a screening schedule that works for her. Support from others? – If yes, encourage her to write down any questions and/or concerns she has and to talk with her doctor about mammograms at her next appointment. Support from others? – If yes, encourage her to talk with friends or family members about their experiences getting mammograms. Time to think? – If yes, encourage her to make time for making this decision. Remind her that putting off thinking or taking a long time to think is a decision to delay. Help from others? – If yes, encourage her to explore her options: writing her appointment on a calendar, taking a taxi or bus, getting a ride from family members or neighbors, getting a friend or other family member to take care of loved ones, or whatever is needed for her to take action. Please try to get the help you need so you can take action and make a decision soon. | | ► Is there anything specific that you need before you can definitely plan on getting | |
| the CIS at 1-800-4-CANCER (websites: http://www.nci.nih.gov or http://www.nci.nih.gov< | additional information, advice, etc to make her decision. | | |
| concerns she has and to talk with her doctor about mammograms at her next appointment. Support from others? – If yes, encourage her to talk with friends or family members about their experiences getting mammograms. Time to think? – If yes, encourage her to make time for making this decision. Remind her that putting off thinking or taking a long time to think is a decision to delay. Help from others? – If yes, encourage her to explore her options: writing her appointment on a calendar, taking a taxi or bus, getting a ride from family members or neighbors, getting a friend or other family member to take care of loved ones, or whatever is needed for her to take action. Please try to get the help you need so you can take action and make a decision soon. | ENCOURAGE her to get her need(s) met so that she can decide on a screening schedule that works for her. | the CIS at 1-800-4-CANCER (websites: http://www.nci.nih.gov or http://www.cancernet.nci.nih.gov) or ACS at 1-800-ACS-2345 (website: | |
| about their experiences getting mammograms. Time to think? – If yes, encourage her to make time for making this decision. Remind her that putting off thinking or taking a long time to think is a decision to delay. Help from others? – If yes, encourage her to explore her options: writing her appointment on a calendar, taking a taxi or bus, getting a ride from family members or neighbors, getting a friend or other family member to take care of loved ones, or whatever is needed for her to take action Please try to get the help you need so you can take action and make a decision soon. | | concerns she has and to talk with her doctor about mammograms at her next | |
| her that putting off thinking or taking a long time to think is a decision to delay. Help from others? – If yes, encourage her to explore her options: writing her appointment on a calendar, taking a taxi or bus, getting a ride from family members or neighbors, getting a friend or other family member to take care of loved ones, or whatever is needed for her to take action Please try to get the help you need so you can take action and make a decision soon. | | | |
| appointment on a calendar, taking a taxi or bus, getting a ride from family members or neighbors, getting a friend or other family member to take care of loved ones, or whatever is needed for her to take action Please try to get the help you need so you can take action and make a decision soon. | | · · · · · · · · · · · · · · · · · · · | |
| | | appointment on a calendar, taking a taxi or bus, getting a ride from family members or neighbors, getting a friend or other family member to take care of loved ones, or | |
| Proceed to the next part of the protocol below. | | Please try to get the help you need so you can take action and make a decision soon. | |
| | | Proceed to the next part of the protocol below. | |

For women who are vague or don't know what they need, or who have just put off making a decision, provide a summary of things to do/think about in making a decision.

Otherwise, GO TO the "Next Steps" section.

• If a BC/BS member, add:

Since you are not sure about what you need to make your decision, here are some things to think about:

- 1. Think about your reasons to get or not get a mammogram. If you look at the article, **Answering Your Questions About Mammograms**, you can see what questions or concerns you had that were keeping you from getting a mammogram when you talked with us. Read over and think about the answers to your questions.
- 2. Write down any other questions you have about breast cancer and mammography.
- 3. Talk with your doctor about:
 - Your breast cancer risk
 - Your questions or concerns
 - Any roadblocks you have to screening
- 4. Be sure to weigh any concerns you have about mammography against the benefits. And remember, mammograms may reduce your chances of dying from breast cancer by as much as 30%.

Hopefully, as you think through this information and talk with your doctor, your decision will be easier.

• And remember, Blue Cross and Blue Shield of NC doctors advise their women patients who are age 50 and older to get mammograms every year.

Then GO TO the "Next Steps" section.

NEXT STEPS

| Next Steps | |
|---|---|
| Counselor Guidelines | Suggested Counselor Responses |
| Determine if the woman has any questions about the next | |
| steps. | ➤ Do you have any questions about what you should do next? For example (How to get a doctor's order, schedule the mammogram, select a new participating provider, etc.) |
| • IF NO, and in any stage EXCEPT precontemplation or relapse: | • Great. I'm glad you are all set to make your next appointment/take the next step. Then GO TO the "Closing" section. |
| • IF NO, and in PRECONTEMPLATION or RELAPSE: | • I'd like to encourage you to take a step towards getting a mammogram – Please at least think more about mammograms and when you might start being screened regularly. Also, be sure to talk with your doctor about them. <i>Then GO TO</i> "Closing" section. |
| IF YES, address any questions using the information provided below. | • Use the information provided below to address any questions. Then GO TO the "Closing" section. |



IF A BC/BS MEMBER:

• If the woman needs to get a doctors order, but has not had a check up in the last year:

• If the woman needs to get a doctor's order and she has had a check up in the last year:

IF NOT A BC/BS MEMBER:

- If the woman has not had a check up in the last year:
- If the woman has had a check up in the last year:

- Call your doctor for a check-up and breast exam. At your appointment, ask for a doctor's order for your mammogram and have your doctor recommend a Blue Cross and Blue Shield mammography provider. You can also use your Blue Cross and Blue Shield Directory of Providers or call the customer service department to find out which mammography facilities near you participate in their network. Find out if you or your doctor's office need to make the appointment for your mammogram. If you need to do it, be sure to do it right away so you don't forget. Provide the appropriate customer service number to the participant.
- Call your doctor for a doctor's order for your mammogram. Ask your doctor if he/she can recommend a Blue Cross and Blue Shield mammography provider. Or, once you have your doctor's order, you can use your Blue Cross and Blue Shield Directory of Providers or call the customer service department to find a participating mammography facility near you. Then make your appointment for your mammogram. Provide the appropriate customer service number to the participant.
- See your doctor for a check-up and breast exam. At your appointment, get a referral for your mammogram. Ask your doctor to recommend a mammography provider who participates in your insurance plan. Then make your appointment for your mammogram.
- Call your doctor for a referral for your mammogram. Ask your doctor to recommend a mammography facility near you that participates in your insurance plan. Then make your appointment for your mammogram.

| | , |
|---|--|
| If the woman needs help scheduling her appointment and is a Blue Cross and Blue Shield member: | • If you are unsure about the procedure for scheduling your appointment, please call your doctor's office or the Blue Cross and Blue Shield customer service department to find out the best method. Some doctor's offices will schedule the appointment for you and others require you to call the mammography facility yourself to make the appointment. If you have to call yourself to make your appointment, be sure to call a few weeks in advance. Some facilities have a waiting list. Provide the appropriate customer service number to the participant. |
| If the woman needs help scheduling her appointment and is NOT a Blue Cross and Blue Shield member: | • If you are unsure about the procedure for scheduling your appointment, please call your doctor's office to find out the best method. Some doctor's offices will schedule the appointment for you and others require you to call the mammography facility yourself to make the appointment. If you have to call to make your appointment, be sure to call a few weeks in advance. Some facilities have a waiting list. Also, make sure the mammography facility participates in your insurance plan so that your mammogram will be covered. |
| If the woman needs to select a new mammography facility and is a Blue Cross and Blue Shield member: | • Talk with your doctor or call the Blue Cross and Blue Shield customer service department to find out about other facilities in your area that are participating mammography providers. You can also look at your Directory of Providers. Then you can make your appointment with the new facility. Be sure to ask about directions to the new site and the hours of operation. <i>Provide the appropriate customer service number to the participant</i> . |
| • If the woman needs to select a new mammography facility and is NOT a Blue Cross and Blue Shield member: | • Talk with your doctor or call your insurance company to find out other facilities in your area that participate in your insurance plan. That way, your mammogram will be covered. Then you can make your appointment with the new facility. Be sure to ask about directions to the new site and the hours of operation. |
| If the woman needs information on how to prepare for her | There are several things you can do to prepare for your mammography appointment. |
| mammography appointment: | Wear pants or a skirt to your appointment. That way, you only have to take off your shirt or blouse for the exam. Do not wear deodorant or a necklace to your appointment. They can affect the quality of your mammogram. |
| | • Allow adequate time for your appointment. The mammogram itself will take about 30 minutes. You also need to factor in travel time to and from the facility. |
| | • If necessary, ask a friend or family member to remind you of your appointment, to give you a ride or to watch loved ones while you are away. |



| Closing/Summary | |
|---|---|
| Counselor Guidelines | Suggested Counselor Responses |
| CLOSING: SUMMARY: Focus as much as possible on specific behaviors. | We are now just about finished with the call. Before we hang up, are there any other concerns or questions I can answer for you? If YES, address any questions, concerns and/or barriers. If NO, continue by summarizing the woman's "next steps" or planned action: |
| | Don't forget now to(call your doctor and discuss mammography, ask a friend/relative for a ride to a mammography facility, make an appointment for a mammogram, etc). |
| | Thank you for taking the time to talk about this important topic. |
| | This is the last call you will receive from me. You may receive a call within 2-3 days to get your impression of this discussion. This call will only last 1-2 minutes. We will then call you one last time a year from now for a final 20 minute survey. Thank you again. |



Resource Phone Numbers

Blue Cross and Blue Shield of NC office and number

• Personal Care Plan

1-800-227-3727 (8:00 a.m. – 4:30 p.m., Monday – Friday)

Personal Health Advisor: 1-800-999-1629, 24 hours a day, 7 days a week.

• PCP State Employees:

1-800-422-2717 (8:00 a.m. – 4:30 p.m., Monday – Friday)

• PCP Federal Employees Health Benefit Plan: 1-800-222-4739 (8:00 a.m. – 4:30 p.m., Monday – Friday)

• MedPoint (POS)

1-800-258-0004 (8:00 a.m. – 4:30 p.m., Monday – Friday)

Personal Health Advisor: 1-800-999-1657, 24 hours a day, 7 days a week.

• PPO Select (Copay)

1-800-437-7458 (8:00 a.m. – 4:30 p.m., Monday – Friday)

Personal Health Advisor: 1-800-999-1652, 24 hours a day, 7 days a week)

• Costwise State EHP

1-800-422-4658 (8:00 a.m. – 4:30 p.m.

Thank her before closing.

Other Resources

- Women can also consult the Blue Cross and Blue Shield of NC Directory of Providers to see which primary medical doctors and mammography providers (radiologists) in their area participate in the Blue Cross and Blue Shield network.
- For additional information on cancer, women can call the Cancer Information Service at 1-800-4-CANCER from 9:00 a.m. to 4:30 p.m.

| Counseling Guidelines | Suggested Counselor Response |
|---|---|
| Other Closings C2 Wrong Number | I'm sorry to have bothered you. I must have dialed the wrong number. Can I verify the number? I was trying to reach |
| C3 Unavailable, Call Back Later (CB) | When would be a good time to call? Record date and time on call record. |
| C4 Inconvenient Time to Talk, Call Back Later | Sorry to have caught you at a bad time. I would be happy to call back. When would be a good time for me to call, within the next day or two? |
| C5 Refusal (REF) | Is there another time I could call that would be more convenient for you? We've prepared some information especially for you and it should only take 5-10 minutes. If so, reschedule her for another date and time. If not, thank her for her time. |
| C6 Out of Local Area | N/A |
| C7 Male | I'm sorry to have troubled you. I called to speak with a woman about the importance of breast cancer screening. |
| C8 Wrong Age, Woman Under Age 50 | N/A - No women under age 50 in sample |
| C9 Deceased | I am very sorry to have troubled you. Please excuse my call. |
| C10 Double Mastectomy | I'm very sorry to hear that. I was calling to talk about the importance of breast cancer screening. We would not want to interfere with any advice your doctor gives you about breast screening. |
| C11 Current Life Threatening Illness | I'm very sorry to hear that. I apologize for bothering you. |

HELP! SUGGESTIONS FOR WHAT TO DO WHEN YOU'RE STUCK

- If unsure of technical question, use the provided response:
- If unsure of the answer to a technical cancer-related question, refer the woman to the CIS:
- Use questions selectively:

• Use messages that might arouse more concern:

- Although I am a trained health advisor, I am not a (doctor/cancer researcher/statistician). I will check on <the woman's question> and call you back with that information. When would be convenient for me to call back? (Record date and time and file for call back.)
- Although I am a trained health advisor, I am not a doctor. If you call the Cancer Information Service at 1-800-4-CANCER, they may be able to answer that question for you. Or you may want to ask your primary medical doctor.
- Have you ever thought about that? **OR**
- Have you ever thought about things that way? **OR**

Turn a factual statement into a question, e.g., Did you know that most breast cancer cases occur in women 50 and older? **OR**

Did you know that 1 out of every 8 women will get breast cancer sometime during their lifetime?

• Mammograms find the greatest number of breast cancers that have not yet spread beyond the breast and they often find them 1 and 1/2 to 2 years before there are any symptoms. Having regular mammograms and a breast examination by your doctor every year are the best ways to find breast cancer early---before it has a chance to spread.




| General Questions about Mammography/Breast Cancer So | praaning |
|--|--|
| | |
| Use the information below to answer questions women have | |
| that are not part of specific sections of the newsletter. Once | |
| the question(s) has/have been addressed, return to the place | |
| you were previously in the protocol or go to the next section | |
| of the protocol. | |
| "What is a mammogram?" | A mammogram is an x-ray of the breast. The x-ray itself is taken by a technologist who has special training in doing mammograms. Usually, two pictures are taken of each breast – one from the top and one from the side. After the x-rays are developed, they are read by a doctor (a radiologist) whose specialty is reading x-rays and the results are sent to your regular doctor or health care organization. How you will find out the results of your mammogram will depend upon the facility and your doctor. Be sure to ask your doctor or the place where you have your mammogram about how you will find out your results. |
| (ATT | |
| "How is a mammogram done?" | A mammography technologist, who is a woman, will ask you to take everything off from the waist up and to put on a hospital gown that opens in the front. Then she will take you into the room for your mammogram. At first, you will stand next to the mammography machine and the technologist will place your breast between two plastic plates, which will be pressed together to flatten your breast as much as possible. Although this may be a little uncomfortable, the squeeze (compression) usually lasts for only about 2 minutes. It's needed to get a picture of as much of the breast as possible with as little radiation as possible. |
| | A total of 4 x-ray pictures will be made, two of each breast – one from the top to the bottom of the breast and the other from the sides of the breast. After the technologist has finished taking your mammogram, she will ask you to wait while she develops and checks the films to make sure they came out well. Your mammogram will then be read by a radiologist, who is a doctor with specialized training in reading x-rays and mammograms. The results will be sent to your doctor. Ask the mammography facility how you will find out the results of your mammogram. |

| "How early can a mammogram find cancer?" | A mammogram can find cancer up to 1 and ½ to 2 years before you or your doctor |
|---|--|
| now carry can a mammogram and cancer. | can feel it. A mammogram can see the breast cancer when it is as small as the head on |
| | a straight pin. Usually neither you nor your doctor can feel the cancer during a breast |
| | |
| | exam until it's grown to the size of a pea. The earlier and smaller the breast cancer is |
| | when it's found, the greater the chances it can be cured. |
| Screening Guidelines if woman is age 40-49: | Cancer experts and medical organizations give different advice about mammography |
| | to women in their 40s. You may have heard conflicting information about when to be |
| | screened in the news media. But now the two largest cancer organizations, the |
| | National Cancer Institute and the American Cancer Society, agree that women who |
| | are 40-49 should get mammograms every one to two years. Blue Cross and Blue |
| | Shield of North Carolina doctors advise women in their 40s get mammograms every |
| | other year. |
| | |
| | Are you still confused about when to be screened? |
| | If she is still confused, identify what is confusing her and address those issues. Some |
| | possible responses are provided in the sections below and in the "Benefits and |
| | Problems of Mammography" sections. |
| Screening Guidelines for women aged 50-59: | Cancer experts and medical organizations all agree that women aged 50 and older |
| | should have mammograms every year. Regular mammograms with clinical breast |
| | exams are the best way to find breast cancer early in women your age. Blue Cross and |
| | Blue Shield of North Carolina doctors advise their woman patients age 50 and over to |
| | get mammograms every year. |
| Blue Cross and Blue Shield of NC Screening Guidelines | Blue Cross and Blue Shield of NC recommends the following mammography |
| | screening guidelines: |
| | • Women between the ages of 35 and 39 should obtain one baseline mammogram. |
| | • Women between the ages of 40 and 49 should obtain a screening mammogram |
| | every other year. |
| | • Women age 50 and over should obtain a screening mammogram every year. |
| | |
| | If you are considered to be at risk for breast cancer, more frequent mammograms will |
| | be covered by Blue Cross and Blue Shield of NC as recommended by your physician. |
| | If you have additional questions about your benefits, please call the customer service |
| | department. (Refer to the list of BC/BS numbers). |

How to get a mammogram in the BC/BS network if she has a primary medical doctor and is due for a check up:

If you need a mammogram, it is best make an appointment with your primary medical doctor to talk about it and get a clinical breast exam. Then you can get a doctor's order for your mammogram. Your doctor may recommend a participating mammography facility for you and schedule your appointment. Or, you may have to schedule your mammogram yourself. If you schedule the appointment yourself, make sure it is with a participating Blue Cross and Blue Shield of NC mammography provider. Check with your doctor on which way is best to set up your appointment.

You can check your Directory of Providers or call customer service to find out which radiologists or mammography facilities are participating Blue Cross and Blue Shield network providers. Refer to the BC/BS list of customer service numbers to provide the appropriate number to the subject.



Why has mammography had less impact (less benefit) for women in their 40s compared to women in their 50s?

• Fewer breast cancers in younger women:

Breasts change during menopause:

• Breast cancer may be different in younger women:

• May be delayed benefit of screening women in their 40s:

• Flaws in the breast cancer studies:

It is hard to say why mammography doesn't work as well for women in their 40s as women in their 50s. There are several factors that may influence the effect of mammography.

- There are fewer breast cancers in women in their 40s than in women 50 and over. So it's harder to find breast cancer in women in their 40s. (Studies show that as many as 2,000 women have to be screened every year in their 40s to save one woman's life from breast cancer. Since breast cancer is more common in women who are 50 and over, it is easier for mammography to find cancer and for us to see a direct benefit from mammography.)
- During the 40s, as women reach menopause, their breasts begin to change. They become more fatty. This is a slow change that does not happen overnight. On a mammogram, it is easier to find cancer in more fatty breasts. Since more women who are 50 and over have been through menopause then women under 50, mammography works better on older women whose breasts are more fatty.
- Breast cancer may be different in younger women than older women. This may be due to a difference in cancer biology. Breast cancers in younger women seem to grow faster. This means that women in their 40s might have to be screened more often to show a benefit.
- A recent analysis of the seven mammography studies showed that the longer a study lasted, the more likely it was to show a benefit of mammography screening. This means that the value of mammography for saving the lives of women who are screened in their 40s might not show up until the women are in their 50s. So it's harder for us to see the benefit of mammography for women in their 40s right away.
- Some researchers have raised questions about the quality of some of the breast cancer studies. They say flaws in the studies could have affected the results so that they don't show much benefit for women in their 40s.
- Are you still unclear about why mammography does not seem to work as well in women in their 40s?

How to get a mammogram in the BC/BS network if she Since you have had a check up recently, you can call your doctor's office to get a has recently had a check up: doctor's order for your mammogram. Or, you may be able to call and schedule an appointment for a mammogram directly with a radiologist who is a participating Blue Cross and Blue Shield of NC mammography provider, without the doctor's order. Some radiologists prefer that you have a doctor's order from your regular doctor before they'll do the mammogram. You should check with the mammography provider you select about whether you need a doctor's order or not. You can check your Directory of Providers or call the customer service department to find out which radiologists or mammography facilities are participating Blue Cross and Blue Shield network providers. Refer to the BC/BS list of customer service numbers to provide the appropriate number to the subject. Since you don't have a primary medical doctor, you can call and schedule an How to get a mammogram in BC/BS system if she doesn't have a primary medical doctor. appointment for a mammogram directly with a radiologist who is a participating Blue Cross and Blue Shield of NC mammography provider, without a doctor's order. However, some radiologists prefer that you have a doctor's order from your regular doctor before they'll do the mammogram. If you decide to get a mammogram without getting a doctor's order, be sure to see if the radiologist will do the mammogram without a doctor's order. You may want to select a primary medical doctor who participates in the Blue Cross and Blue Shield of NC network. That way, you can have a clinical breast exam, get a doctor's order and then see the radiologist. You can check your Directory of Providers or call the customer service department to find out which radiologists or mammography facilities are participating Blue Cross and Blue Shield mammography providers. Refer to the BC/BS list of customer service numbers to provide the appropriate number to the subject.

| "Do breast implants affect your mammogram/how your mammogram is done?" | If you have breast implants, your mammogram will be done a little differently. It's important to tell the technologist and radiologist about your implants before your mammogram to make sure the staff is experienced in x-raying patients with implants. Because silicone implants are not transparent on x-ray, they can block a clear view of the tissues behind them, especially if the implant has been placed in front of the chest muscles. Experienced technologists and radiologists know how to compress the breasts to keep from rupturing the implant. They can also use special techniques to find any abnormalities or problems. They may slide the implant backwards towards the chest wall or pull the breast tissue over and in front of the implant. Sometimes interpreting the mammogram can be more difficult, especially if scar tissue has formed around the implant or if silicone has leaked into nearby breast tissue. |
|--|---|
| "I had a cyst removed a few years ago. How would that affect a mammogram?" | A cyst is a fluid-filled sac. Usually, cysts are removed using a procedure called fine needle aspiration. A very thin needle and syringe are used to draw the fluid out of the cyst. Removing the fluid causes the cyst to collapse and the lump to disappear. Aspiration of the fluid may cause a bruise in the breast tissue. The bruise may interfere with the accuracy of any subsequent mammograms for about a week after the procedure. If a mammogram or ultrasound is needed soon after the aspiration, it is best to wait at least two weeks. Since most cysts go away after aspiration, they do not affect the quality of later mammograms. If the cyst comes back or is found to be solid instead of filled with fluid, more tests may be done to rule out breast cancer. |
| "Can mammograms be done on men?" | Because breast cancer in men is rare, mammograms are not used as a screening method in men. Mammograms in men are mainly done to diagnose a problem because of some abnormality or lump. Often a biopsy is done in addition to or in place of a mammogram for diagnosis. |
| "You did not talk about BSE as a way to find breast cancer./What about BSE?" | Examining your breasts yourself is important because it will help you to know what is normal for you. But mammograms can find most breast cancers about 1 and ½ to 2 years before you can feel a lump. A mammogram can see the breast cancer when it is as small as the head on a straight pin; a breast self exam can't usually feel the cancer until it's grown to the size of a pea. The smaller the breast cancer is when it's found, the greater the chances it can be cured. You need to have regular mammograms, a yearly breast exam by a trained health care provider and a monthly breast self exam to protect yourself against breast cancer. If you don't know how to do a breast self exam, talk with your doctor about it. |

| Questions about how to do a BSE: | Your doctor or nurse should be able to give you some information about how to do |
|----------------------------------|---|
| | breast self exams. You also can get information (brochures, etc.) on how to do breast |
| | exams from organizations such as the American Cancer Society (1-800-ACS-2345) or |
| | the Cancer Information Service (1-800-4-CANCER). |

| Questions About PRISM Project | | |
|--|--|-----|
| "How did you get my name/how did you choose me?" | The PRISM project is a collaboration of the Duke University Medical Center and | |
| | Blue Cross and Blue Shield of North Carolina. Approximately 1,300 women members | |
| | of Blue Cross and Blue Shield were identified and asked to be in the study. You we | ere |
| | chosen at random from the Blue Cross and Blue Shield patient list. Any informatio | n |
| | you provide is confidential and will not be shared with anyone. | |
| "What is the PRISM Project?" | The PRISM Project is a collaboration of the Duke University Medical Center and | |
| | Blue Cross and Blue Shield of North Carolina. The goal of the project is to help | |
| | women make informed decisions about mammography. The project is funded by a | |
| | grant of the National Institutes of Health, National Cancer Institute. | |
| "What does PRISM stand for?" | PRISM stands for "personally relevant information about screening mammograph | y." |



| General Questions Breast Cancer and/or Risk | |
|---|---|
| Counselor Guidelines | Suggested Counselor Responses |
| Use the information below to answer questions women have | |
| that are not part of specific sections of the newsletter. Once | |
| the question(s) has been addressed, return to the place you | |
| were previously in the protocol or go to the next section of | |
| the protocol. | |
| "What is breast cancer?" | Breast cancer is the uncontrolled growth and spread of abnormal cells in the breast. |
| | After skin cancer, it is the most common cancer among women. In 1998, about |
| | 178,700 women will be diagnosed with breast cancer. |
| "How many women get breast cancer?" | In 1998, an estimated 178,700 women will be diagnosed with breast cancer. |
| "How many women die from breast cancer?" | In 1998, an estimated 43,500 women will die from breast cancer. |
| "Who gets breast cancer?" | Breast cancer is most common among women – especially women who are age 50 or |
| | older. Some men do get breast cancer although it is fairly rare. |
| "What does it mean to be "at risk" for breast cancer?" | Risk is the chance that something will happen during a specific period of time. |
| | You've heard the word used when people talk about common things like the weather |
| | or the stock market. We take risks all the time such as when we cross a busy street or |
| | forget to put on a seat belt. When we speak of your "risk" of getting breast cancer, we |
| | are talking about the chance that you will get it. Certain things or "factors" – called |
| | risk factors – can increase your chance of getting breast cancer. |
| "How do I get more information about family history of | To get more information about family history and breast cancer risk, you can call 1- |
| breast cancer?/Increased risk due to family history?" | 800-4-CANCER. Trained information specialists can answer your questions in more |
| | detail and may be able to send you some written information as well. |
| If the woman has a strong family history of breast cancer | |
| and wants to get genetic testing, tell her to call Kimberly | Also, be sure to talk with your primary medical doctor. He or she knows your health |
| Carson (681-4762) to find out if she is eligible for a study on | history best and can help you decide how to best take care of your health. |
| genetic testing and breast cancer. | |
| | |
| (To determine if a woman has a strong family history for | |
| Project 3 of the SPORE, check the eligibility criteria.) | |

| I | |
|--|--|
| | Anything that raises the chance of getting a disease or condition is called a risk factor. For example, a woman who has a family history of breast cancer has a greater chance |
| | of getting breast cancer than a woman who does not. Family history is a "risk factor" |
| | for breast cancer. |
| What factors are being studied that may prevent breast | A recent study funded by the National Cancer Institute has found that a drug called |
| | Tamoxifen reduces the risk for developing breast cancer among women who are at |
| | high risk for the disease. Healthy women who had never had breast cancer but were at |
| | increased risk for the disease took part in the study. The study showed that taking |
| | Tamoxifen cut cancer rates almost in half (45%) among women who took the drug |
| | compared to those who did not. Tamoxifen has not been studied in women who have |
| | an average or low risk for breast cancer. On September 2, 1998, the FDA approved |
| | the use of Tamoxifen to help reduce the risk of developing breast cancer. |
| | |
| | Although Tamoxifen reduces the chance of developing breast cancer in high risk |
| | women, it also has some serious side effects, such as an increased chance of getting |
| | uterine cancer and blood clots. For these reasons, Tamoxifen is not for everyone. |
| | Women interested in taking the drug are advised to talk with their doctors about it. |
| | |
| | Cancer researchers are also studying other drugs to see if they prevent breast cancer; |
| | one of these is called Raloxifene. Raloxifene helps prevent osteoporosis and may help |
| | prevent breast cancer. In addition to drugs, cancer researchers are studying the |
| | potential role of breast feeding, eating a low fat diet, and exercising to see if they |
| | might prevent or lower the chances of getting breast cancer. So far, the studies are not |
| | conclusive. |


"Does _____ help prevent me from getting breast cancer /make my chances of getting breast cancer lower?"

At this time, only a drug called Tamoxifen has been shown to reduce the risk for developing breast cancer. A recent study, funded by the National Cancer Institute, found that Tamoxifen cut cancer rates almost in half (45%) among women who took the drug compared to those who did not. Healthy women who had never had breast cancer but were at increased risk for the disease took part in the study. Tamoxifen has not been studied in women who are at average or low risk for breast cancer. On September 2, 1998, the FDA approved the use of Tamoxifen to help reduce the risk of developing breast cancer.

Although Tamoxifen reduces the chance of developing breast cancer in high risk women, it has some serious side effects, such as an increased chance of getting uterine cancer and blood clots. For these reasons, Tamoxifen is not for everyone. Women interested in taking the drug are advised to talk with their doctors about it.

Cancer researchers are also studying other drugs to see if they prevent breast cancer; one of these is called raloxifene. They are also studying things like breast feeding, eating a low fat diet, and exercising to see if they might prevent or lower the chances of getting breast cancer. So far, the studies are not conclusive. That is why getting regular mammograms is so important. Mammograms can find breast cancer early, when there is the best chance for a cure.

If you would like to know the latest information about how _____ affects your breast cancer risk, please call the Cancer Information Service at 1-800-4-CANCER.



| X m 42 2 N 617 | Tri m in in it is a second of the second of | | |
|---|---|--|--|
| Is Tamoxifen for all women?/Can anyone take | Using Tamoxifen to reduce the risk for breast cancer has been studied only among | | |
| Tamoxifen? | women who are at high risk for developing it. It has not been studied among women | | |
| | who have a low or average risk for breast cancer. Also, Tamoxifen can have serious | | |
| | side effects. For example, it can increase the chance of getting uterine cancer and | | |
| | blood clots. So, at this point, it is not for use by all women. If you think that you may | | |
| | be at high risk for breast cancer and may want to take the drug, please talk with your | | |
| | doctor. You and your doctor can decide if it a good choice for you. | | |
| TY 1 71 '6Y 1'1 '1 1 1 11 4 1' | | | |
| How do I know if I am high risk and should be taking | The major risk factors for breast cancer include: | | |
| Tamoxifen? | □ having had a previous breast cancer; | | |
| | □ having a gene alteration (such as BRCA1 or BRCA2) that makes the chance more | | |
| | likely; | | |
| | □ having family members with breast cancer, especially if their breast cancer was | | |
| | diagnosed when they were younger than age 50; | | |
| | having two or more breast biopsies that did not show cancer (benign); | | |
| | having a lot dense breast tissue that makes it harder for the doctor to read the | | |
| | mammogram; | | |
| | | | |
| | | | |
| | having a first baby after age 30. | | |
| | | | |
| If the woman has a strong family history of breast cancer | Since you have several/many of the risk factors I just mentioned, you may be at | | |
| and many of the above factors, say: | higher risk for breast cancer. Please talk with your doctor about your risk. That way, | | |
| | you and your doctor can decide together if Tamoxifen is appropriate for you. | | |
| | | | |
| If the woman does not have many of the factors above | Since you do not have many of the risk factors that I just mentioned, your risk is | | |
| (especially family history), say: | probably average. Keep in mind that we do not know for sure who will get breast | | |
| (copecinity mining motory), say, | cancer and who will not. If you are still concerned about your breast cancer risk, | | |
| | please talk with your doctor. He or she knows your health history best and is the best | | |
| | | | |
| | person to advise you. | | |
| How likely is it that I have one of the breast cancer | Only a small percentage of breast cancers are the result of a genetic change that is | | |
| genes? | inherited or passed down in families. Only 5-10% of breast cancer are inherited. If | | |
| | you have a strong family history of breast cancer and are concerned that you may | | |
| | have one of the breast cancer genes, please talk with your doctor. | | |
| | | | |

| Is having a family history of breast cancer the same as having BRCA1 and BRCA2 mutation? | The role that family history plays in contributing to breast cancer is still somewhat unclear. Experts think that about 10-15% of breast cancer cases are due to family |
|--|---|
| | history. But only about 5% of breast cancer cases are caused by genetic mutations such as BRCA1 and BRCA2. Most cancers are not inherited. |
| | Women who have a family history of breast cancer are at somewhat higher risk of getting it themselves. A woman's chances are higher if her mother and/or sisters had breast cancer at a young age (less than 50) or in both breasts. The more family members a woman has with breast cancer, the greater her own risk. The only way a woman can know if she has a BRCA1 or BRCA2 mutation is to have a special blood test. |
| What are BRCA1 and BRCA2? | BRCA1 and BRCA2 are genes. Genes consist of DNA and carry instructions for a person's body to function properly. BRCA1 and BRCA2 genes can be altered in a way that increases the chance that a woman will develop breast cancer, and possibly other cancers, including ovarian cancer. BRCA1 and BRCA2 genes are inherited from one's parents at birth. Researchers estimate that more than half of the women who have a BRCA1 alteration will be diagnosed with breast cancer by age 50 and more than 85% will have a diagnosis of breast cancer by age 70. |
| I have several family members with breast cancer. Do I | Some families have a gene alteration that plays a role in getting breast cancer. |
| have BRCA1 or BRCA2? | Doctors now can do a blood test to look for changes in genes that can increase the |
| | chance of getting breast cancer. But it's important to understand that, with the |
| | information we now know, only about 5% of breast cancers are due to these genetic |
| | changes. Since you have several family members with breast cancer, I can understand |
| | your concern about having a BRCA1 or BRCA2 mutation. Please talk with your doctor about your breast cancer risk and whether being tested for these genes would |
| | be right for you. |
| | 00 11511t 101 Jun. |

| What does "average" mean?/ What is an "average | A woman has an average chance of getting breast cancer if she has none of the major |
|--|---|
| woman" mean? | risk factors for the disease. (An example of a major risk factor is a strong family |
| Woman mean. | history of breast cancer.) |
| The average woman's lifetime risk of getting breast | The average woman's lifetime risk of getting breast cancer is one in eight or about |
| cancer | 13%. This means that at birth, a baby girl has a one in eight or 13% chance of getting |
| | breast cancer during her lifetime. In this case, a lifetime is said to be from birth to age |
| | 95. So basically, from the time an average woman is born until her death at age 95 or |
| | older, her chance of getting breast cancer is about one in eight or about 13%. But her |
| | chance of getting breast cancer at any given age is actually less than her chance of |
| | getting breast cancer over her entire life. So this number of one in eight (or 13%) can |
| | be misleading. |
| Will my risk ever be higher than 13%? | It is possible for your lifetime chance of getting breast cancer to be higher than 13%. |
| | Thirteen percent is an average woman's lifetime chance of getting breast cancer. If |
| | you have many risk factors, your lifetime chance of getting breast cancer could be |
| | higher than 13%. |
| The average woman's chance of getting breast cancer at | For most women, the chance of getting breast cancer at a given age is much smaller |
| current age (group) | than the average lifetime risk of one in eight or about 13%. This is partly because the |
| | chance of getting breast cancer varies by age. The older a woman is, the greater her |
| | chance of getting breast cancer. |
| | |
| | The average 50 year old woman has less than a 3% chance of getting breast cancer in |
| | the next 10 years. A 3% chance is much smaller than the 13% lifetime chance of |
| | getting breast cancer. (If the woman wants to know the percent chance of getting |
| | breast cancer at a younger or older age, refer to the chart by Black.) |
| The average woman's chance of getting breast cancer | Many women worry more about their chances of getting breast cancer than other |
| compared to other common diseases | common diseases. But for the average woman, the lifetime chances of getting other |
| | diseases, such as heart disease, are often higher than her chance of getting breast |
| | cancer. For example, the chance that an average women will get heart disease is four |
| | out of eight compared to one out of eight for breast cancer. The lifetime chance of |
| | getting diabetes is about three in eight. (Refer to the booklet for all the diseases |
| | compared to breast cancer and their corresponding risks.) |

| The average woman | 's chance | of dying | of breast cancer |
|-------------------|-----------|----------|------------------|
| | | | |

Women have a greater chance of **getting** breast cancer than they do of **dying** from it. This is because many women are either cured of breast cancer or they live a long time with it.

An average 50 year old woman has less than a 4% chance of dying of breast cancer during her lifetime. This is much less than the 13% chance she has of getting breast cancer. (If the woman wants to know the percent chance of dying from breast cancer at a younger or older age, refer to the chart by Black.)




| Questions About Decisional Balance/Cons | | |
|---|---|--|
| Counselor Guidelines | Suggested Counselor Responses | |
| IF NEEDED, Address cons/misperceptions, using the | Before addressing any cons, check to make sure you have not already responded to | |
| information below | the "con(s)" as a barrier earlier in the call. | |
| | The "cons" and barriers that overlap are: confusion re: guidelines (7), cost (8), not necessary due to age (35), one past mammogram is enough (36), Pain/discomfort (37), worried re: abnormal result (46), and no symptoms or problems with breast (33). If you have not responded to the barrier(s) previously, refer to the appropriate "con(s)" response(s). | |



| Responses for "Cons" addressed in the "What You May Not Know About Mammograms" Article | |
|--|--|
| Counseling Guidelines | Suggested Counselor Responses |
| CON: HAVING MAMMOGRAMS CAUSES A LOT OF WORRY OR ANXIETY ABOUT BREAST CANCER. | For some women, thinking about having a mammogram reminds them about the chance that they could get breast cancer some time and that is very upsettingso |
| Use barrier response #47: Worried about Having a Mammogram | upsetting that it makes it hard for them to do what they need to do to stop worrying have the mammogram. |
| | One woman said she felt calmer and more in control after having a mammogram. She said she couldn't decide never to get breast cancer, but she could try to beat it if she did get it. A mammogram can find breast cancer 1 and ½ to 2 years before it can be felt, and that means a big head start on treating it. Remember, breast cancer that is found early has the best chance of being cured. |
| | Some women find it makes them feel less nervous if they take a friend to their appointment. Another thing that might make you feel better is to talk with your doctor about having a mammogram. |
| | You might also want to call the Cancer Information Service at 1-800-4-CANCER and talk with one of their counselors about mammography. They talk with many women like yourself who are nervous about having a mammogram. |



| Counseling Guidelines | Suggested Counselor Responses |
|---|---|
| CON: ASSUMING YOUR CURRENT INSURANCE | |
| COVERAGE AND FINANCIAL STATUS, THE COST | |
| OF A MAMMOGRAM WOULD CAUSE YOU TO HESITATE ABOUT GETTING ONE. | |
| HESITATE ABOUT GETTING ONE. | |
| Use barrier response # 8: Cost | |
| If Blue Cross and Blue Shield members: | Blue Cross and Blue Shield of NC pays for your mammogram every year. Cost |
| | should not stand in the way of protecting your health. |
| If Non-Blue Cross and Blue Shield members: | ➤ Do you have commercial insurance? |
| • If yes: | • The state law of N.C. mandates that all carriers, except in companies that are self- |
| | insured, cover mammograms. You should contact your health insurance company to ask about your coverage for a mammogram. |
| | to ask about your coverage for a manimogram. |
| . If we | • In every county in NC, women can get free or low cost mammograms through the |
| • If no: | breast and cervical cancer screening program at the health department, depending |
| | on their income and age. Call the Cancer Information Service at 1-800-4- |
| | CANCER to get the name and number of a local contact in your county or call |
| | your local health department directly. They can then see if you qualify for the |
| | prog <mark>ram</mark> . |



| Counseling Guidelines | Suggested Counselor Responses |
|--|--|
| CON: THERE IS SO MUCH DIFFERENT | Suggested Counselor Responses |
| INFORMATION ABOUT HOW OFTEN WOMEN | |
| SHOULD HAVE MAMMOGRAMS THAT YOU ARE | |
| CONFUSED. (Women aged 50-59) | |
| grade of the second sec | |
| Use barrier response #7: Confusion Regarding Guidelines | |
| Counseling Guidelines | Suggested Counselor Responses |
| "I used to hear that women 50 and older should have a mammogram every year. Now I hear some say it's every 2 years." | |
| • If a BC/BS member: | • Experts and the doctors at Blue Cross and Blue Shield agree that routine screening mammograms can save the lives of many women who are 50 and over. They advise yearly mammograms for women aged 50 and older. |
| • If not a BC/BS member: | • Experts agree that routine screening mammograms can save the lives of many women aged 50 and over. Most doctors in the U.S. advise women aged 50 and |
| Find out what she understands the guidelines to currently be/the controversy to be. | older to get mammograms every year. |
| For women age 50-59 with questions about screening debate/guidelines for women in their 40s: "I hear that mammograms aren't needed for women in | Please keep in mind that all medical organizations agree that women over age 50 need regular mammograms. Most advise yearly mammograms. There is no disagreement about the nature of mammograms for women in their 50's. |
| their 40's/Women in their 40s should be screened less often." Find out what she understands the guidelines to currently be/the controversy to be. | In the past, there was some disagreement in the medical community about how often women in their 40s should get mammograms. That's because studies had not shown beyond a shadow of a doubt that mammograms save the lives of women aged 40-49. The two largest cancer organizations, the National Cancer Institute and American Cancer Society, now agree that women in their 40s should get mammograms every one to two years. |

| Counseling Guidelines | Suggested Counselor Responses |
|---|---|
| CON: THE PAIN CAUSED BY HAVING A MAMMOGRAM IS BAD ENOUGH TO MAKE YOU PUT OFF HAVING ONE. | |
| Use barrier response #37: Pain/Discomfort from Mammogram | |
| Find out why the woman is worried about pain/discomfort. (If mentions discomfort due to having large breasts, see Barrier 54) | |
| If she has never had a mammogram, what has she heard other women say about their mammograms? | ➤ Have you heard other women say their mammograms were painful? |
| If she has had a mammogram, is she worried because she had a bad experience? | If you have had a painful mammogram in the past, you might mention this to your technician so she can be more sensitive to you. |
| Explain why there is some discomfort with having a mammogram. | Some women do say that having a mammogram is uncomfortable - for just a few moments. That is because the breast must be squeezed (compressed) to an even thickness. This squeezing (compression) helps get a good picture of your breast and lowers the amount of radiation needed. Most women say the mammogram is not painful. In fact, most women we talk to say the mammogram didn't hurt like they thought it would. Thinking about it was worse than the mammogram. |
| Recommend scheduling at a time when breasts are likely to be less sensitive. | There are some things you might do to make the mammogram less uncomfortable. If you are still having periods, it is best to have the mammogram right after your period. Women taking hormones may also notice certain times of the month when their breasts are less tender and should have their mammogram during those times. |
| If she mentions having breast implants and is worried about pain/discomfort: | Special techniques must be used to image women with breast implants. It should not hurt. It is very important that the radiology center know ahead of time that you have implants. |
| In some cases, you might encourage the woman to go to a different mammography facility, if that is possible. This is a last ditch option! | |
| If a BC/BS member: Provide the woman with the appropriate customer service number, referring to your BC/BS resource list. | • Is there another mammography provider that participates in the Blue Cross and Blue Shield of NC network in your area where you could go for your mammogram? You might think about going to another center. It might be a good idea to talk to your doctor to find out what he/she thinks about that. Your doctor may be able to refer you to another mammography provider for the mammogram or you can call the Blue Cross and Blue Shield of NC customer service department and ask about other participating providers. |
| • If not a BC/BS member: | • Is there another mammography provider that you can go to that is covered by your insurance plan? You might think about going to another center. It might be a good idea to talk to your doctor to find out what he/she thinks about that. Your doctor may be able to refer you to another mammography provider for the mammogram. |

| Counseling Guidelines | Suggested Counselor Responses |
|---|---|
| CON: YOU WOULD BE WORRIED THAT A | |
| MAMMOGRAM WOULD SHOW THAT YOU HAD | |
| CANCER, WHEN IN FACT, YOU DID NOT. | |
| Use barrier response # 46: Worried about Abnormal Result | |
| Find out if there are any particular reasons the woman is worried about an abnormal result. | Are there any particular reasons you're worried about your mammogram showing something abnormal? |
| If she is concerned about having an abnormal result and needing additional tests: | Sometimes, mammograms will find abnormalities or problems in the breast. In this case, a woman would need to have more tests to find out whether or not the abnormality was cancer. Most often these abnormalities turn out to be non-cancerous. > Has this ever happened to you or anyone you know? |
| | The period of time while you're waiting to find out the results of these tests can be stressful usually. If your mammogram does show a problem, this doesn't always mean you have breast cancer. In fact 8 out of 10 abnormal mammograms do not turn out to be cancer, but something like non-cancerous tumors, cysts, or changes in the breast. These abnormalities are usually harmless and may not even require treatment. |



| Counseling Guidelines | Suggested Counselor Responses |
|---|---|
| CON: YOU WOULD BE WORRIED THAT A | Having a mammogram show that you do not have cancer, when in fact, you do (a |
| MAMMOGRAM WOULD SHOW THAT YOU DID | false negative result) is very upsetting. However, this doesn't happen very often, |
| NOT HAVE CANCER, WHEN IN FACT, YOU DID. | especially for women who are 50 and over. And right now, mammography is the best |
| | way we have to find breast cancer early. Unfortunately, no medical test is perfect. |
| Use the provided response: | That's why it is important not to ignore any lumps or breast changes even if no |
| | problems were found on your mammogram. And you should have your doctor do a |
| | breast exam on your breasts every year. |

| Counseling Guidelines | Suggested Counselor Responses |
|--------------------------------------|--|
| CON: MAMMOGRAMS OFTEN LEAD TO BREAST | Mammograms find a variety of breast problems, some of which are cancerous and |
| SURGERY THAT IS NOT NEEDED. | some that are not. Extra tests and sometimes breast surgery may be needed to make |
| | sure that these problems are not breast cancer. Having regular mammograms helps |
| Use the provided response: | the radiologist notice changes over time in your breasts. This may help prevent |
| | unnecessary surgery. But, sometimes surgery is the only way to make sure a breast |
| | problem isn't cancer. |

| Counseling Guidelines | Suggested Counselor Responses |
|--|--|
| CON: IF YOU'VE NEVER HAD BREAST PROBLEMS | I'm glad to hear that you are not having any symptoms or problems. The purpose of a |
| YOU DON'T NEED TO HAVE A MAMMOGRAM. | mammogram is to find breast cancer earlybefore a woman has symptoms. That's |
| | when there is the best chance for a cure. A mammogram can find breast cancer very |
| Use barrier response #33: No Symptoms or Problems with | earlyabout 1 and 1/2 to 2 years before it can be felt. The sooner you do something |
| Breasts | about breast cancer, the more likely the treatment can be simpler, easier, and less of a |
| | hassle than if you wait. |
| Give the message that the purpose of a mammogram is to | |
| find breast cancer before there are any symptoms. | |

| Counseling Guidelines | Suggested Counselor Responses |
|---------------------------------------|--|
| CON: YOU ARE TORN BETWEEN GETTING AND | Other women, like you, are torn between getting and not getting a mammogram. It is |
| NOT GETTING A MAMMOGRAM IN THE NEXT | hard to make decisions about your health, especially if there are reasons that you do |
| YEAR. (WOMEN AGE 50-59) | not want to get a mammogram. But remember, all cancer experts and medical |
| Use the provided statements. | organizations agree that women who are 50 and over should get regular mammograms. (<i>If BC/BS member, add:</i> In fact, the doctors at Blue Cross and Blue Shield of NC advise women your age to get mammograms every year.) |
| | Be sure to talk with your doctor about mammography. He or she knows your health history best and can help address any reasons why you are unsure about being screened. |
| | Explore whether there are barriers that are making the woman feel torn about getting or not getting a mammogram. If she has any barriers, address them. |



| Responses to Misperceptions in "What You May Not Know About Mammograms" Article | |
|---|--|
| Counseling Guidelines | Suggested Counselor Responses |
| MISPERCEPTION 8.1: For which age group do you | Mammograms are most effective in reducing the chances of dying from breast cancer |
| think mammography is more effective in reducing deaths | among women who are age 50 and older. However, women in their 40s also benefit |
| from breast cancer? | from regular mammograms. Regular mammograms reduce the chances of dying from |
| | breast cancer by 17% for women in their 40s and by 30% in women age 50 and |
| If woman asks why mammography works better for older | older. Although mammograms are more effective in reducing deaths among women |
| women, refer to the response re: "Why Mammography Has | age 50 and older than in women in their 40s, cancer experts believe that all women |
| Less Impact/Benefit for Women in their 40s" in the | who are 40 and older benefit from mammograms. |
| "Background Information" section. | |
| MISPERCEPTION 8.2: Who do you think is more likely | All women are at risk for getting breast cancer. But, women who are age 50 and older |
| to get breast cancer? (age group) | are more likely to get breast cancer than women who are under age 50. So, your age |
| | make a difference! Three quarters of all breast cancers occur in women age 50 and |
| | older. Although breast cancer is more common in women over age 50, about one out |
| | of four cases occur in women under age 50. So, all women age 40 and older should be |
| | screened regularly. |
| MISPERCEPTION 8.10: If a woman your age does not | Women who are age 50 and older should have regular mammograms, even if they |
| have any breast problems or symptoms, how often | are not having breast problems or symptoms. In fact, it's best to have mammograms |
| should she get a mammogram? | when you don't have symptoms. Mammograms can find breast cancer up to 2 years |
| | before your or your doctor can feel it and when it is as small as the head on a straight |
| | pin. Most women cannot feel a lump themselves until it has grown to the size of a |
| | pea. If you have breast cancer and wait until after you have breast problems or |
| | symptoms to get a mammogram, the cancer may be harder to treat and possibly cure. |
| | So, women who are age 50 and over should have a mammogram every year. |
| | |
| • If a BC/BS member, add: | Doctors with Blue Cross and Blue Shield advise women age 50 and over to get |
| | mammograms every year. |



